TAKA JEWELLERY HOLDINGS LIMITED



Shimmer, Sparkle, Shine

ANNUAL 2023

Contents

Corporate Profile 01 Letter to Shareholders 02 Financial Highlights 05 Financial Review 06 Board of Directors 08 Key Executives 10 Corporate Information 11 Sustainability Report

12

This annual report has been reviewed by the Company's Sponsor. It has not been examined or approved by the Singapore Exchange Securities Trading Limited (the "**Exchange**") and the Exchange assumes no responsibility for the contents of this document, including the correctness of any of the statements or opinion made or reports contained in this document.

The contact person for the Sponsor is Mr. Joseph Au, 16 Collyer Quay, #10-00 Collyer Quay Centre, Singapore 049318, sponsorship@ppcf.com.sg.

Corporate Profile

Taka Jewellery Holdings Limited ("**TAKA**" or the "**Company**" and together with its subsidiaries, the "**Group**"), is a well-established jeweller with over 25 years of track record specialising in the design, manufacture and sale of jewellery to both the local and international markets on a retail and wholesale basis.

In Singapore, the Group has a network of 17 retail outlets strategically located in various heartland districts, as well as central and suburban malls. Our brands include Taka Jewellery, an established household brand that sells quality jewellery at competitive prices, and Top Cash, our pawnbroking business which involves the trading and retailing of used gold and pre-owned jewellery. In 2019, the Group diversified into the moneylending business which includes extending term loan facilities and financing to corporations.

On the international front, the Group actively participates in jewellery exhibitions to sell its products to wholesale customers in Asia, Africa, America, Europe and Oceania.

Our Business

JEWELLERY

The Group is principally engaged in the design, manufacturing and sale of jewellery in Singapore under the Taka Jewellery brand as well as on a wholesale basis to global markets through active participation in international jewellery exhibitions.

Retail

Taka Jewellery is an established household brand that provides quality jewellery at competitive prices. With an extensive selection of classic and contemporary quality jewellery made from different raw materials, Taka Jewellery caters to the mass market, with customers ranging from homemakers to young working executives.

Exhibitions

The Group actively participates in jewellery exhibitions around the world, selling jewellery on a wholesale basis to customers from Asia, Africa, America, Europe and Oceania. We participate in exhibitions under our brands Taka Jewellery and Voi, which was launched in 2007 to market and sell a contemporary line of jewellery.

FINANCIAL SERVICES

Pawnbroking

The Group has also ventured into the pawnbroking business, includes engaging in the trading and retail of new and pre-owned gold jewellery under the Top Cash brand since 2013. Our pawnshops typically accept gold, as well as valuable articles (such as precious stones, gold coins and bars) as collateral for the loans we extend to our customers.

Moneylending

The Group further diversified into the moneylending business in 2019, extending corporate loans to businesses that require financing for their operations or working capital purposes. The corporate loans are in the form of secured term loan facilities, whereby the Group is able to earn fees and interest during the tenure of the loans.

Dear Shareholders

THE YEAR IN REVIEW

Spurred by the recovery of international travel and improving consumer sentiment, the Group reported a stellar set of results for the financial year ended 30 June 2023 ("**FY2023**") compared to the same period a year ago ("**FY2022**").

With higher revenue contribution across all three business segments, the Group reported revenue growth of 40% to S\$145.9 million in FY2023 from S\$104.3 million in FY2022, while net attributable profit surged 53% to S\$9.0 million from S\$5.9 million a year ago.

Correspondingly, gross profit for the year rose 54% to S\$42.3 million from S\$27.4 million in FY2022, with margin increasing 2.7 percentage points to 29.0% from 26.3% in FY2022. The improvement was largely due to increased activities in overseas exhibitions and a change in product sales mix.

As at 30 June 2023, the Group maintained a healthy balance sheet with net assets of S\$119.5 million and cash and bank balances of S\$11.0 million, compared to S\$110.5 million and S\$11.2 million respectively as at 30 June 2022. Net asset value per share rose to 21.36 Singapore cents from 19.76 Singapore cents as at 30 June 2022.

Wholesale and Exhibition Business

Following the return of normalcy as all social distancing restrictions worldwide came to an end, the jewellery exhibition sector saw a resounding and successful comeback of popular international jewellery trade fairs in Europe, East Asia, Southeast Asia, the Middle East and the United States.

After three years of absence, the twin five-day jewellery shows, the 39th Hong Kong International Jewellery Show and the 9th Hong Kong International Diamond, Gem & Pearl Show held in March 2023, concluded with over 2,500 exhibiting companies from 36 countries and regions and over 60,000 buyers from 130 countries and regions.¹ Similarly, one of the industry's largest and most renowned jewellery trade event in the world, JCK Las Vegas, held in June this year also reported an 8% increase in attendance to 18,000 compared to last year, and surpassing pre-pandemic 2019 levels.²

Our active participation in the return of all these jewellery trade shows in FY2023 saw revenue from our wholesale and exhibition business segment rising 46% to \$\$61.0

million compared to S\$41.7 million in FY2022. This September, we also participated in the highly anticipated return of one of the biggest jewellery and gemstone fairs, Jewellery & Gem World Hong Kong, which attracted more than 3,000 exhibitors worldwide.

We are delighted to be back on the international scale to engage and connect with our overseas retailers, wholesalers and consumers. These physical interactions have always been meaningful in helping us gain insights into customer preferences and latest trends, enabling us to continuously enhance and refine our product offerings.

Besides participating in international exhibitions, we continued to drive sales and marketing efforts across our e-commerce and social media platforms. As online shopping becomes increasingly popular, we will consistently enhance our digital presence to maintain the connections we have made with our online overseas markets.

Retail Business

In tandem with the recovery of the tourism industry and improving consumer sentiment, the local retail scene also began to pick up as Singapore lifted all remaining COVID-19 and border measures. Improving shopper traffic can be seen at our stores and together with our ongoing promotional and marketing activities, retail revenue rose 37% to \$\$81.5 million from \$\$59.7 million of the previous year.

While the retail sector looks poised to ride on the revival of the tourism industry, challenges persist as domestic and global economic recovery remains slower than anticipated. As a result, consumers are more cautious about spending, particularly on luxury items, given inflationary pressures and tightening financial conditions.

Nevertheless, the Group remains steadfast in curating interesting marketing and promotional initiatives and events to retain and attract new customers. Staying true to our brand ethos of making jewellery affordable for everyone, we continuously enhance and improve the collection and design of our jewellery to cater to different target market segments and evolving consumer trends.

As Singapore consumers increasingly combine online and offline shopping, omnichannel retail is the way forward. Having already stepped up our digital presence through online sales platforms like Shopee and Lazada,

¹ March 2023, Exhibition World - Full house at Hong Kong CEC for first time since the pandemic

² 16 June 2023, National Jeweler - JCK Attendance Up 8% in 2023

Letter to Shareholders

we further expanded our digital presence with the launch of our own online sales feature on the Taka Jewellery brand website. This new platform is user friendly and features a wide variety of our jewellery collections. For ease of payment, we also partnered Atome to provide flexible payment options to our customers.

To ramp up online shopper traffic, our partners' online platforms regularly conduct live streaming to offer amazing flash deals to customers. We have also expanded our Treasures Reward Programme with exclusive specials and events to reward our loyal customers.

Financial Services

Our financial services business segment comprising pawnbroking and moneylending to corporate business, was able to capitalise on the rising interest rate climate during the year. The higher income interest earned for this segment saw revenue rising 17% to S\$3.4 million in FY2023 from S\$2.9 million in FY2022.

Given the volatile interest rates environment, we constantly review our loan interest rates to provide competitive and comprehensive lending facilities to corporations that require financing for their operations or for working capital purposes.

OUTLOOK

The global economy continues to face multiple headwinds, including central banks tightening measures to combat inflation, ongoing geopolitical and trade conflicts. These factors continue to weigh on economic activity, adding to the risk of renewed supply disruptions, dampening consumer and business confidence, as well as global trade.

Consequently, the International Monetary Fund revised the global growth downwards to 3.0% from 3.5% for both 2023 and 2024, in its World Economic Outlook July 2023 update report.³ In Singapore, the Ministry of Trade and Industry has also narrowed the gross domestic product growth forecast range to 0.5% to 1.5%, from 0.5% to 2.5%. Nonetheless, positive factors remain with the rebound in tourism and improving operating conditions.⁴

In view of the foregoing, we believe that the Group is fundamentally prepared for any significant slowdown in business conditions and uncertainties. At the same time, we will continue to stay prudent with our financial management, build business resilience by strengthening our competitive edge and capabilities, enhance operational efficiencies and integrate digital transformation across all our business segments.

APPRECIATION

Having weathered unprecedented challenges in the past years, we have learnt to stay agile and to quickly adapt to the evolving operating environment. The unwavering support of all our stakeholders and the strategic guidance provided by our Board of Directors and management team have been invaluable. Our heartfelt thanks go to our fellow Board members, the management team and all our employees, business partners, customers and shareholders. We will continue to strive to ensure stable and continuous growth for the Group.

At this juncture, I would like to express our deepest gratitude to Mr Goh Yeow Tin and Mr Chua Kern who will be retiring from the Board at the upcoming Annual General Meeting ("AGM") and Mr Lu King Seng who will retire at the end of the year. All the directors were appointed to the Board since listing and their guidance and expertise are greatly appreciated. We wish them all the best in their future endeavours.

At the same time, I would like to welcome Non-Executive Chairman and Independent Director – Dr Tan Kia King, and Independent Directors - Ms Young Sau Kwan Joanna and Mr Kuan Cheng Tuck, who are tabled for appointment to the Board at the upcoming AGM. We look forward to working together towards achieving greater growth for the Group.

Goh Yeow Tin

Non-Executive Chairman and Independent Director

Teo Boon Leng

Managing Director

³ July 2023, International Monetary Fund – World Economic Outlook Update

⁴ 11 August 2023, Channel NewsAsia – Singapore narrows 2023 growth forecast range to 0.5-1.5%, as external demand outlook remains weak

Vision

To be a premier jeweller offering a diverse, yet discerning selection of exquisitelycrafted jewellery pieces available to all. We endeavour to further expand our geographical reach and brand equity across local and international markets alike; empowering individuals and their communities with value-rich products at fair, competitive prices.



Values

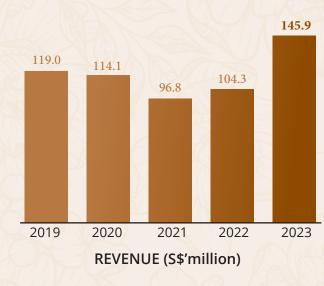
From precious metals and stones to jewels, all of our products are designed, manufactured and quality-accessed according to rigorous industry standards to ensure utmost customer satisfaction. Beyond advocating affordable luxury across Singapore and internationally, we aim to:

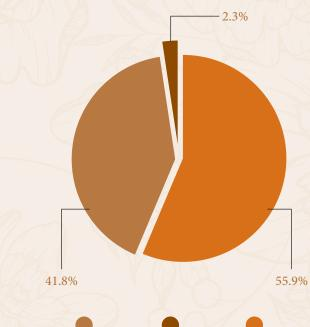


- Leave no consumer out: No matter the budget or preference, our ultimate goal is to ensure there is 'something for everyone' with our ever-growing portfolio of products and service offerings, allowing our customers to receive the best value for their dollar.
- Create a lasting legacy: Our active participation in jewellery exhibitions across the world has garnered widespread recognition of our Taka Jewellery and Voi brands, along with their respective signature jewellery collections. We seek to take this success to the next level with an emphasis on product quality and brand excellence, coupled with service from the heart.
- Provide an inexhaustible wealth of options: Providing a vibrant mix of classic, contemporary and fashionforward styles are key to staying relevant in today's competitive and ever evolving retail landscape. A broad variety of high-quality jewellery has always been, and will continue to be, the main focus of our product offerings across all of our brands and businesses.

4

Financial Highlights





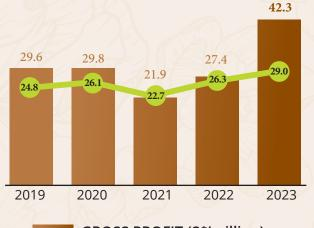
Financial Services

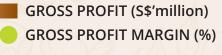
REVENUE CONTRIBUTION BY

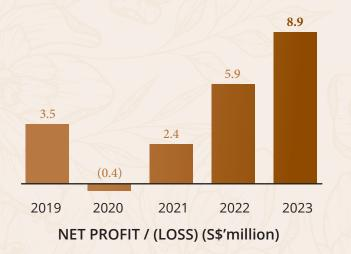
BUSINESS SEGMENT (%)

Retail Business

Wholesale and Exhibition Business







FINANCIAL PERFORMANCE

Income Statement	Gr	Group	
	FY2023 S\$'000	FY2022 S\$'000	
Revenue	145,889	104,270	
Cost of sales	(103,589)	(76,852)	
Gross Profit	42,300	27,418	
Other operating income	541	1,858	
Distribution costs	(22,055)	(15,640)	
Administrative expenses	(7,130)	(5,678)	
Other operating expenses	(447)	(161)	
Impairment loss on trade receivables	(1,927)	(104)	
Share of profit of associate	1,579	62	
Finance costs	(2,034)	(718)	
Profit before tax	10,827	7,037	
Income tax expense	(1,926)	(1,160)	
Profit after tax	8,901	5,877	

Revenue

The Group recorded a 40% jump in revenue to S\$145.9 million in FY2023 compared to S\$104.3 million in FY2022. This was largely attributable to higher contribution across all its business segments, particularly from international trade fair sales due to the opening of borders and easing of travel restrictions around the world, which led to revenue for wholesale and exhibition business increasing 46% to S\$61.0 million from S\$41.7 million in FY2022.

Accounting for 56% of the Group's revenue, retail business registered a 37% year-on-year ("**yoy**") growth to S\$81.5 million in FY2023 from S\$59.7 million in FY2022, while revenue for financial services business rose 17% to S\$3.4 million on higher interest income earned from the pawnbroking and moneylending business segments.

Gross Profit and Gross Profit Margin

Growing in tandem, gross profit for the year rose 54% to S\$42.3 million with gross profit margin improving 2.7 percentage points to 29.0% in FY2023 from 26.3% in FY2022. This was largely due to increased activities from overseas exhibitions and change of product sales mix.

Expenses

Similarly, distribution costs and administrative expenses for the year rose 41% and 26% to S\$22.1 million and S\$7.1 million respectively on increased exhibition-related expenses and higher manpower and staff-related expenses from the Group's expanded business activities.

Net Profit

The Group's net profit for FY2023 grew 51% to S\$8.9 million from S\$5.9 million in FY2022.

BALANCE SHEET

The Group's net assets rose to \$\$119.5 million as at 30 June 2023 compared to \$\$110.5 million as at 30 June 2022.

As at 30 June 2023, non-current assets increased 11% to S\$26.2 million from S\$23.6 million a year ago, mainly due to the recognition of post-acquisition reserves from the profits of S\$1.6 million recorded by the associate company; and retail outlet lease renewal of S\$0.6 million that accounted for the majority of right-of-use assets and purchase of new property, plant and equipment of S\$0.7 million. This was partially offset by the S\$0.1 million amortisation of trademark and S\$0.3 million reduction of deferred tax assets.

Current assets increased 14% to S\$167.9 million as at 30 June 2023 from S\$147.2 million as at 30 June 2022. This was largely attributable to an increase in inventories of S\$21.8 million arising from higher level of raw materials and finished goods on-hand in preparation for the upcoming exhibitions; reduction in trade and other receivables of S\$0.9 million from the collection of the exhibition receivables; and reduction of cash and cash equivalents of S\$0.2 million.

Current liabilities rose 23% to S\$57.1 million as at 30 June 2023 compared to S\$46.5 million a year ago due to an increase in short term bank borrowings of S\$3.2 million; new bullion loan of S\$3.7 million; an increase in trade and other payables of S\$2.4 million; an increase in lease liabilities of S\$0.5 million; and an increase in income tax payable of S\$0.8 million.

The increase in bank borrowings of S\$3.5 million and lease liabilities of S\$0.3 million saw non-current liabilities increasing to S\$17.6 million as at 30 June 2023, compared to S\$13.8 million as at 30 June 2022.

The Group registered a positive working capital of S\$110.8 million as at 30 June 2023 compared to S\$100.7 million as at 30 June 2022.

CASH FLOW

	Group		
Statement of Cash Flows	FY2023 S\$'000	FY2022 S\$′000	
Net cash (used in)/ generated from operating activities	(4,842)	2,308	
Net cash used in investing activities	(1,518)	(367)	
Net cash generated from/ (used in) financing activities	6,073	(6,024)	
Cash and cash equivalents at end of financial year	8,389	8,707	

The Group recorded a net cash used in operating activities of S\$4.8 million in FY2023 compared to a net cash of S\$2.3 million in FY2022. This was a net result of operating cash flow before working capital changes of S\$18.7 million and adjusted for working capital outflow of S\$20.7 million. The net working capital outflow for the year was mainly due to a) an increase in trade and other receivables and prepayment of S\$1.3 million; b) an increase in inventories of S\$22.0 million; and c) an increase in trade and other payables of S\$2.6 million.

The net cash used in investing activities amounted to S\$1.5 million in FY2023 due to the purchase of property, plant and equipment of S\$2.7 million; net cash inflow on acquisition of subsidairy of S\$0.7 million; net cash inflow on disposal of subsidairy of S\$0.2 million; and offset by proceeds from disposal of property, plant and equipment of S\$0.3 million.

In FY2023, the Group generated net cash from financing activities of S\$6.1 million compared to net cash used in financing activities of S\$6.0 million in FY2022, largely on borrowings of S\$22.6 million offset by repayment of borrowings and payables of S\$12.4 million. The increase in net cash from financing activities is consistent with the increase in working capital requirements where higher purchase of raw materials and FG were planned for in tandem with the increase in sales for the retail and exhibition business segments.

The Group registered a marginal 4% dip in cash and cash equivalents to S\$8.4 million as at 30 June 2023 compared to S\$8.7 million as at 30 June 2022.

Goh Yeow Tin

Non-Executive Chairman and Independent Director Re-appointed on 23 October 2020 Mr Goh Yeow Tin, Non-Executive Chairman and Independent Director of TAKA, was appointed to the Board on 21 August 2015.

Mr Goh began his career with the Economic Development Board ("**EDB**") where he headed the Local Industries Unit and was subsequently appointed as a director of EDB's Automation Applications Centre from 1984 to 1986. In 1988, Mr Goh joined Tonhow Industries Limited (now known as Asiamedic Limited), the first plastic injection moulding company to be listed on SESDAQ (now known as Catalist), and served as the deputy managing director until 1990. In 1986, Mr Goh founded, and served as general manager of International Franchise Pte Ltd, a pioneer in the franchising business in Singapore, until 1988. Between 1990 and 2000, Mr Goh served as the vice-president of Times Publishing Ltd, and was responsible for retail and distribution businesses in Singapore, Hong Kong and various parts of Southeast Asia.

Mr Goh is a member of the Singapore Institute of Directors and is an Independent Director of AsiaPhos Limited and KTMG Limited. Mr Goh was formerly an Independent Director of Sheng Siong Group Ltd and Vicom Limited.

In recognition of his many years of social and community services, Mr Goh was awarded the Public Service Star (Bar) in 2015 and appointed a Justice of the Peace in September 2015 by the President of the Republic of Singapore.

Mr Goh holds a Bachelor's degree in Mechanical Engineering (Honours) from the University of Singapore (now known as the National University of Singapore) and a Masters' degree in Industrial Engineering and Management from the Asian Institute of Technology.

Teo Boon Leng

Managing Director Re-appointed on 26 October 2022 Mr Teo Boon Leng, Managing Director and co-founder of TAKA since 1997, was appointed to the Board on 22 June 2015. Together with the Group's Executive Director, Mr Ang Kah Leong, they set the overall strategic and expansion plans of the Group.

Mr Teo oversees the business development, procurement and the overseas operations of the Group and is instrumental in maintaining working relationships with suppliers and customers. He also spearheaded the Group's growth, leading the expansion of its retail, wholesale and pawnbroking businesses and operations.

Mr Teo has more than 35 years of experience in the jewellery industry and began his career as an apprentice, learning the skills of jewellery craftsmanship at a jewellery design and manufacturing company, and subsequently established a company to manufacture jewellery. Prior to establishing the Group, he served as director at a jewellery company which was in the business of retail of jewellery and also provided customisation and alteration services for jewellery.

Ang Kah Leong

Executive Director *Re-appointed on 29 October 2021* Mr Ang Kah Leong, Executive Director and co-founder of TAKA since 1997, was appointed to the Board on 22 June 2015. Together with the Group's Managing Director, Mr Teo Boon Leng, they set the overall strategic and expansion plans of the Group.

Mr Ang oversees the day-to-day operations, business development and management of the Group's business in Singapore. He is also instrumental to the Group's growth, leading the expansion of its retail, wholesale and pawnbroking businesses and operations.

Mr Ang has over 30 years of experience in the jewellery industry, having started out as a freelance craftsman. Prior to establishing the Group in 1997, Mr Ang established a sole proprietorship which dealt in the wholesale business of jewellery.

Lu King Seng

Independent Director Re-appointed on 26 October 2022 Mr Lu King Seng, Independent Director of TAKA, was appointed to the Board on 21 August 2015. He has more than 25 years of commercial and audit experience in London, Singapore and Malaysia with Deloitte & Touche, Arthur Andersen, PriceWaterhouse and KPMG where he led audit engagements in various companies, assisting companies with, inter alia, initial public offerings and due diligence reviews in connection with proposed mergers and acquisitions.

He is currently the Director of Orion Advisory Pte Ltd and Orion Business Advisory Pte Ltd. He is also an independent director of another company listed on the SGX- ST and the Stock Exchange of Hong Kong Limited.

Mr Lu is a Fellow of the Association of Certified Chartered Accountants, as well as a non-practicing member of the Institute of Singapore Chartered Accountants. He is also a member of the Singapore Institute of Directors.

Chua Kern Independent Director Re-appointed on 29 October 2021 Mr Chua Kern, Independent Director of TAKA, was appointed to the Board on 21 August 2015. He has more than 20 years of experience in the legal industry, specialising in the areas of corporate finance, securities and capital markets and mergers and acquisitions. He is currently a director of Chancery Law Corporation, having co-founded the firm in 2005.

Mr Chua advises companies listed on the Mainboard and Catalist of the SGX-ST in respect of their corporate finance activities and other major corporate actions. Mr Chua had worked at Messrs Colin Ng & Partners LLP, Messrs KhattarWong LLP and Messrs Peter Chua & Partners.

Mr Chua was admitted to the Supreme Court of Singapore as an Advocate and Solicitor in 1997. He obtained a Bachelor of Law (Honours) degree from the University of Bristol, United Kingdom, in 1995 and a Diploma in Singapore Law from the National University of Singapore in 1996. He is a member of the Law Society of Singapore and the Singapore Academy of Law.

9

Irene Ng General Manager (Exhibitions)

Ms Irene Ng joined the Group in 2001 and is currently the Group's General Manager (Exhibitions). Ms Ng is in charge of the Group's participation in exhibitions, and was instrumental in building up the Group's exhibition business. She establishes and maintains relationships with international customers, assists in the procurement process, and spearheads the exhibition and e-commerce team for the Group's exhibitions business.

Ms Ng helped to build up the exhibitions business from its humble beginnings in 2003 to a well-regarded and sought-after exhibitor at many international jewellery exhibitions.

Julia Tan General Manager (Local)

Ms Julia Tan joined the Group in 2001 and is currently its General Manager (Local). Ms Tan assists the Managing Director and Executive Director in the Group's day-to-day operations, and oversees the human resource, information technology, logistics, and sales and marketing functions of the Group in relation to its retail business. She is also responsible for devising marketing proposals and protocols, and organising sales events, promotions and campaigns for the retail business. She has been instrumental in building up the Group's jewellery business and in establishing the Group's pawnshop business.

Ms Tan graduated with a Bachelor of Commerce (major in Business Administration, Marketing and Human Resource) from the University of Tasmania, Australia.

Macvis Teo General Manager (Financial Services) Ms Macvis Teo joined the Group in 2011 and is currently its General Manager (Financial Services). She oversees and manages the overall business and operational matters in relation to the Group's Financial Services business segment - pawnbroking and moneylending business. She is also responsible for procurement of raw materials, operations, as well as revenue generating activities across the Group.

Ms Teo has more than 20 years of experience in the jewellery industry. She graduated with a Bachelor of Science in Business Administration from the State University of New York, the United States of America. She also holds a Graduate Gemologist Diploma from the Gemological Institute of America (GIA).

Tan Yee Ming Group Financial Controller

Ms Tan Yee Ming joined the Group in 2018 and is currently its Group Financial Controller. She oversees the financial and accounting management and reporting functions of the Group. Ms Tan has over 10 years of experience in audit, financial and accounting management, having served four years as an auditor with Deloitte & Touche, five years with a SGX-listed manufacturing group and subsequently with a Norwegian group of shipping companies.

Ms Tan graduated with a Bachelor of Accountancy from Nanyang Technological University. She is also a non-practising member of the Institute of Singapore Chartered Accountants since 2003.

Corporate Information

REGISTERED OFFICE

3 Kaki Bukit Place Eunos Techpark Singapore 416181 Tel: (65) 6746 8777 Fax: (65) 6746 8323 Email: investor.relations@takajewellery.com.sg

COMPANY REGISTRATION NUMBER

201526542C

BOARD OF DIRECTORS

Goh Yeow Tin Non-Executive Chairman and Independent Director

Teo Boon Leng Managing Director

Ang Kah Leong Executive Director

Lu King Seng Independent Director

Chua Kern Independent Director

NOMINATING COMMITTEE

Chua Kern (Chairman) Goh Yeow Tin Lu King Seng

REMUNERATION COMMITTEE

Goh Yeow Tin (Chairman) Lu King Seng Chua Kern

AUDIT COMMITTEE

Lu King Seng (Chairman) Goh Yeow Tin Chua Kern

COMPANY SECRETARY

Wong Yoen Har, ACIS

SPONSOR

PrimePartners Corporate Finance Pte. Ltd. 16 Collyer Quay #10-00 Collyer Quay Centre Singapore 049318

SHARE REGISTRAR AND SHARE TRANSFER OFFICE

Boardroom Corporate & Advisory Services Pte. Ltd. 1 Harbourfront Avenue #14-07 Keppel Bay Tower Singapore 098632

AUDITOR

Ernst & Young LLP Level 18 North Tower One Raffles Quay Singapore 048583

Partner-in-charge: Ng Boon Heng (Date of appointment: Since financial year ended 30 June 2020)

PRINCIPAL BANKERS

DBS Bank Limited 12 Marina Boulevard, Level 3 Marina Bay Financial Centre Tower 3 Singapore 018982

The HongKong and Shanghai Banking Corporation Limited 10 Marina Boulevard #48-01

Marina Bay Financial Centre Tower 2 Singapore 018983

Maybank Singapore Limited 2 Battery Road #16-01 Maybank Tower Singapore 049907

WEBSITE

www.takajewelleryholdings.com



2023 Sustainability Report

TAKA JEWELLERY HOLDINGS LIMITED

Sustainability Report

Board Statement 14 **About This Report** 15 About Taka Jewellery Holdings Limited 16 Supply Chain Management 17 Membership of Association 18 **Store Locations** 19 Sustainability Governance 20 Stakeholder Engagement 21 Materiality Assessment 22 **Economic Performance** 23 **Corporate Governance and Anti-Corruption** 24 Energy 25 Employment 26 **Local Communities** 28 **Customer Privacy** 29 **GRI Context Index** 30

This Sustainability Report has been reviewed by the Company's sponsor, PrimePartners Corporate Finance Pte. Ltd. (the **"Sponsor**"). It has not been examined or approved by the Singapore Exchange Securities Trading Limited (the **"Exchange**") and the Exchange assumes no responsibility for the contents of this document, including the correctness of any of the statements or opinions made or reports contained in this document. The contact person for the Sponsor is Mr Joseph Au, 16 Collyer Quay, #10-00 Collyer Quay Centre, Singapore 049318, sponsorship@ppcf.com.sg.

Board Statement

O n behalf of the Board of Directors (the "**Board**"), we are honoured to present the Sustainability Report for Taka Jewellery Holdings Limited (together with its subsidiaries, "**TAKA**" or the "**Group**") for the financial year from 1 July 2022 to 30 June 2023 ("**FY2023**").

Building on the momentum of the previous year, the Group has continued to make significant strides in our Environmental, Social, and Governance ("**ESG**") initiatives. Our commitment to transparency, ethical practices, and good corporate governance remains unwavering, and this Report highlights the further progress we have made against our ESG goals and objectives.

The Board, in collaboration with the senior management, has been instrumental in embedding sustainability into TAKA's business strategy. We have diligently identified, managed, and monitored ESG factors that are crucial to the Group and our stakeholders. Our focus on the four core areas of our business – Exhibitions, Retail, Pawnbroking, and Moneylending – has been strengthened, and we remain dedicated to delivering sustainable value for all stakeholders.

With the continued growth in international jewellery exhibitions and the successful launch of our lab-grown diamonds product line, we have seen promising developments in our financial performance. Our commitment to ethically sourced and sustainable diamonds has resonated with our customers, particularly among millennials and Gen-Z consumers, and has contributed to our competitive edge.

The Group's dedication to incorporating sustainable practices into every aspect of our business operations have not only met the needs of our customers, employees, and the communities we operate within but has also positively impacted our environment and future generations. Our efforts in FY2023 have been guided by the belief that sustainability is not just a responsibility but a core value that drives our success.

We would like to extend our heartfelt appreciation to all our stakeholders for their continued support and trust in the Group. Your belief in our mission and values has been vital to our achievements, and we look forward to advancing our sustainability journey together in the years to come.

Sincerely,

Goh Yeow Tin Non-Executive Chairman and Independent Director

Teo Boon Leng Managing Director

About this Report

Reporting Period and Scope

This is TAKA's sixth annual Sustainability Report, covering the ESG initiatives and performance metrics associated with our business activities in Singapore, from 1 July 2022 to 30 June 2023 ("**FY2023**").

Reporting Framework

This Report is aligned with Rules 711A and 711B of the Singapore Exchange Securities Trading Limited ("**SGX-ST**") Listing Manual Section B: Rules of Catalist ("**Catalist Rules**") and has been prepared with reference to the Global Reporting Initiative ("**GRI**") Standards 2021. The GRI Standards were chosen as a globally recognised reporting framework that facilitates the disclosure of balanced, comparable, and meaningful information on the Group's sustainability performance.

Given that the Group does not fall within the Task Force on Climate-related Financial Disclosures ("**TCFD**") identified industries that were prioritised for mandatory disclosure, climate-related disclosures are currently not included in this report but the Group plans on progressively including them in subsequent years of sustainability reporting.

Data Assurance

Our data is reported in good faith and to the best of our knowledge, and the accuracy and reliability of the information presented in this Report has been ensured by internal monitoring and verification.

TAKA has not sought external assurance for this Report, and we may consider doing so in future sustainability reports.

Feedback

Feedback from our stakeholders is vital for us to continually improve upon our sustainability practices and reporting. We welcome your views, questions and comments at taka.feedback@takajewellery.com.sg.

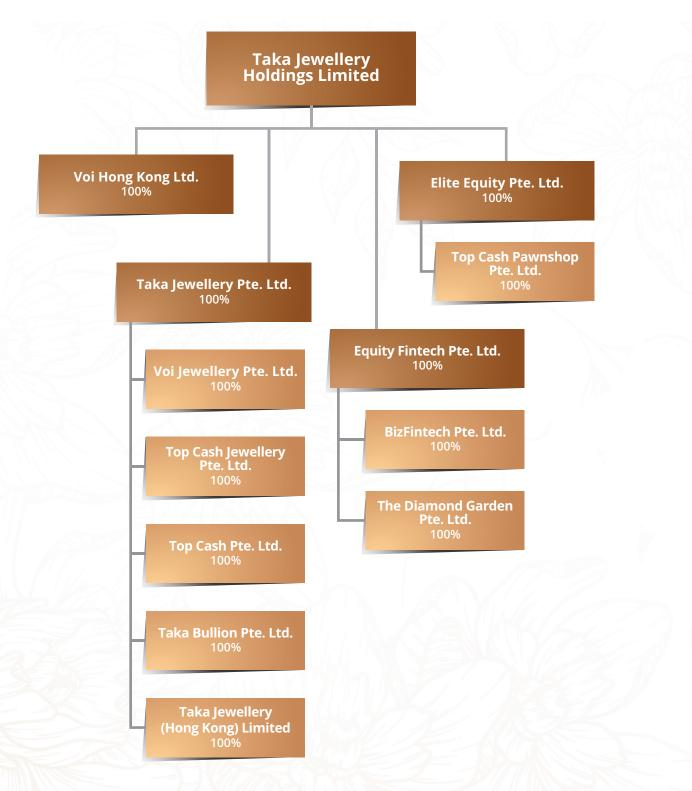
In line with our commitment to environmental sustainability, the Group will not be printing any hard copies of this report. The electronic edition of the report has been made available on SGXNet and TAKA's website.

About Taka Jewellery Holdings Limited

Taka Jewellery Holdings Limited was incorporated on 22 June 2015 and domiciled in Singapore, with its principal place of business and registered office at 3 Kaki Bukit Place, Eunos Techpark, Singapore 416181.

The Company was admitted to the SGX Catalist board on 17 September 2015. With effect from 2 November 2021, the name of the Company was changed from TLV Holdings Limited to Taka Jewellery Holdings Limited.

Our Group Structure, as of 30 June 2023, is as follows:



Supply Chain Management

At TAKA, we are proactive in managing our ESG risks, and this approach is integrated throughout our group of companies. Our Group has well-established policies and procedures to guide various procurement stages, from vendor selection and comparison to periodic evaluation.

When procuring diamonds and gold from approved suppliers, our pricing policy is based on three key factors: competitive profit margins, bulk purchasing power, and disintermediation. To ensure ethical and legal compliance, our procurement team evaluates all our suppliers against strict criteria. We continuously monitor and evaluate suppliers based on their expertise, past performance, and the quality of products or services they offer. Additionally, we have implemented a quality assurance system, which involves random checks to verify that diamonds and gold are properly certified by reputable institutions like the Gemological Institute of America ("GIA").

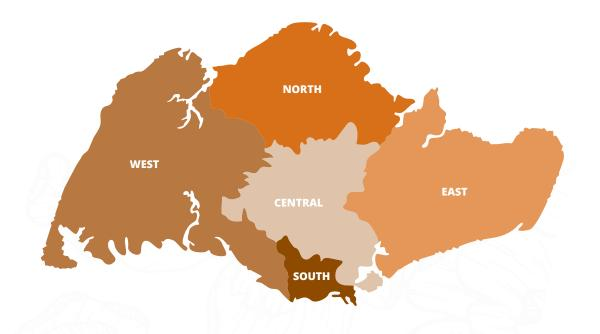
The Group places great emphasis on fostering strong, resilient, and collaborative relationships with our suppliers, enabling us to swiftly address new challenges as they arise. We continue to replenish our inventory of raw materials from suppliers in Singapore, China, and Hong Kong based on market demand and our sales forecasts. Ensuring the sustainability of our value chains is crucial to instilling consumer confidence in our products.

In FY2023, we have received no significant complaints about our products or services, and our goal moving forward is to keep complaints to a minimum.



SINGAPORE BUSINESS FEDERATION Apex Business Chamber	The Group has been a member of Singapore Business Federation ("SBF ") since 1997. SBF is the apex business chamber championing the interests of the Singapore Business community in the areas of trade, investment and industrial relations. It represents the interests of 25,800 companies, as well as key local and foreign business chambers.
新加坡金钻珠宝商会 SINGAPORE JEWELLERS ASSOCIATION	Taka Jewellery Pte Ltd has been a member of the Singapore Jewellery Association (" SJA ") since 2003. SJA is the only non-profit organisation representing jewellery operations in Singapore. Currently, there are about 360 corporate members which include many reputable and established jewellers in Singapore.
HKJMA Hong Kong Jewelry Manufacturers' Association	Taka Jewellery (Hong Kong) Limited is a member of the Hong Kong Jewellery Manufacturers' Association (" HKJMA ") since 2015. Established in 1988, HKJMA is an organisation representative of jewellery manufacturers and exporters. HKJMA is eager to understand the needs of its members, organising trading platforms for exhibitors and global buyers. Numerous seminars and courses are also held to provide professional trainings and latest industry information as well as technical support.
餐杯 地 攻中 辛 總 商 會 Singapore Chinese Chamber of Commerce & Industry Since 1906	Taka Jewellery Pte. Ltd. is a member of the Singapore Chinese Chamber of Commerce & Industry (" SCCCI "), which promotes business growth through linking enterprises with the investment community in Southeast Asia through educational conferences, workshops, research, networking with groups worldwide, contributing to improving the environment and corporate governance system for investing, and facilitating the matching of early-stage companies with investors.
22 Dataman	The Group's wholly owned subsidiary, Top Cash Pte Ltd has joined the Singapore Pawnbrokers' Association (" SPA ") since 2014.
Singapore Pawnbrokers' Association	SPA was registered in 1920 and is one of the oldest active associations in Singapore. With a staggering 91.1 percent of pawnshops in Singapore as members, the association currently has more than 200 members comprising of traditional, modern and public-listed companies.
MINISTRY OF LAW	The various subsidiaries of the Group are regulated dealers dealing with precious stones, precious metals and/or precious products (" PSPM "). Our subsidiaries including Taka Jewellery Pte. Ltd., Top Cash Jewellery Pte. Ltd., Taka Bullion Pte. Ltd., Voi Jewellery Pte Ltd and The Diamond Garden Pte Ltd., are registered dealers under the Ministry of Law as such. In compliance with the Pawnbroker Act 2015, both Top Cash Pawnshop Pte Ltd and Top Cash Pte Ltd have also obtained the pawnbroking licence from the Ministry of Law.

Store Locations



CENTRAL

NORTH

EAST

No N

Lucky Plaza, Orchard 304 Orchard Road #01-17, Lucky Plaza Singapore 238863 Tel: +65 6733 4425

ION Orchard 2 Orchard Turn #B2-60/61 Singapore 238801 Tel: +65 6509 6780

Peranakan Place, Orchard 186 Orchard Road Peranakan Place Singapore 238846 Tel: +65 6732 9556 Heartland Mall 205 Hougang Street 21 #01-133/135 Heartland Mall Singapore 530205 Tel: +65 6285 7050

Toa Payoh HDB Hub Blk 520 #01-62 Toa Payoh Central Singapore 310520 Tel: +65 6250 1955

Ang Mo Kio

Blk 702 #01-2519 Ang Mo Kio Ave 8 Singapore 560702 Tel: +65 6459 5615

Junction 8 9 Bishan Place #01-42A Singapore 579837 Tel: +65 6261 5880 Century Square 2 Tampines Central 5 #01-29 Century Square Singapore 529509 Tel: +65 6781 5119

Taka Jewellery

Parkway Parade 80 Marine Parade Road #B1-05 & 06 Singapore 449269 Tel: +65 6440 1183

Bedok Mall

311 New Upper Changi Road #01-38 Bedok Mall Singapore 467360 Tel: +65 6245 0443

Top Cash

People's Park Complex 1 Park Road #01-60 People's Park Complex Singapore 059108 Tel: +65 6538 3577

SOUTH

Tiong Bahru Plaza 302 Tiong Bahru #01-136 Tiong Bahru Plaza Singapore 168732 Tel: +65 6252 8592 Jurong Point 63 Jurong West Central #01-50/51/52 Jurong Point Shopping Centre Singapore 648331 Tel: +65 6515 8545

WEST

*Bugis Outlet was closed in July 2023

Central

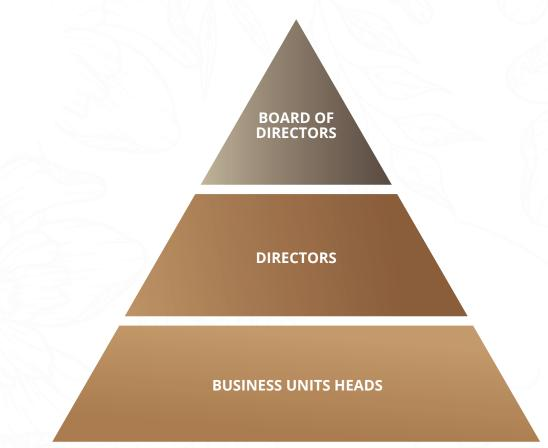
103 Yishun Ring Rd, #01-115 Singapore 760103 Tel: +65 6758 1752 83 Serangoon Road Singapore 217988 Tel: +65 6341 5871

99 Serangoon Road Singapore 218004 Tel: +65 6291 3952 **East** 810 Geylang Road, #01-57 , City Plaza, Singapore 409286 Tel+65 6741 0557

Sustainability Governance

Across our organisation, we are dedicated to upholding the highest standards of ethical business practices and corporate governance. In pursuit of this commitment, we have implemented robust, transparent systems and procedures to ensure accountability to all our stakeholders.

To effectively address sustainability-related risks faced by the Group, strong leadership plays a pivotal role in setting the right tone from the highest level. Our sustainability governance structure comprises the Board of Directors, senior management, and business unit heads, collaborating closely to integrate ESG considerations into TAKA's business strategy and day-to-day operations. Embracing the precautionary principle in our risk management approach allows us to proactively minimise any business activities that could have adverse effects on the environment or society at large.



The Board, led by a Non-Executive Chairman and Independent Director, exercises supervision over TAKA's sustainability reporting processes. They convene regular meetings to establish the Group's strategic direction, address sustainability-related risks, and assess TAKA's ESG performance. The senior management team bears the responsibility of evaluating the efficiency of our existing sustainability practices and regularly updating the Board on TAKA's ESG performance and initiatives. Simultaneously, the business unit heads are entrusted with implementing our sustainability objectives by executing relevant initiatives and monitoring TAKA's ESG performance throughout the year. The Company (including all members of the Board) has participated in sustainability training, in compliance with the enhanced SGX sustainability reporting regulations.

We have adopted an all-encompassing approach when balancing the needs and concerns of our stakeholders. Recognising that establishing enduring, positive, and mutually beneficial relationships with them is crucial for sustainable growth, we actively seek input from our stakeholders on ESG-related matters through formal and informal engagements. This conscious effort allows us to gain deeper insights into their perspectives, concerns, and interests. The following table outlines our key stakeholder groups, their primary concerns, and the various platforms we engage them on:

Stakeholders	Engagement Method	Frequency	Key Concerns
	• Enquiry and feedback channels	• Ongoing	 Good quality products and services Timely aftersales service
Customers	(42)		
Vendors/Suppliers	 Supplier discussions Supplier evaluation 	• Ad-hoc • Annual	 Compliance with terms and conditions of procurement contracts Maintain high ethical standards
venuor s/ suppliers			
Employees	 Induction and orientation program Performance appraisal Staff training Whistle-blowing channels 	• Ad-hoc • Annual • Ongoing • Ongoing	 Staff rights and welfare Personal development Good working environment Whistle-blowing policy
Investors/ Shareholders	 Annual meetings Board meetings Circulars to shareholders SGXNet announcements 	• Annual • Regularly • Regularly • Ad-hoc	ProfitabilityTransparencyTimely reporting
Government and Regulators	 Discussions with government agencies and regulators Regulatory audits 	• Ongoing • Regularly	 Compliance with laws and regulations Timely reporting and resolution of issues

Given the feedback we have received from our stakeholders and our commitment to sustainability, we have implemented a four-step approach to identify the ESG topics that are material to our business and our stakeholders, as follows:



For FY2023, we have chosen to keep the same material topics that were disclosed in our previous sustainability report, as detailed below:

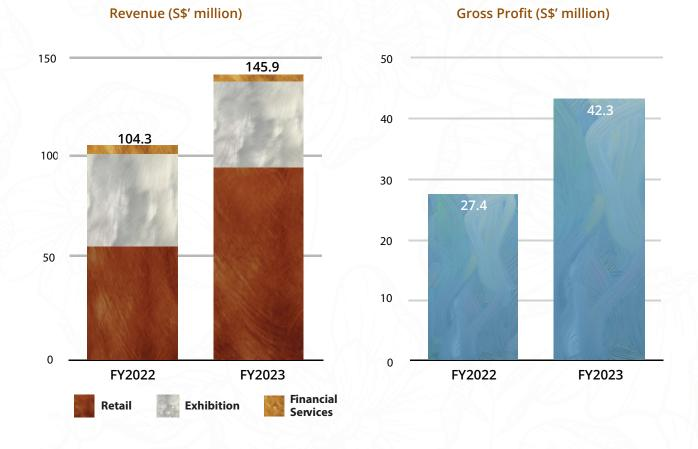
Material Topics	Description	Commitment & Targets
Economic Performance	Our business performance over the past financial year	To increase sales revenue and volume by expanding our outlets and joining more exhibitions in accordance to the strategy set by management
Anti-Corruption	Our commitment to doing business with integrity	To maintain zero reported cases of corruption and wrongdoing
Energy	Our efforts to minimise our environmental footprint	To reduce carbon emission by at least 1% per year through the reduction in energy consumption
Employment	Our hiring policies and staff benefits	To maintain employee turnover rates below or at FY2022 levels, while providing equal opportunities for all
Local Communities	Our sustained efforts to give back to society	To participate in at least 1 local community engagement initiatives
Customer Privacy	Our internal safeguards to protect customer data privacy	To maintain our record of having zero identified leaks, thefts, or losses of customer data.

Economic Performance

In the aftermath of the Covid-19 era, the global economy has witnessed a surge in revenge spending and an increase in tourism due to the reopening of borders. This has positively impacted our group's retail business, and we have capitalised on this recovery trend to deliver strong financial performance for our shareholders and other stakeholders.

As we strive to maintain this robust performance, we recognise our responsibility to integrate sustainable practices into our daily business activities. This commitment extends to our interactions with suppliers, business partners, employees, customers, and the communities in which we operate.

In FY2023, TAKA generated approximately S\$145.9 million in total revenue, an increase of 39.8% from the previous financial year ("**FY2022**"). Correspondingly, our gross profit rose 54.3%, from S\$27.4 million to S\$42.3 million, and our net attributable profit for the year increase to S\$8.9 million from S\$5.9 million.



Moving beyond the Covid-19 era and with the relaxation of international trade borders, the Group has participated in over 15 international jewellery exhibitions, including major trade fairs in the Middle East, Americas, and Asian regions. We achieved sales revenue exceeding \$60 million, marking a 50% jump compared to the previous year.

With the increase in tourism arrival and local spendings, the retail segment has achieved a sales revenue of \$81.5 million which is an increase of 36% from the previous year. Together, these successes have culminated in a total group revenue of \$145.9 million in sales.

Further details on TAKA's economic performance can be found in the FY2023 Annual Report.

Being a responsible member of the corporate community, TAKA strives to operate ethically and within the boundaries of the law in all facets of our operations. We regard the fundamental tenets of sound corporate governance – fairness, accountability, responsibility, and transparency – and have adopted a framework of corporate governance policies and procedures that is communicated to all employees of the group.

Our guidelines and protocols for corporate governance, detailed hereafter, have been developed in alignment with the Code of Corporate Governance and Practice Guidance set forth by the Singapore Exchange ("**SGX**") on August 6, 2018, and March 25, 2022, respectively.

Whistle-Blowing Policy

Our policy for reporting misconduct offers a direct avenue for employees to notify us of potential improprieties, encompassing issues like financial reporting, employee misconduct, illegal activities, and other unethical actions. Employees who submit a whistle-blowing report in good faith and without ill intent, are protected against reprisals or mistreatment.

Upon the conclusion of investigation(s), the Audit Committee ("**AC**") will impose suitable disciplinary measures on those found responsible for any instances of unethical behaviour or wrongdoing.

We consistently assess the Group's whistle-blowing policy and maintain an updated version on the Group's internal shared platform for convenient access. Additionally, we routinely distribute internal memorandums to all staff, providing further details on the whistle-blowing policy.

Anti-Money Laundering Policy

As a licensed pawnbroker and precious stones & precious metals regulated dealer, it is imperative that we maintain a vigilant stance in identifying and notifying authorities about potentially illicit transactions. Within our antimoney laundering system, we periodically assess unusual cash transactions that involve notably large sums or a sudden surge in activity levels. Any transactions that raise suspicion are promptly reported to the Suspicious Transactions Reporting Office, an entity overseen by the Commercial Affairs Department of Singapore. Our staff members have undergone training administered by the Ministry of Law to ensure they are well-informed about the most current regulations. Additionally, they receive regular communications regarding updates to TAKA's anti-money laundering framework. This equips our employees with the knowledge to identify and evaluate whether customers' transactions warrant concern.

Conflict of Interest Policy

The Board has established a framework for identifying and addressing potential conflicts of interest faced by key management figures and the Group's personnel. As and when situations arise involving direct or indirect conflicts of interest concerning the Group's dealings, employees are obligated to submit a declaration outlining the conflict of interest.

Code of Ethics

Our staff members are also expected to adhere to the standards of conduct guidelines that are outlined in the Employee Handbook and TAKA's Code of Corporate Governance. It is mandatory for employees to protect the interests of the company by safeguarding sensitive and confidential data, all while upholding the highest standard of ethical professionalism in their business dealings.

Risk Management

The Board of Directors, supported by the AC, holds the ultimate responsibility for overseeing the Group's risk management. We have instituted thorough internal checks on vital operations to alleviate risks concerning our financial, operational, compliance, and information technology domains. Independent audits and regular reviews are performed to ensure the effectiveness of these controls.

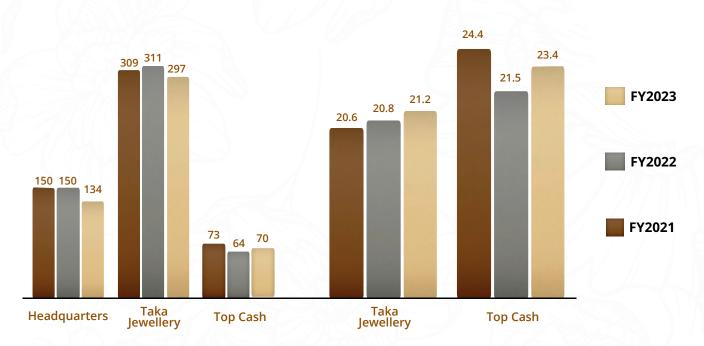
Please refer to our FY2023 Annual Report for more information on our corporate governance structure and practices.

Overall, we are pleased to disclose that there have been zero reported cases of corruption, money laundering, or other improprieties in FY2023. We aim to maintain this record of zero reported cases and will continue to conduct relevant training for our employees. At TAKA, we recognise that sustainable performance requires careful consideration of the environmental factors in which we operate. We are committed to doing our part to preserve a healthy environment by taking deliberate steps to minimise carbon emissions. As part of our ongoing pledge to conduct our business sustainably, we are constantly exploring ways to implement energy conservation measures that reduce our carbon footprint.

In our jewellery retail trade, the lighting used to showcase our products significantly influences the perceived aesthetic beauty of the jewellery pieces on display. With this in mind, we are continually exploring newer and more efficient lighting technologies, such as brighter LEDs, to both conserve energy and create the optimal lighting conditions.

Our commitment to energy savings extends to other areas as well. We utilise LED lighting wherever possible, ensure that office equipment is set to energy-saving standby mode when not in use, and maintain air-conditioning temperatures within acceptable levels to balance comfort and conservation. We strive to reduce carbon emission by at least 1% per year through the reduction in energy consumption usage.

For FY2023, our carbon emission was 203.3 tCO_2 as compared to FY2022 of 213.0 tCO_2 . Over the years, our total energy consumption has been steadily decreasing in our headquarters, Taka Jewellery stores and Top Cash outlets¹, as detailed in the following figures.



Total Energy Consumption² (mWh) Average Energy Consumption (mWh)

The decline in energy consumption results from staff diligently turning off electricity in unused meeting rooms, placing appliances like copiers in standby mode, and using energy-efficient lighting like LEDs. Moving forward, we will continue to monitor our electricity usage and implement energy saving measures, to further improve upon our environmental performance

1 Energy consumption statistics from one of our four Top Cash outlets have been omitted due to data availability constraints.

2 After an internal audit assessment, there has been a restatement of the FY2022 energy consumption figures. The actual energy consumption in HQ and Taka outlets should be 150 mWh and 311 mWh respectively.

Employment

Our employees are the most important assets and resources that is vital to our business sustainability. Constantly investing in their professional development is important to maintaining a high level of sustained performance. We take pride in ensuring our employees are satisfied in the workplace and giving them the opportunity to grow, contribute and make a difference in the conduct of our day-to-day business activities.

In our efforts to attract, nurture, and retain a motivated workforce, we recognise the importance of providing our employees avenues to achieve a healthy work-life balance. To this end, the management has adjusted and increased the leave entitlement for staff, and introduced additional flexible staff benefits, including monetary claims for the purchase of health supplements, gym memberships, and other personal grooming expenses. We have also increased healthcare cost coverage for outpatient and specialist medical care consultations. Furthermore, we have enhanced our Human Resource Management System to allow more convenient access via mobile devices for all HR-related matters, such as claims, leave approvals, and performance appraisals.

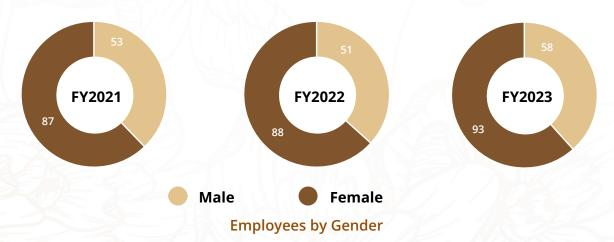
Focusing primarily on the retail segment, where our shops operate for extended hours, we strive to achieve a low employee attrition rate. Additionally, we are committed to maintaining a record of zero complaints regarding employee discrimination and unfair practices.

As on 30 June 2023, we employed a total of 151 employees (FY2022: 139 employees). Over the reporting period, we had a total of 42 new employee hires³ (22 female, 20 male), with 30 employees (17 female, 13 male) leaving the Group.

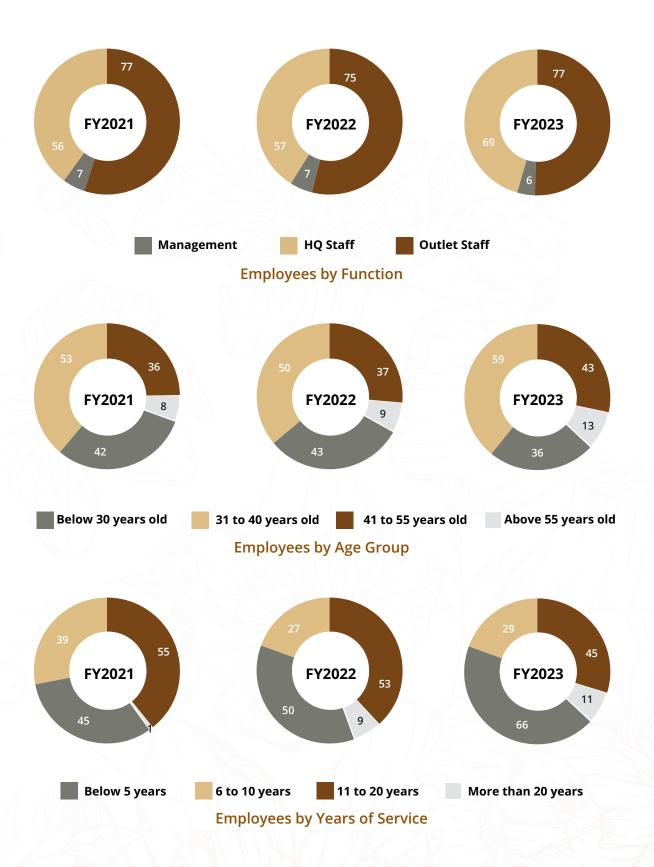
To keep our people motivated at work, we prioritise providing access to opportunities for training and professional growth, competitive salary packages, and equitable working conditions. Beyond our statutory contributions to the Central Provident Fund ("**CPF**"), we also provide all full-time employees an attractive benefits package that includes medical insurance, compassionate leave, and childcare leave.

Parental Leave					
FY2022			FY2023		
Female	Male	Total	Female	Male	Total
28	24	52	25	25	50
26	23	49	23	21	44
24	22	46	23	21	44
93	96	94	92	84	88
92	96	81	92	84	88
	28 26 24 93	Female Male 28 24 26 23 24 22 93 96	FY2022 Female Male Total 28 24 52 26 23 49 24 22 46 93 96 94	FY2022 Total Female Male Total Female 28 24 52 25 26 23 49 23 24 22 46 23 93 96 94 92	FY2022 FY2023 Female Male Total Female Male 28 24 52 25 25 26 23 49 23 21 24 22 46 23 21 93 96 94 92 84

Further details on our employee profile are as follows:



3 For FY2022, we are issuing a restatement of the employment figures. Instead of the initially reported 37 new employees, the correct number is 36 employees.





The long-term sustainable success of our organisation also depends on all segment of the society and the benefits they obtained from the prosperity of economic growth. We believe in an equitable and inclusive business model that benefits all and especially more given to the vulnerable segments of society, underserved and disadvantaged communities. We constantly review what is on-going within our organisation operations and develop programmes to support an inclusive society to bring positive effect on the communities to emerge stronger than before.

In FY2020, we participated in the 'Walk for Children' event, contributing to the Singapore Children's Society. Our involvement included assisting in fundraising programs and volunteering in various support activities. These efforts were part of our dedication to giving back to the community.

However, we did not engage in any community events in FY2023, so there is no data to disclose for this period. We are still committed to our social responsibilities and will actively look for opportunities to connect with and support our communities in the coming year. With the lifting of Covid-19 restrictions, we are enthusiastic about continuing to actively pursue more such activities that can make a positive difference in people's lives.

Customer Privacy

Safeguarding our customer data privacy is important to Taka. We are committed to ensuring that all personal information is handled in a safe, secured operating environment by authorised personal to protect the privacy of such sensitive data.

We operate with full adherence to the Personal Data Protection Act ("**PDPA**") and other regulations set by the Personal Data Protection Council. Within the Group, we have established processes and controls to minimise the potential for data breaches. Our policies and procedures for data protection, outlined below, illustrates our responsible approach to handling data and monitoring compliance.

- Perform vulnerability assessments and penetration testing on our existing IT system and infrastructure to ensure that all safeguards are in place against any external intrusions.
- Regularly reviewing and keeping abreast of cybersecurity measures, including the implementation of antivirus protection and password management software, to ensure that our data protection stance remains up-to-date.
- Restrictive data access rights are provided to certain employees, thus ensuring that only authorised personnel can access sensitive customer data.
- Implement limited access control over entry points and installation of CCTV surveillance to deter and detect incidents of unauthorised access.
- Any sensitive printed documents are kept under secure physical safeguards within workplaces under the surveillance of CCTV cameras to monitor unauthorised removal of documents.
- Aligning with regulatory guidelines of documents retention period, documents are to be retained for a period of five years, and all physical documents are stored with restricted access controls in place.
- Making certain that our employees understand and adhere to the Group's data protection measures. Employees are consistently reminded of the significance of safeguarding our customers' data.

Additionally, a specific Data Protection Officer has been appointed within the organisation to supervise the Group's data protection efforts, ensure compliance with PDPA regulations, and foster the best data protection practices across the entire organisation.

In FY2023, we are delighted to announce that no substantiated grievances concerning breaches of customer privacy or PDPA violations were lodged. Furthermore, there have been no instances of customer data leaks, thefts, or losses.

By consistently striving to safeguard the security, confidentiality, and integrity of our customers' data, we aim to continue upholding this track record in the years ahead.

GRI Content Index

Statement Of Use		vellery Holdings Limited has reported with reference to the GRI Stan od starting 1 July 2022 to 30 June 2023.	dards for			
GRI 1 Used	GRI 1: Foundation 2021					
GRI Standard	Disclosu	re	Page No.			
	The orga	inisation and its reporting practices				
	2-1	Organisational details	16			
	2-2	Entities included in the organisation's sustainability reporting	16			
	2-3	Reporting period, frequency and contact point	15			
	2-4	Restatements of information	25, 26			
	2-5	External assurance	15			
	Activities	and workers				
	2-6	Activities, value chain and other business relationships	17			
	2-7	Employees	26 - 27			
	Governa	nce				
	2-9	Government structure and composition	20			
	2-12	Role of the highest governance body in overseeing the management of impacts	20			
	2-13	Delegation of responsibility for managing impacts	20			
	2-14	Role of the highest governance body in sustainability reporting	20			
	2-15	Conflicts of interest	24			
	2-16	Communication of critical concerns	24			
	2-17	Collective knowledge of the highest governance body	14			
	Strategy,	Policies and Practices				
	2-22	Statement on sustainable development strategy	20			
	2-23	Policy commitments	24			
	2-26	Mechanisms for seeking advice and raising concerns	24			
	2-27	Compliance with laws and regulations	17, 20, 29			
	2-28	Membership of associations	18			
	Stakehol	der Engagement				
	2-29	Approach to stakeholder engagement	21			
GRI 3:	Materiali	ity Assessment				
Material Topics	3-1	Process to determine material topics	22			
2021	3-2	List of material topics	22			
	3-3	Management of material topics	22			
GRI 201:	Economi	c Performance				
Economic	3-3	Management of material topics	23			
Performance	201-1	Direct economic value generated and distributed	23			
2016	201-4	Financial assistance received from government	23			
GRI 205:	Anti-Corr					
Anti-corruption	3-3	Management of material topics	24			
2016	205-1	Operations assessed for risks related to corruption	24			
	205-2	Communication and training about anti-corruption policies and procedures	24			
	205-3	Confirmed incidents of corruption and actions taken	24			

GRI Content Index

Statement of Use	Taka Jewellery Holdings Limited has reported with reference to the GRI Standards for the period starting 1 July 2022 to 30 June 2023.						
GRI 1 Used	GRI 1: Fo	bundation 2021					
GRI 301:	Energy	Energy					
Materials 2016	3-3	Management of material topics	25				
	302-1	Energy consumption within the organization	25				
	302-3	Energy intensity	25				
GRI 401:	Employr	nent					
Employment 2016	3-3	Management of material topics	26 -27				
2016	401-1	New employee hires and employee turnover	26				
	401-2	Benefits provided to full-time employees that are not provided to temporary or part-time employees	26				
	401-3	Parental leave	26				
GRI 413:	Local Co	mmunities					
Local	3-3	Management of material topics	28				
Communities 2016	413-1	Operations with local community engagement, impact assessments, and development programs	28				
	413-2	Operations with significant actual and potential negative impacts on local communities	28				
GRI 418:	Custome	er Privacy					
Customer	3-3	Management of material topics	29				
Privacy	418-1	Substantiated complaints concerning breaches of customer privacy and losses of customer data	29				

Financial Contents

Corporate Governance Statement **33**

Directors' Report **68**

Independent Auditor's Report

70

Consolidated Statement of Comprehensive Income 74

Balance Sheets **75**

Statement of Changes in Equity **76**

Consolidated Cash Flow Statement

78

Notes to the Financial Statements

80

Statistics of Shareholdings **124**

Notice of Annual General Meeting

126

Proxy Form

Taka Jewellery Holdings Limited (the "**Company**", and together with its subsidiary, the "**Group**"), views corporate accountability, transparency and sustainability as strategic tools for enhancing long-term shareholders' value and are committed to observing high standards of corporate governance.

On 6 August 2018, the Monetary Authority of Singapore issued a revised Code of Corporate Governance 2018 (the **"2018 Code**") and accompanying practice guidance ("**PG**") which aims to encourage board renewal, strengthen director independence and enhance board diversity, which will initially take effect for annual reports covering financial years commencing from 1 January 2019.

This report describes the Company's corporate governance practices that were in place throughout financial year ended 30 June 2023 ("**FY2023**"), with specific reference made to the 2018 Code and its related PG as well as the disclosure guide developed by the Singapore Exchange Securities Trading Limited (the "**SGX-ST**") in January 2015 (the "**Guide**"). The Company has complied with the principles and guidelines as set out in the 2018 Code and the Guide, where applicable. Appropriate explanations and/or alternative corporate governance practices adopted by the Company have been provided in the relevant sections below where there are deviations from the 2018 Code and/or the Guide.

BOARD MATTERS

The Company is headed by an effective Board which is collectively responsible and PRINCIPLE 1: works with Management for the long-term success of the Company. THE BOARD'S

As at the date of this report, the Board of Directors (the "**Board**") is made up of the Provision 1.1 of the 2018 Code:

- Goh Yeow Tin, Non-Executive Chairman and Independent Director
- Teo Boon Leng, Managing Director
- Ang Kah Leong, Executive Director
- Lu King Seng, Independent Director
- Chua Kern, Independent Director

The Board sets the tone for the Group in respect of ethnics, values and desired organisational structure, and ensure proper accountability within the Group.

Besides carrying out its statutory responsibilities, the Board's role is to:

- 1.1 Approve the board policies, strategies (including sustainability issues) and financial objectives of the Company and monitor the performance of management;
- 1.2 Oversee the processes for evaluating the adequacy of internal controls, risk management, financial reporting and compliance;
- 1.3 Approve the nominations of directors and appointment of key personnel;
- 1.4 Align the interests of the Board and Management with that of shareholders and balance the interest of all stakeholders; and
- 1.5 Ensure compliance with all laws and regulations as may be relevant to the business.

The Board exercises due diligence and independent judgement in dealing with the business affairs of the Group and is obliged to act in good faith and take objective decisions as fiduciaries and in the interests of the Group.

the 2018 Code: Directors are fiduciaries who act objectively in the best interests

of the Company

CONDUCT OF AFFAIRS

Annual Report 2023 33

The Board adopted a Code of Business Conduct and Ethics for Directors which establishes the fundamental principles of professional and ethical conduct expected of the Directors in the performance of their duties. The Company has in place practices to address potential conflicts of interests. All Directors are required to notify the Company promptly of all conflicts of interest as soon as practicable as well as when required or during the Board Meeting as required. When an actual, potential and perceived conflict of interest arises, the concerned Director must recuse himself from all discussions and decisions involving the matter and abstain from voting on resolutions regarding the matter, unless the Board is of the opinion that the participation of the conflicted Director is of the best interest to the Company.

All Directors are aware of their fiduciary duties and are committed to exercising due care and diligence in making their decisions and to objectively discharge their duties and responsibilities in the best interest of the Company. Aside from their statutory duties, the key roles of different classes of Directors are set out below:

- Executive Directors are members of the management team of the Company (the "Management") who are involved in the day-to-day operations of the Group's business. They work closely with the Independent Directors on the long-term sustainability and success of the Group. They provide insights and recommendations on the Group's operations at the Board and Board Committee meetings.
- Independent Directors do not participate in the day-to-day operations of the Group's business and are deemed independent by the Board. They provide independent and objective advice and insights to the Board and the Management. They constructively challenge the Management on its decisions and contribute to the development of the Group's strategic goals and policies. They participate in the review of the Management's performance in achieving the strategic goals as well as the appointment, assessment and remuneration of the Executive Directors and key personnel.

The Executive Directors are appointed by way of service agreements while the Independent Directors are appointed by way of letters of appointment. The duties and responsibilities of Directors are clearly set out in these service agreements and letters of appointment.

All new Directors would be briefed on the Group's industry, business, organisation structure, and strategic plans and objectives. Relevant policies and procedural guidelines would also be provided. Orientation for new Directors includes visits to the Group's key premises to familiarise themselves with the operation and meet with key management personnel.

Management keeps the Directors up-to-date on pertinent developments including the Group's business, financial reporting standards and industry-related matters. Such periodic updates provided to the Directors facilitate the discharge of their duties. The Directors are also encouraged to keep abreast of developments in legal, regulatory and accounting frameworks that are of relevance to the Group through the extension of opportunities for participation in training courses, seminars and workshops as relevant and/or applicable, with the cost of such training borne by the Company. At each Board meeting, the Managing Director (the "**MD**") updates the Board on the business and strategic developments of the Group.

The Board values on-going professional development and recognises that it is important that all Directors receive regular training so as to be able to serve effectively on and contribute to the Board. To ensure Directors can fulfil their obligations and to continually improve the performance of the Board, all Directors are encouraged to undergo continual professional development during the term of their appointment. Provision 1.2 of the 2018 Code:

Directors' duties, induction, training and development The Company will conduct briefings and orientation programs to familiarise newly appointed directors with the various businesses, operations and processes of the Group. Further, newly appointed Directors will be provided with a formal letter of appointment setting out their duties and obligations and appropriate training to ensure that they are fully aware of their responsibilities and obligations of being a Director of a listed company. In addition, as required under the SGX-ST Listing Manual: Section B: Rules of Catalist ("**Catalist Rules**"), all new first- time Directors (who have no prior experience as a director in a listed on the SGX-ST) are also required to attend appropriate SGX-SID Listed Company Director (LCD) Programmes offered by the Singapore Institute of Directors ("**SID**") within 1 year from the date of his/her appointment.

During FY2023, the Directors were provided with updates on changes in laws and regulations, including the Companies Act 1967 ("**Companies Act**"), Catalist Rules and the Code of Corporate Governance, which are relevant to the Group. The external auditors regularly update the Audit Committee and the Board on the developments in the Singapore Financial Reporting Standards (International) ("**SFRS(I**)") which are applicable to the Group. Changes to regulations and accounting standards are monitored closely by the Management. The Companies Act, Code and/or the Catalist Rules. In addition, the Management regularly updates and familiarises the Directors on the business activities of the Group during Board and Board Committee meetings.

During FY2023, certain Directors had attended the following seminars or events:

- Financial Reporting Standards: An Overview by Institute of Singapore Chartered Accountants ("ISCA")
- Understanding Risks and Frauds in International Trade by ISCA
- Ethics Update for Professional Accountants in Business by ISCA
- Environmental, Social and Governance (Core) by Singapore Institute of Directors
- Sustainability for Directors by ISCA

The Nominating Committee evaluates the individual Directors' competencies and recommends to the Board on training and development programmes for each Director. The Directors are also encouraged to attend relevant seminar and training programmes to enhance their skills and knowledge, the expenses of which will be borne by the Company.

Although the day-to-day management of the Company is delegated to the Executive Directors, there are matters which are required to be decided by the Board as a whole.

Matters and transactions that require the Board's approval include, amongst others, the following:

- Changes to the Group's capital structure and corporate structure;
- Material investments, acquisitions and disposals of assets;
- Material capital expenditure;
- Material Group policies;

Provision 1.3 of the 2018 Code

Matters requiring Board's approval

- Recommendation/declaration of dividend;
- Annual budgets, financial statements (interim and full year), annual reports, circulars to shareholders and announcements to be submitted to the SGX-ST; and
- Appointment or removal of Directors, company secretary and Executive Officers of the Company.

Certain important matters could be subject to the recommendation by the respective Provision 1.4 of Board Committees. Matters which the Board considers suitable for delegation to a Board the 2018 Code: Committee are contained in the terms of reference of the respective Board Committees.

Board Committees, namely Audit Committee ("**AC**"), Nominating Committee ("**NC**") and Remuneration Committee ("**RC**") have been established to assist the Board. Each Board Committee has its own terms of reference, setting out the composition, authorities and duties, which are approved by the Board. All Board Committees are chaired by an Independent Director. While these Board Committees are delegated with certain responsibilities, the responsibility for decisions relating to matters under the purview of the Board Committees ultimately lies with the entire Board.

The composition of the Board Committees are as follows:-

Directors	Board membership	Audit committee ⁽¹⁾	Nominating committee ⁽¹⁾	Remuneration committee ⁽¹⁾
Goh Yeow Tin	Non-Executive Chairman and Independent Director	Member	Member	Chairman
Teo Boon Leng	Managing Director	_	-	-
Ang Kah Leong	Executive Director	-	-	-
Lu King Seng	Independent Director	Chairman	Member	Member
Chua Kern	Independent Director	Member	Chairman	Member

Note:

The terms of reference of the respective Board Committees, which are reviewed by the Board on a regular basis, as well as other relevant information on the Board Committees can be found in the subsequent sections of this report.

Board and Board Committee meetings are held regularly, with Board and AC meetings to be held at least twice a year and RC and NC meetings to be held at least once a year. Board and Board Committee meetings and annual general meetings are scheduled in advance to facilitate the Directors' attendance. Ad-hoc meetings will be convened when the Board's guidance or approval is required, outside of the scheduled Board meetings.

In accordance with the Company's Constitution, a Director who is unable to attend a Board meeting can still participate in the meeting via telephone conference, video conference, audio visual or by means of a similar communication equipment or similar communication means whereby all persons participating can hear each other. Important matters concerning the Group can also be put to the Board and Board Committees for decision by way of written resolutions.

Provision 1.5 of the 2018 Code:

Board Committees

Attendance and participation in Board and Board Committee meetings

⁽¹⁾ The AC, NC and RC each comprises of 3 members, of whom all are independent and nonexecutive Directors.

The attendance of each Director at meetings of the Board and Board Committees during FY2023 is disclosed as follows:

Attendance at Board and Board Committee Meetings

	Board	AC	NC	RC
Number of scheduled meetings held	2	2	1	1
Name of Director				
Goh Yeow Tin	2	2	1	1
Teo Boon Leng	2	2*	1*	1*
Ang Kah Leong	2	2*	1*	1*
Lu King Seng	2	2	1	1
Chua Kern	2	2	1	1

* By invitation

The Company's Constitution allows for meetings to be held through telephone and/or videoconference.

When a Director has multiple board representations, the NC also considers whether such a Director is able to and has adequately carried out his duties as a Director of the Company, taking into consideration the Director's number of listed company, board representations and other principal commitments. In support of their candidature for directorship or reelection, Directors are to provide the NC with details of their other commitments and an indication of the time involved.

The Board and the NC have established a guideline on the maximum number of listed company directorships and other principal commitments that each Director is allowed to hold and this guideline can be found under Principle 4 of this report.

The Management recognises that relevant, complete and accurate information need to be provided to the Directors prior to meetings and on an on-going basis to enable the Directors to make informed decisions and discharge their duties and responsibilities effectively and efficiently.

Management provides the Board with key information that is complete, adequate and timely prior to meetings and whenever required.

The Management provides members of the Board with half yearly management accounts, as well as relevant background information relating to the matters that are discussed at the Board and Board Committee meetings. Such reports keep the Board informed of the Group's performance, financial position and prospects, and consist of the consolidated financial statements, major operational updates, background or updates on matters before the Board for decision or information. The Board is also provided with minutes of the previous Board meeting, and minutes of meetings of all Board Committees held. Detailed board papers are sent out to the Directors at least seven working days before the scheduled meetings so that the Directors may better understand the issues beforehand, allowing for more time at such meetings for questions that Directors may have.

Provision 1.6 of the 2018 Code:

Complete, adequate and timely information to make informed decisions

Types	Types of information provided by Management				
	Information	Frequency			
1.	Board papers (with background or explanatory information relating to the matters brought before the Board, where necessary)	Half yearly			
2.	Updates to the Group's operations and the markets in which the Group operates in	Half yearly/as and when relevant			
3.	External Auditors' reports	Yearly			
4.	Reports on on-going or planned corporate actions	As and when relevant			
5.	Internal auditors' (" IA ") report(s)	Yearly			
6.	Research report(s)	As and when relevant			
7.	Shareholding statistics	Yearly or as and when relevant			

Any additional materials or information requested by the Directors are promptly furnished. If necessary, management staff who are able to explain and provide insights to the matters to be discussed are invited to make the appropriate presentation and answer any queries that the Directors may have.

The Management will also inform the Board of all significant events as and when they occur and circulate Board papers and supporting information on major transactions to facilitate a robust discussion before the transactions are entered into.

The Board has, at all times, separate and independent access to the Management, the company secretaries and external professionals, including the sponsor, company secretary, external auditors and internal auditors.

The role of the company secretary is clearly defined and includes:

- Attending all Board and Board Committee meetings and ensuring that meeting procedures are followed;
- Together with the Management, ensure that the Company complies with all relevant requirements of the Companies Act and the Catalist Rules;
- Advising the Board on all corporate governance matters; and
- Ensuring adequate and timely flow of information within the Board and BoardvCommittees and between the Management and the Board.

The appointment and removal of the company secretary are subject to the approval of the Board as a whole.

Individually or collectively, in order to execute their duties, Directors can obtain independent professional advice at the Company's expense where required.

The Board has an appropriate level of independence and diversity of thought and background in its composition to enable it to make decisions in the best interests of the company.

Board Independence

There is a strong independent element on the Board with independent Directors constituting at least one-third of the Board. Currently, the Board consists of five Directors of whom three are independent and non-executive.

Provision 1.7 of the 2018 Code:

Separately independent access to Management, company secretary and external advisers; Appointment and removal of the company secretary

PRINCIPLE 2: BOARD COMPOSITION AND GUIDANCE

Provision 2.1 of the 2018 Code:

Director independence In view that the Chairman is independent, the Company complies to Provision 2.3 of the Code as the Non-executive Directors make up a majority of the Board.

The Board considers the existence of relationships or circumstances, including those identified by the 2018 Code and Catalist Rules, that are relevant to determine whether a Director is independent. The independence of each Director is reviewed annually by the NC. Each Independent Director is required to complete a checklist annually to confirm his independence. The checklist is drawn up based on the guidelines provided in the 2018 Code and the Catalist Rules. The NC adopts the 2018 Code's definition of what constitutes an "independent" Director in its review. The NC has reviewed and confirmed that the independence of the Independent Directors is in accordance with the Code, PG and Catalist Rules.

There are no Directors who are deemed independent by the Board, notwithstanding the existence of a relationship that would otherwise deem him not to be independent.

An Independent Director shall immediately disclose to the NC any relationships or circumstances that could interfere, or be reasonably perceived to interfere, with the exercise of his or her independent business judgement in the best interests of the Company. As at the end of FY2023, the NC and the Board have reviewed and ascertained that all Independent Directors namely, Mr. Goh Yeow Tin, Mr. Lu King Seng and Mr. Chua Kern are independent according to the 2018 Code, and Rules 406(3)(d)(i) and 406(3)(d)(ii) of the Catalist Rules and noted that none of the Independent Directors have any relationship with the Company, its related corporations, substantial shareholders or officers, which could interfere or be perceived to interfere with the Director's independent judgement.

On 11 January 2023, Singapore Exchange Regulation ("SGX RegCo") announced the amendment of Listing Rule on limit of nine years tenure of independent directors ("IDs") serving on the boards of listed companies and to remove the two-tier vote mechanism for listed companies to retain long-serving IDs who have served for more than nine years. The two-tier vote was removed on 11 January 2023. As transition, IDs whose tenure exceeds the nine-year limit can continue to serve as independent directors until the listed companies' annual general meeting held for the financial year ending on or after 31 December 2023. There are no Independent Directors that have served on the Board for more than nine years as at the date of this Annual Report.

Mr. Goh Yeow Tin and Mr. Chua Kern are ceasing their directorship in anticipation of the 9-year tenure limit for IDs in order to facilitate board renewal upon the conclusion of the upcoming AGM FY2023, while Mr. Lu King Seng is ceasing his directorship for the same reason with effective from 31 December 2023. Dr. Tan Kia King, Ms. Young Sau Kwan Joanna and Mr. Kuan Cheng Tuck have been identified (the "Proposed Incoming IDs") and the respective proposed appointment ("Appointment") will be subject to the approval of shareholders by way of a resolution at the forthcoming AGM to be convened on 25 October 2023. Please refer to the Company's announcements dated 21 September 2023 and page 63 of this Annual Report for the details of the Appointment of Proposed Incoming IDs.

Board Diversity

The Company has in place the Board Diversity Policy with a view to achieving a sustainable and balanced development as the Company sees diversity at the Board level as an essential element in supporting the attainment of its strategic objectives and its sustainable development. In designing the Board's composition and selection of new Board members, the Board strive to ensure that:

- (a) All candidates are included for consideration during the search for new appointments to the Board regardless of gender, age, nationalities or ethnicity;
- (b) There is an appropriate mix of gender representation on the Board, taking into account the skills and experience the candidates can contribute; and

Provision 2.2 of the 2018 Code:

Independent directors make up a majority of the Board

Provision 2.3 of the 2018 Code:

Non-executive directors make up a majority of the Board

Provision 2.4 of the 2018 Code:

Size and composition of the Board and Board Committee; Board diversity policy (c) External search consultants when looking for suitable candidates for appointment to the Board will be specifically directed to include diverse candidates and women candidates in particular.

In reviewing the composition of the Board, the NC considers the benefits of Board diversity from a number of aspects, including but not limited to gender, age, educational background, professional experience, skills and knowledge. All Board appointments will be based on meritocracy, and candidates will be considered against objective criteria, having due regard for the benefits of diversity on the Board.

The NC will strive to ensure that:

- Female candidates are fielded for consideration for Board appointments;
- External search consultants are engaged to search for candidates for Board appointments, if required; and
- At least one female Director be appointed to the NC.

The Board is mindful that diversity is not specific to gender or certain personal attributes and would strive to ensure that diversity would enhance the long-term success of the Group. The benefits of Board diversity could only be harnessed if Directors adopt an independent mindset when carrying out their responsibilities. In order to gather and leverage on diverse perspectives, the Non-executive Chairman and Independent Director strives to cultivate an inclusive environment where all Directors are able to speak up and participate in decision making.

The ultimate decision for new Board appointments will be based on merit and contribution that the selected candidates are expected to bring to the Board.

The Board has examined its size (including those of the incoming independent directors to be tabled for shareholder's approval at this AGM) and is of the view that it is an appropriate size for effective decision-making, considering the nature and scope of the Group's operations. No individual or small group of individuals dominate the Board's decision making. The Board and Board Committees have an appropriate balance and mix of skills, knowledge and experience in the Group's core businesses and the areas of accounting and finance, legal and regulatory compliance, business management and risk management.

The Board took the following steps to maintain or enhance its balance and diversity:

- Annual review by the NC to assess if the existing attributes and core competencies of the Board are complementary and enhance the efficacy of the Board; and
- Annual evaluation by the Directors of the skill sets the other Directors possess, with a view to understand the range of expertise which is lacking by the Board.

The NC will consider the results of these exercises in its recommendation for the appointment of new directors and/or the re-appointment of incumbent directors.

The NC has classified into the following core competencies, skills, experiences and knowledge of Directors for FY2023:

	Number of Directors	Proportion of Board
Balance and Diversity of the Board	in FY2023	members of 5
Core Competencies		
Accounting & Finance	2	40%
Business and Management	5	100%
Strategic Planning	4	80%
Customer-based and marketing	1	20%
Human Resource Management	1	20%
Legal and Regulatory	2	40%
Gender		
Male	5	100%
Female	0	0%
Age Group		
71 - 80	1	20%
61 - 70	2	40%
51 - 60	2	40%
Independence		
Independent directors	3	60%
Non-Independent directors	2	40%
Directors' Citizenship		
Singapore Citizen	5	100%
Independent Directors been with the Company		
Less than 9 years	5	100%

The Company strives to achieve the following Board Diversity Targets:

Targ	ets	Progress
(1)	The majority of the Board members are to be independent.	As at 30 June 2023, the Board of Directors comprises of 5 members in FY2023 of which three of them are Non-Executive Independent Directors.
		With more than half of the Board members are independent directors, the target has been achieved.
(2)	To bring in female representation on the Board.	As at 30 June 2023, the Company has no female representation on its Board.
		The Company is tabling the proposed appointment of a female director on the Board at this Annual General Meeting for shareholders' approvals.
(3)	Maintain age diversity.	As at 30 June 2023, the Company has 20% on the Board age above 70s with remaining directors age below 70s.
		The Board will continue maintaining this Target.
(4)	Achieving a balance of skill set on the Board to achieve the Company's strategic objectives.	The NC and the Board had reviewed the skill matrix and are satisfied that the current Board members have the appropriate skill set to lead and govern the Group effectively.

(5)	To have Independent Directors with tenure less than 9 years	There are no Independent Directors that have served on the Board for more than nine years as at the date of this Annual Report.
		New Independent Directors have been identified and their respective proposed appointment will be tabled for shareholders' approvals at the forthcoming AGM.

The profiles of the Directors are set out in the "Board of Directors" section of the Annual Report.

To facilitate a more effective check on the Management, the Independent Directors meet at least once a year with the internal and external auditors without the presence of the Management. The Independent Directors also communicate with each other from time to time without the presence of the Management to discuss the performance of the Management and any matters of concern. Feedback arising from such meetings or discussions is provided to the Board or Non-executive Chairman and Independent Director, as appropriate.

For FY2023, the AC met once with the external and internal auditors without presence of the Management. This meeting enabled the external and internal auditors to raise issues encountered in the course of their work, if any, directly to the AC.

There is a clear division of responsibilities between the leadership of the Board and Management, and no one individual has unfettered powers of decision-making.

The Board is chaired by Mr. Goh Yeow Tin, Non-executive Chairman and Independent Director of the Company while Mr. Teo Boon Leng, is the Managing Director ("**MD**") of the Company. Accordingly, the Non-executive Chairman and the MD are not related. Hence, the roles of the Non-executive Chairman and the MD have been clearly separated, each having their own areas of responsibilities. This is to ensure that an appropriate balance of power, increased accountability and greater capacity of the Board for decision making.

The Non-executive Chairman and Independent Director, Mr. Goh Yeow Tin, ensures that corporate information is adequately disseminated to all Directors in a timely manner to facilitate the effective contribution of all Directors. He promotes a culture of openness and debate at the Board and ensures that adequate time is allocated for discussion of all strategic issues. The Non- executive Chairman and Independent Director is assisted by the Board Committees, external auditors and internal auditors who report to the Audit Committee in ensuring compliance with the Company's guidelines on corporate governance.

The MD, Mr. Teo Boon Leng, is responsible for the overall management of the Group and charting the corporate strategies for future growth with the support of the Executive Director, Mr. Ang Kah Leong and the Management.

The NC has deliberated and is of the view that the appointment of a Lead Independent Director is not necessary given that the Non-executive Chairman is not part of the Management and is independent. The proposed new ID, Dr. Tan Kia King, to be appointed as Non-executive Chairman is not part of the management and is independent.

The Board has a formal and transparent process for the appointment and reappointment of directors, taking into account the need for progressive renewal of the Board.

The Board is of the opinion that it would be most effective to draw on the wealth of experience from the longer serving directors while concurrently taking progressive steps to review and consider opportunities to refresh the Board as and when deemed required.

Provision 2.5 of the 2018 Code:

Independent Directors meet regularly without the presence of the Management

PRINCIPLE 3: CHAIRMAN AND CHIEF EXECUTIVE OFFICER

Provision 3.1 of the 2018 Code:

Chairman and MD are separate persons

Provision 3.2 of the 2018 Code:

Division of responsibilities between Chairman and CEO

Provision 3.3 of the 2018 Code:

Lead Independent Director

PRINCIPLE 4: BOARD MEMBERSHIP

Steps taken to progressively renew the Board composition

To meet the changing challenges in the industry and countries which the Group operates in, such reviews, which includes considering factors such as the expertise, skills and perspectives which the Board needs against the existing competencies would be done on a regular basis to ensure that the Board dynamics remain optimal.

The NC comprises three Independent Directors, namely Mr. Chua Kern, Mr. Goh Yeow Tin and Mr. Lu King Seng. The Chairman of the NC is Mr. Chua Kern.

The NC's responsibilities, as set out in its terms of reference, include the following:

- Developing and maintaining a formal and transparent process for the selection, appointment and re-appointment of Directors, taking into account the need for progressive renewal of the Board, and making recommendations to the Board on the appointment and re-appointment of Directors (including alternate Directors, if any), taking into consideration each Director's competencies, commitment, contribution and performance (for example, attendance, preparedness, participation and candour) including, if applicable, his or her performance as an Independent Director;
- Reviewing succession plans for the Directors, in particular, the appointment and/or replacement of the Executive Chairman, MD and Executive Officers;
- Deciding on how the Board's performance may be evaluated, and proposing objective performance criteria to assess the effectiveness of the Board as a whole and the contribution of each Director;
- Ensuring that all Directors submit themselves for re-nomination and re-election at least once every three years;
- Determining the composition of the Board, taking into account the future requirements of the Group, as well as the need for Directors who, as a group, provide an appropriate balance and diversity of skills, experience, gender and knowledge of the Group, and other considerations as set out in the 2018 Code, and setting the objectives for achieving Board diversity and reviewing the progress towards achieving these objectives;
- Determining on an annual basis, and as and when circumstances require, whether or not a Director is independent having regard to the requirements of the 2018 Code and any other salient factors;
- In respect of a Director who has multiple board representations on publicly listed companies, if any, reviewing and deciding, on an annual basis (or more frequently as the NC deems fit), whether such Director is able to and has been adequately carrying out his duties as a Director;
- Establishing guidelines on the maximum number of directorships and principal commitments for each Director (or type of Director) shall be;
- Reviewing training and professional development programmes for the Board and the Directors;
- Assessing whether each Director is able to and has been adequately carrying out his duties as a Director; and
- Ensuring that new Directors are aware of their duties and obligations.

For the review of succession plans and Board's composition for FY2023, the NC also took into consideration the amendments to the Catalist Rules in relation to the continued appointment of an independent director who has served for an aggregate period of more than nine years, bearing in mind that they will come into effect from 24 August 2024.

Provision 4.1 of the 2018 Code:

NC to make recommendations to the Board on relevant matters

Provision 4.2 of the 2018 Code:

Composition of NC

The NC has reviewed and is satisfied that the current composition and size of the Board and Board Committees (including those of the incoming independent directors to be tabled for shareholder's approval at this AGM) are appropriate for effective decision making, having taken into consideration the nature and scope of the Group's operations, the balance and diversity of, amongst other factors, skills and experience. The Board comprises Directors who are qualified and experienced in various fields including accounting and finance, legal, business and management experience and the requisite industry knowledge.

The NC is of the view that the current Board (including those of the incoming independent directors to be tabled for shareholder's approval at this AGM) comprises members who as a group possess core competencies necessary to lead and manage the Group effectively.

The NC conducts an annual review of the balance, diversity and size of the Board to determine whether any changes are required in relation to the Board composition. There is a formal and transparent process for the appointment of new Directors to the Board. When a vacancy on the Board arises or when the Board is considering making a new Board appointment either to enhance the core competency of the Board or for purpose of progressive renewal of the Board, the NC will review and assess candidates before making recommendations to the Board. In recommending new appointments, the NC takes into consideration the balance and diversity of skills, calibre, experience, expertise, attributes, ability and gender, amongst other factors, required to support the Group's business activities or strategies, the current composition and size of the Board, whether the candidate can devote sufficient time and attention to the affairs of the Group, and strives to ensure that the Board has an appropriate balance of Independent Directors. The NC would consider candidates proposed by the Directors and key management personnel and may engage external search consultants where necessary. After shortlisting the candidates, the NC shall consider the candidates on merit against the objective criteria mentioned above.

After reviewing and considering the NC's recommendations, the Board would make the decision to appoint the new director and/or propose the re-election of the incumbent director for shareholders' approval.

The Directors submit themselves for re-nomination and re-election at regular intervals of at least once every three years. The Company's Constitution provides that one-third of the Board, or the number nearest to one-third is to retire by rotation at every Annual General Meeting ("**AGM**"). In addition, the Company's Constitution also provides that new Directors appointed during the year either to fill a vacancy or as an addition to the Board are required to submit themselves for re-election at the next AGM of the Company.

In recommending to the Board on appointment and re-appointment of Directors, the NC considers the following factors:

- Needs of the Group, Board Diversity Policy, expertise and experience of the candidate and his or her contribution and performance as Director of the Company, officer of other companies and/or professionals in his or her area of expertise;
- Number of public listed company directorships and other principal commitments;
- Whether the candidate is a fit and proper person in accordance with the MAS' fit and proper guidelines, which broadly takes into account the candidate's competency, honesty, integrity and financial soundness; and
- Independence of the candidate (for Independent Directors).

Mr. Goh Yeow Tin and Mr. Chua Kern, who will be retiring at the forthcoming AGM pursuant to Article 91 of the Company's Constitution, had indicated their intentions to retire and not seeking for re-elections at the forthcoming AGM to facilitate board renewal.

Provision 4.3 of the 2018 Code:

Process for the selection, appointment and re-appointment of Directors

Appointments of New Directors at AGM

Shareholders' approvals will be sought for the appointments of Dr. Tan Kia King, Ms. Young Sau Kwan Joanna and Mr. Kuan Cheng Tuck as Directors pursuant to Regulation 111 of the Company's Constitution at the forthcoming AGM.

As described under Principle 2 of this report, the Company has put in place a process to ensure the continuous monitoring of the independence of the Directors. Each Independent Director is required annually to complete a checklist to confirm his independence. Further, an Independent Director shall immediately disclose to the NC any relationships or circumstances that could interfere, or be reasonably perceived to interfere, with the exercise of his or her independent business judgement in the best interests of the Company. The NC is of the view that the Independent Directors are independent. As at the date of this report, there is no relationship or circumstance set forth in Provision 2.1 of the 2018 Code which puts the independence of the Independent Directors in question.

When a Director has multiple listed company Directorship and other principal P commitments, the NC also considers whether or not the Director is able to and has the adequately carried out his duties as a Director of the Company.

The NC believes that putting a maximum limit on the number of Directorships a Director can hold is arbitrary, given that time requirements for each vary, and thus should not be prescriptive.

Assessment of the individual Directors' performance was based on the criteria set out in Section 5.1. The following were used to assess the performance and consider competing time commitments of the Directors: -

- Declarations by each Director of their other listed company directorships and principal commitments; and
- Annual confirmations by each Director on his/her ability to devote sufficient time and attention to the Company's affairs, having regard to his/her other commitments.

The NC is satisfied that sufficient time and attention were given by the Directors to the affairs of the Company during FY2023, notwithstanding that they hold Directorships in other listed companies and have other principal commitments, and will continue to do so in the financial year ending 30 June 2024.

The specific considerations in assessing the capacity of Directors include:

- Expected and/or competing time commitments of Directors, including whether such commitment is a full-time or part-time employment capacity;
- Geographical location of Directors;
- Size and composition of the Board;
- Nature and scope of the Group's operations and size; and
- Capacity, complexity and expectations of the other listed directorships and principle commitments held.

Provision 4.4 of the 2018 Code:

Circumstances affecting Director's independence

Provision 4.5 of the 2018 Code:

Assessment of Directors' duties

Multiple listed company directorships and other principal commitments The list of Directorships held by Directors presently or in the preceding three years in other listed companies, and other principal commitments are set out in the "Board of Director" section of the Annual Report.

Alternate directors will be appointed as and when the Board deems necessary. Circumstances which warrant such appointments may include health, age related concerns as well as Management succession plans. No alternate Director has been appointed to the Board.

The Board undertakes a formal annual assessment of its effectiveness as a whole, and that of each of its board committees and individual directors.

The NC has established a review process and proposed objective performance criteria set out in assessment checklists which are approved by the Board. The NC will assess the Board's effectiveness as a whole by completing the Board Assessment Checklist, which takes into consideration factors such as the Board's relationship with the Management. The NC will also assess the Board's performance based on a set of quantitative criteria and financial performance indicators as well as share price performance. In addition, the NC will assess the individual Directors' performance by completing an Individual Director Assessment Checklist, which takes into consideration factors such as commitment of time for meetings, level of participation and contribution at such meetings and the technical knowledge of the Directors.

Where appropriate, the Board will review and make changes to the assessment forms to align with prevailing regulations and requirements. The performance criteria shall not be changed from year to year without justification. These assessments are to be carried out and overseen by the NC for each financial year to evaluate the effectiveness of the Board as a whole and recommendations based on these assessments would be tabled to the Board for discussion and/or adoption. The Non-Executive Chairman and Independent Director will act on the results of the performance evaluation and the recommendation of the NC, and where appropriate, in consultation with the NC, new members may be appointed or resignation of Directors may be sought.

Each member of the NC shall abstain from deliberating and voting on any resolutions in respect of the assessment of his performance or re-nomination as Director.

Based on the NC's review for FY2023, the Board operates effectively and each Director is contributing to the Board's effectiveness.

The Board has implemented a process for assessing its effectiveness as a whole and the Board committees and each individual Director to the effectiveness of the Board. The assessments of the Board, the Board Committees and the individual directors are conducted by the NC and will be carried out annually.

The assessment utilises a confidential questionnaire, covering areas such as Board composition, Board processes managing the Group's performance, the effectiveness of the Board and the Board Committees. The questionnaires are completed by members of the Board and the Board Committees. The completed qualitative assessment questionnaires are collated for deliberation by the NC. The results, conclusions and recommendations are then presented to the Board by the NC.

PG 4

Alternate Directors

PRINCIPLE 5: BOARD PERFORMANCE

Provisions 5.1 and 5.2 of the 2018 Code:

Assessment of effectiveness of the Board and Board Committees and assessing the contribution by the Chairman and each Director The assessment of the individual directors will be done through peer-assessments, in each case through a confidential questionnaire to be completed by the directors individually. The assessment parameters for such individual evaluation include attendance and contributions during Board and Board Committee meetings as well as commitment to their roles as directors. The completed questionnaires will then be collated for the NC's deliberation and reported to the Chairman of the Board. The Chairman will act on the results of the performance evaluation and the recommendations of the NC, and where appropriate, in consultation with the NC, new members may be appointed or resignation of directors may be sought.

The NC has reviewed the overall performance of the Board as a whole, the Board Committees and Individual Director for FY2023.

Following the review of the assessments of the Board as a whole, the Board Committees and Individual Director for FY2023, both the NC and the Board are of the view that the effectiveness of the Board as a whole and each of the Board Committees and the contributions by the Chairman and each individual Director to the Board have been satisfactory for FY2023. No external facilitator was used in the process.

All NC members have abstained from the voting or review process of any matters in connection with the assessment of his/her performance.

Although no external facilitator had been engaged by the Board for this purpose, the NC has full authority to do so, if the need arises.

REMUNERATION MATTERS

The Board has a formal and transparent procedure for developing policies on director and executive remuneration, and for fixing the remuneration packages of individual directors and key management personnel. No director is involved in deciding his or her own remuneration.

The RC comprises three Independent Directors, namely Mr. Goh Yeow Tin, Mr. Lu King Seng and Mr. Chua Kern. The Chairman of the RC is Mr. Goh Yeow Tin.

The RC's responsibilities, as set out in its terms of reference, include the following:

- Reviewing and recommending to the Board for approval a framework of remuneration for the Directors and Executive Officers as well as the specific remuneration packages for each Executive Director and Executive Officer, ensuring that a significant and appropriate proportion of the remuneration is structured so as to link rewards to corporate and individual performance;
- Reviewing annually the remuneration, bonuses, pay increase and/or promotions of employees who are related to the Directors or substantial shareholders to ensure that their remuneration packages are in line with the staff remuneration guidelines and commensurate with the respective job scopes and level of responsibilities, and reviewing and approving any new employment of related employees and the proposed terms of their employment;
- Reviewing the obligations arising in the event of termination of service contracts entered into between the Group and the Executive Directors or Executive Officers, as the case may be, to ensure that the service contracts contain fair and reasonable termination clauses which are not overly generous;
- If necessary, seeking expert advice within and/or outside the Company on remuneration matters, ensuring that existing relationships, if any, between the Company and the appointed remuneration consultants will not affect the independence and objectivity of the remuneration consultants;

PRINCIPLE 6: PROCEDURES FOR DEVELOPING REMUNERATION POLICIES

Provision 6.1 of the 2018 Code:

RC to recommend remuneration framework and packages

Provision 6.2 of the 2018 Code:

Composition of RC

- Performing an annual review of the remuneration packages in order to maintain their attractiveness to retain and motivate the Directors and Executive Officers, and to align the interests of the Directors and Executive Officers with the interests of the shareholders and other stakeholders to promote the long-term success of the Company; and
- Ensuring that the remuneration of Non-Executive Directors is appropriate to the level of contribution, taking into account factors such as effort, time spent, and responsibilities.

The recommendations of the RC shall be submitted for endorsement by the Board. Each RC member shall abstain from reviewing, deliberating and voting on any resolution in respect of his remuneration package or that of any employees who are related to him.

The RC considers all aspects of remuneration (including Director's fees, salaries, allowances, bonuses, options, share-based incentives and awards, benefits in kind and termination payments) in the review and recommendation of remuneration packages for the Directors and executive officers with an aim to be fair and to avoid rewarding poor performance, before making any recommendation to the Board. Each RC member will abstain from participating in the deliberations of and voting on any resolution in respect of his remuneration package or that of employees related to him.

The Independent Directors receive Directors' fees in accordance with their contributions, taking into account factors such as effort and time spent and their responsibilities. The Directors' fees are recommended by the RC and endorsed by the Board for approval by the shareholders of the Company at the annual general meeting. Except as disclosed in this Annual Report, the Independent Directors do not receive any remuneration from the Company.

The Executive Directors have each entered into a service agreement with the Company, under which terms of their employment are stipulated in the service agreements.

There are no excessively long or onerous removal clauses in these service agreements. The service agreements are valid for a period of three years with supplemental service agreement.

There are no contractual provisions which allows the Company to reclaim incentives from the Executive Directors and key management personnel in certain circumstances. The Board is of the view that as the Group pays performance bonuses based on the actual performance of the Group and/or Company (and not on forward-looking results) as well as the actual results of its Executive Directors and key management personnel, "claw-back" provisions in the service agreements may not be relevant or appropriate.

No remuneration consultants were engaged by the Company for FY2023 for the remuneration packages of its Directors and key management personnel as the Company is of the view that the annual review by the RC, giving due regard to prevailing market conditions as well as the financial and business needs of the Group, is currently sufficient to ensure the continued relevance of such remuneration packages to the Group's strategic business objectives and alignment with market practices.

The level and structure of remuneration of the Board and key management personnel are appropriate and proportionate to the sustained performance and value creation of the company, taking into account the strategic objectives of the company

Provision 6.3 of the 2018 Code:

RC to consider and ensure all aspects of remuneration are fair

"Claw-back" Provisions

Provision 6.4 of the 2018 Code:

Expert advice on remuneration

PRINCIPLE 7: LEVEL AND MIX OF REMUNERATION Remuneration of Executive Directors and key management personnel comprise of fixed components and variable components. The fixed component is in the form of a monthly base salary. The variable component is in the form of incentive bonus that is performance related and linked to corporate and individual performance. Their remuneration is linked to their roles and responsibilities and aligned with shareholders' interests to promote long-term success of the Group. The Group's remuneration policy is to ensure that the remuneration offered is competitive and sufficient to attract, retain and motivate the Directors and the key management personnel of the required experience and expertise. No Director is involved in any discussion relating to his own remuneration, terms and conditions of service, and the review of his performance.

Each Executive Director has a service agreement with the Company valid for an initial period of three (3) years with effect from the date of the Company's listing on the Catalist of the SGX-ST ("Listing"). Upon the expiry of the initial period of three (3) years, the employment of each Executive Director shall be renewed for a further three (3) years on such terms and conditions as may be agreed by the RC unless terminated by either party giving six (6) months' written notice of intention not to renew the employment. All revisions to the remuneration packages for the Executive Directors are subject to the review by and recommendation of the RC and the approval of the Board.

Taking note of competitive pressures in the talent market, the Board has, on review, decided not to disclose the key performance indicators and performance conditions of the Executive Directors and key management personnel.

The RC has reviewed and is satisfied that the performance conditions were met for FY2023.

Contractual provisions are stipulated in the supplemental Service Agreements of the Executive Directors which allows the Company to reclaim incentives in cases of wilful misconduct and/or gross negligence by the Executive Directors. In addition, the Executive Directors owe a fiduciary duty to the Company and the Company should be able to avail itself to remedies against the Executive Directors in the event of such breach of fiduciary duties.

The Independent Directors are paid Directors' fees which take into consideration their contribution, effort, time spent and responsibilities. They are not overly remunerated to the extent that their independence may be compromised. The fees for the financial year in review are determined in the previous financial year, proposed by the Management submitted to the RC for review and thereafter, recommended to the Board for approval.

The RC has reviewed and assessed that the remuneration of the Non-Executive Directors for FY2023 is appropriate, considering the responsibilities, effort, and time spent.

key management personnel are appropriately structured to encourage good stewardship and promote longterm success of the Company Board.

Provisions 7.1 and 7.3 of the 2018 Code:

Remuneration of Executive Directors and Remuneration of Executive Directors and key management personnel are appropriately structured to encourage good stewardship and promote longterm success of the Company Board.

Provision 7.2 of the 2018 Code:

Remuneration of Non-Executive Directors dependent on contribution, effort, time spent and responsibilities

The company is transparent on its remuneration policies, level and mix of remuneration, the procedure for setting remuneration, and the relationships between remuneration, performance and value creation.

After reviewing the industry practice and analyzing the advantages and disadvantages in relation to the full detailed disclosure of remuneration of each Director and key management personnel as recommended by the Code, the Company is of the view that doing so would be prejudicial to its business interests given the highly competitive jewellery retail/ exhibition industry that the Group operates in, and hamper its' ability to retain and nurture the Group's talent pool.

PRINCIPLE 8: DISCLOSURE ON REMUNERATION

Provisions 8.1 and 8.3 of the 2018 Code:

Remuneration disclosures of Directors and key management personnel; Details of employee share schemes

A breakdown (in absolute amounts and percentage terms) of the remuneration earned by each Director and the MD during FY2023 is as follows:

Remuneration band and name of Director	Directors' fee (%)	Salary (%)	Variable or performance related bonus ⁽¹⁾ (%)	Total (%)
\$1,500,000 to \$2,000,000				
Teo Boon Leng	-	43%	57%	100%
\$750,000 to \$1,000,000				
Ang Kah Leong	_	60%	40%	100%
Below \$250,000				
Goh Yeow Tin	100%	_	-	100%
Lu King Seng	100%	_	-	100%
Chua Kern	100%	_	_	100%

⁽¹⁾ Benefits in kind are included in the variable component

The Company has only 4 top key management personnel. The remuneration received by the 4 top key management personnel (who are not Directors or the MD) in FY2023 is disclosed below:-

Remuneration band and name of key management personnel	Salary and CPF (%)	Variable or performance related bonus ⁽¹⁾ (%)	Total (%)
\$250,000 to \$500,000			
Irene Ng	51%	49%	100%
Macvis Teo	47%	53%	100%
Below \$250,000			
Julia Tan	53%	47%	100%
Tan Yee Ming	91%	9%	100%

⁽¹⁾ Benefits in kind are included in the variable component

The Company is of the view that its practices of disclosing the remuneration of key management personnel in bands of S250,000 are consistent with the intent of provision 8 of the 2018 Code, taking into account the strategic objectives of the Company pursuant to Principle 8 of the 2018 Code.

The annual aggregate amount of the total remuneration paid to the 4 top key management personnel (who are not Directors or the MD) is approximately \$1,085,000. There were no termination or retirement benefits and post-employment benefits granted to the Directors and key management in FY2023.

Save for the Executive Directors, there are no employees who were substantial shareholders of the Company in FY2023.

There are two employees who are the immediate family members of a Director namely, Ms Macvis Teo, daughter of Mr Teo Boon Leng (MD), with an annual salary of between \$250,000 to \$500,000 and Mr Presley Teo, son of Mr Teo Boon Leng (MD), of the Company with an annual salary of \$50,000 to \$100,000.

The Company had no employee share schemes during FY2023.

ACCOUNTABILITY AND AUDIT

The Board is responsible for the governance of risk and ensures that Management maintains a sound system of risk management and internal controls, to safeguard the interests of the company and its shareholders.

Risk analysis and management is undertaken within the Group as a source of sustainable business benefit and competitive advantage. The Board is responsible for the management of the Group's significant risks and is assisted by the AC in the oversight of the risk management and internal control systems of the Group.

The AC, with the assistance of the internal and external auditors, annually reviews the adequacy and effectiveness of the Group's risk management and internal control systems, including financial, operational, compliance and information technology controls.

The internal auditor ("**IA**"), Crowe Horwath First Trust Advisory Pte. Ltd. ("**Crowe**"), has carried out internal audit on the system of internal controls and reported the findings to the AC. The external auditor, Ernst & Young LLP ("**EA**"), has also, in the course of their statutory audit, gained an understanding of the key internal accounting controls assessed to be relevant to the statutory audit. In this respect, the AC has reviewed the findings of both the internal and external auditors and will ensure that the Company follows up on the auditors' recommendations raised during the audit processes. No material internal control weakness had been raised by the internal and external auditors in the course of their audits for FY2023.

The IA performs its works in line with the Standards for the Professional Practice of Internal Auditing set by The Institute of Internal Auditors. The AC, having considered, amongst others, the reputation and track record of Crowe and the qualifications, experience and availability of resources and independence of the team at Crowe, is satisfied that the appointment of Crowe as IA is appropriate and has the appropriate standing in the Company to discharge its duties effectively.

Provision 8.2 of the 2018 Code:

Remuneration disclosure of related employees Employee Share Scheme(s)

PRINCIPLE 9: RISK MANAGEMENT AND INTERNAL CONTROLS

Provision 9.1 of the 2018 Code:

Board determines the nature and extent of significant risks The IA has full access to documents, records, properties and personnel of the Group. The IA plans its internal audit schedules in consultation with the management and its plans, IA reports and activities are reviewed and approved by the AC to ensure, inter alia, the adequacy of the scope of the audit. The internal audit plan complements that of the EA and together forms a robust risk-based audit approach to facilitate the AC's review of the adequacy and effectiveness of the Group's risk management and internal control systems. The AC reviews the reports issued by the IA to ensure that the Group's internal controls including financial, operational, compliance and IT controls are robust and effective, and follows up with management and the IA in ensuring that the IA's recommendations agreed with management have been adequately and appropriately implemented. There were no material weaknesses identified, the Board noted that there were certain areas requiring improvement as identified by the IA during the course of their audit performed in FY2023. The Board has accepted the IA's recommendations and has implemented the various recommendations to address such deficiencies identified.

Based on the work performed by the IA, EA and the internal controls established and maintained by the Group, the Board and the AC, after making all reasonable enquiries and to the best of its knowledge and belief, are of the opinion that the Company has adequate and effective systems of internal controls (including financial, operational, compliance and information technology controls) and risk management systems.

The bases for the Board's view are as follows:

- 1. Assurance has been received from the MD and Group Financial Controller ("GFC");
- 2. An internal audit has been done by the IA and significant matters highlighted to the AC and key management personnel were appropriately addressed;
- 3. Key management personnel evaluates, monitors material risks and reports to the AC on a regular basis; and
- 4. Discussions were held between the AC and auditors in the absence of the key management personnel to review and address any potential concerns.

The Board received assurance from the MD and the GFC that the financial records have proben properly maintained and the financial statements give a true and fair view of the Company's operations and finances.

In addition, the Board received assurance from the MD, GFC and other key management personnel that the Company's risk management and internal control systems are adequate and effective.

Based on the reviews carried out by the AC, work performed by the internal and external auditors and assurance from the Management referred to in the preceding paragraphs, the Board, with the concurrence of the AC, is satisfied that the system of internal controls (including financial, operational, compliance and information technology controls) and risk management systems in place are adequate and effective as at 30 June 2023.

The Board notes that no system of internal controls could provide absolute assurance against the occurrence of material errors, poor judgement in decision making, human errors, losses, fraud or other irregularities. As such, the Company's risk management and internal controls systems are regularly evaluated and improved to ensure its relevance to the Company's operations.

Provision 9.2 of the 2018 Code:

Assurance from CEO, CFO and other key management personnel

The Board has an Audit Committee which discharges its duties objectively

The AC comprises three Independent Directors, namely Mr. Lu King Seng, Mr. Goh Yeow Tin and Mr. Chua Kern. The Chairman of the AC is Mr. Lu King Seng.

All members of the AC are appropriately qualified and have relevant accounting or related financial management expertise and experience. They are not former partners or directors of the Company's auditing firm and none of the AC members hold any financial interest in the external audit firm.

The Board considers Mr. Lu King Seng to have extensive and practical financial management knowledge and experience, well-qualified to chair the AC. The other members of the AC bring with them invaluable experience in finance and business management. The Board is of the view that the AC members are appropriately qualified in that they have sufficient accounting or related financial management expertise and experience to discharge the duties and responsibilities of the AC.

To keep abreast of the changes in accounting standards and issues which have a direct impact on the financial statements of the Group, the AC is encouraged to participate in relevant training courses, seminars and workshops, and to seek advice from the EA at the AC meetings that are held.

The AC's responsibilities, as set out in its terms of reference, include the following:

- Reviewing the audit plan and scope of work of the external auditors and internal auditors, the results of the external and internal auditors' review and evaluation of the system of internal controls, and their management letters on the internal controls together with the Management's response, and monitoring the implementation of the internal control recommendations made by the external and internal auditors;
- Reviewing and reporting to the Board at least annually the adequacy and effectiveness of the Group's risk management systems and internal controls addressing financial, operational, compliance and information technology risks (such review to be carried out internally or with the assistance of any competent third parties);
- Reviewing the adequacy, effectiveness, independence, scope and results of the external audit and the Group's internal audit function;
- Making recommendations to the Board on establishing an adequate, effective and independent internal audit function (which can be in-house or outsourced to a reputable accounting/auditing firm or corporation), and ensuring that the internal audit function is adequately resourced and staffed with persons with the relevant qualifications and experience and that the internal auditors comply with the standards set by nationally or internationally recognised professional bodies;
- Reviewing the interim financial results and annual consolidated financial statements and the external auditors' report on the annual consolidated financial statements, and reviewing and discussing any significant adjustments, major risk areas, changes in accounting policies and practices, significant financial reporting issues and judgements, compliance with Singapore financial reporting standards as well as compliance with the Catalist Rules and other statutory or regulatory requirements, concerns and issues arising from their audits, to ensure the integrity of the financial statements of the Group and any announcements relating to the financial performance, before submission to the Board for approval;

PRINCIPLE
10: AUDIT
COMMITTEE

Provision 10.1 of the 2018 Code:

Duties of AC

Provision 10.2 of the 2018 Code:

Composition of AC

Provision 10.3 of the 2018 Code:

AC does not comprise former partners or directors of the Company's auditing firm

- Meeting with the external auditors and internal auditors without the presence of the Management, at least annually;
- Reviewing and discussing with the external and internal auditors, any suspected fraud, irregularity or infringement of any relevant laws, rules or regulations, which has or is likely to have a material impact on the Group's operating results or financial position and the Management's response;
- Reviewing and ensuring the co-ordination among the internal auditors, external auditors and the Management, including assistance given by our Management to the auditors;
- Considering the independence and objectivity of the external auditors, taking into account the non-audit services provided by the external auditors and the fees paid for such non- audit services, if any;
- Reviewing any interested person transactions falling within the scope of Chapter 9 of the Catalist Rules, and approving interested person transactions the value of which amount to 3.0% or more of the latest audited NTA of the Group, or any agreement or arrangement with an interested person that is not in the ordinary course of business of the Group, prior to the Group's entry into the transaction, agreement or arrangement;
- Making recommendations to the Board on the proposals to the shareholders with regard to the appointment, re-appointment and removal of external auditors, and the remuneration and terms of engagement of the external auditors;
- Reviewing the Group's compliance with such functions and duties as may be required under the relevant statutes or the Catalist Rules, including such amendments made thereto from time to time;
- Reviewing any potential conflicts of interests and set out a framework to resolve or mitigate such potential conflicts of interests, and monitoring compliance with such framework;
- Establishing and reviewing the policy and arrangements by which employees of the Group or any other persons may safely raise concerns about possible improprieties in financial reporting or other matters and ensuring that there are arrangements in place for independent investigation of such concerns and appropriate follow-up actions in relation thereto;
- Ensuring that the Group publicly discloses, and clearly communicates to employees, the existence of a whistle-blowing policy and procedures for raising such concerns;
- Reviewing the assurance from the CEO and the Financial Controller on the financial records and financial statements;
- Undertaking such other reviews and projects as may be requested by the Board, and reporting to the Board its findings from time to time on matters arising and requiring the attention of the AC;
- Ensuring that the terms of non-compete undertakings provided to the Company have been compiled with; and
- Reviewing and approve transactions falling within the scope of Chapter 10 of the Catalist Rules.

The Company's staff and any other persons may, in confidence, raise concerns about possible improprieties in matters of financial reporting or other matters by submitting a whistleblowing report to AC Chairman via a dedicated secured email address.

The AC is authorised to investigate any matter within its terms of reference, and has full access to, and co-operation of, the Management. The AC has full discretion to invite any Director, Executive Officer or management personnel to attend its meetings and has access to reasonable resources, including independent professional advice, to enable it to discharge its functions.

The Group has complied with Rules 712 and 715 of the Catalist Rules in relation to the appointment of its external auditor. The audit fees and non-audit fees paid or payable to the EA for FY2023 amounted to S\$188,000 and nil respectively. There were no non-audit services rendered during FY2023. The AC, having reviewed the scope and value of the audit services provided by the external auditor, is satisfied that the independence and objectivity of the external auditor is not impaired.

In recommending the re-appointment of Ernst & Young LLP as the external auditor for the financial year ending 30 June 2024, the AC had taken into consideration the Audit Quality Indicator Disclosure Framework published by the Accounting and Corporate Regulatory Authority.

The Company has outsourced its internal audit function to Crowe, a corporate member of the Institute of Internal Auditors Singapore. The primary reporting line of the internal auditors is to the AC and administratively to the GFC. The hiring, removal, evaluation of the internal auditors and compensation to be paid to them is recommended by the AC and approved by the Board.

The internal audit team have unrestricted access to the Company's documents, records, properties and personnel. The internal audit team is staffed with personnel with relevant qualifications and experience and takes reference from the International Standards for the Professional Practice of Internal Auditing set by the Institute of Internal Auditors when performing their reviews. As such, the AC is satisfied that the IA is able to discharge its duties effectively as it is adequately independent, adequately qualified, adequately resourced to perform its functions and have appropriate standing within the Group.

The internal audit function is independent of the activities it audits. During FY2023, the internal auditors completed an internal control review of the Group's key processes in procurement, payment and payment, exhibition sales, inventory management. The related internal audit reports, including management's responses and implementation status, have been communicated to the AC.

The AC endeavour to meet at least once a year with the external and internal auditors without the presence of the Management so that any concern and/or issue can be raised directly and privately.

The AC has met with the EA and the IA once in the absence of management in FY2023 to discuss, amongst other matters, the conduct of audit for the Group's FY2023 financial statements.

SIGNIFICANT ACCOUNTING MATTERS

In the review of the financial statements for FY2023, the AC has discussed with the Management on the significant accounting principles that were applied and their judgement of items that might affect the accuracy and completeness of the financial statements.

The key audit matters, which are included in the independent auditors' report for FY2023, were discussed with the Management and the external auditor, and were reviewed by the AC.

Provision 10.4 of the 2018 Code:

Primary reporting line of the internal audit function is to AC; Internal audit function has unfettered access to Company's documents, records, properties and personnel

Provision 10.5 of the 2018 Code:

AC meets with the auditors without the presence of Management annually

WHISTLE-BLOWING CHANNELS

The Company has in place a whistle-blowing policy and procedures for employees of the Group and other persons to raise concerns about possible improprieties in matters of financial reporting, fraudulent behaviour and other significant matters directly to the AC in confidence and without fear of reprisals. Every Complaint shall be in person or in writing and shall be lodged with Chairman of the AC at lu.kingseng@takajewellery.com.sg. Details of this policy are disseminated to all employees of the Group.

The Company's Whistleblowing Policy aims to: (a) provide a trusted avenue for employees, vendors, customers and other stakeholders to report serious wrongdoings or issues, particularly to fraud, governance or ethics, without fear; and (b) ensure that robust arrangements are in place to facilitate independent investigation of the reported issues with appropriate follow up actions. The Company will treat all information received confidentially and protect the identity of all whistle-blowers. It is also committed to ensuring that whistle-blowers will be treated fairly, and protected against detrimental or unfair treatment for whistle-blowing in good faith.

All whistle-blowing complaints are independently investigated and appropriate actions taken. The AC, which is responsible for oversight and monitoring of whistle-blowing, reviews and ensures that independent investigations and any appropriate follow-up actions are carried out, taking into account factors such as the seriousness of the issues, the credibility of the concern and the likelihood of confirming the allegation from attributable sources.

The AC shall commission and review the findings of internal investigations where there is any suspected fraud or irregularity, or failure of internal controls or infringement of any law, rule or regulation which has or is likely to have a material impact on the Group's operating results and/ or financial position. There were no whistle-blowing reports received in FY2023.

None of the AC members were previous partners or directors of the Company's EA within the last twelve months and none of the AC members hold any financial interest in the EA.

To date, no significant matter was raised through the Group's whistle-blowing channels.

SHAREHOLDER RIGHTS AND ENGAGEMENT

The company treats all shareholders fairly and equitably in order to enable them to exercise shareholders' rights and have the opportunity to communicate their views on matters affecting the company. The company gives shareholders a balanced and understandable assessment of its performance, position and prospects.

The Board ensures that the shareholders are treated fairly and equitably. All material information which would likely affect the price or value of the Company's shares shall be disclosed adequately and in a timely manner. Presentations to shareholders will be made available on SGXNET and the Company's website.

In presenting the Group's financial results to shareholders, it is the aim of the Board to provide shareholders with a balanced and understandable assessment of the Company's performance, position and prospects.

PRINCIPLE 11: SHAREHOLDER RIGHTS AND CONDUCT OF GENERAL MEETINGS

Provision 11.1 of the 2018 Code:

Company provides shareholders with the opportunity to participate effectively and vote at general meetings The Company's principal form of dialogue with shareholders takes place at general meetings. Notices of general meetings are dispatched to shareholders, together with the annual report and/or circulars within the time notice period as prescribed by the relevant regulations. Where necessary, additional explanatory notes will be provided for relevant resolutions which are to be tabled at general meetings to enable shareholders to exercise their vote on an informed basis. The Company strives to hold general meetings at venues which are accessible to shareholders. At general meetings, shareholders will be given the opportunity to voice their views and direct their questions to the Board regarding the Company.

Shareholders will also be briefed during the general meetings on voting procedures of the general meetings.

SGX-ST publishes investor guides to help the investment community in their preparation for annual general meetings and other general meetings. The links to SGX-ST's investor guides have been included on the Company's website under the "Investor Relations" section for ease of reference by shareholders.

All resolutions proposed at general meetings shall be put to vote by way of a poll. All votes cast, for or against, and the respective percentages, in respect of each resolution are tallied and disclosed at the meeting and an announcement with the detailed results showing the numbers of votes cast for and against for each resolution and the respective percentage will be released via SGXNET after the general meetings.

The Board notes that the best practice is to have separate resolutions on each substantially separate issue. The Company shall avoid 'bundling' resolutions unless the resolutions are interdependent and linked so as to form one significant proposal. In situations where resolutions are inter-conditional, the Company will provide clear explanations.

All Directors, including the chairpersons of various Board Committees, and the Executive Officers shall attend general meetings to address shareholders' queries and receive feedback from shareholders.

The external auditor, Ernst & Young LLP, shall also be invited to attend general meetings and will assist in addressing queries from the shareholders relating to the conduct of the audit and the preparation and content of the independent auditor's report.

The Chairman of the meeting will facilitate constructive dialogue between shareholders and the Board, the Management, the external auditors and other relevant professionals.

The Company's Constitution allows all shareholders to appoint up to 2 proxies to attend and vote on their behalf and also provides that a proxy need not be a shareholder of the Company. Registered shareholders who are unable to attend the general meetings are entitled to appoint up to two proxies, unless the shareholder is a relevant intermediary (as defined in Section 181 of the Companies Act). A relevant intermediary may appoint more than two proxies to participate in shareholders' meetings, but each proxy must be appointed to exercise rights attached to a different share or shares held by such shareholder.

The Company's Constitution does not permit voting in absentia as the authenticity of shareholders' identity and other related integrity issues still remain a concern, the Company has decided, for the time being, not to implement voting in absentia by mail or electronic means.

Provision 11.2 of the 2018 Code:

Separate resolution on each substantially separate issue

Provision 11.3 of the 2018 Code:

All Directors attend general meetings

Provision 11.4 of the 2018 Code:

Company's Constitution allow for absentia voting of shareholders Minutes of general meetings which include substantial and relevant comments or queries from shareholders relating to the agenda of the meeting and responses from the Board and the Executive Officers will be published on the Company's corporate website at http://www.takajewelleryholdings.com.

Currently, the Company does not have a fixed dividend policy. The form, frequency and amount of dividends will depend on amongst others, the Company's earnings, general financial condition, results of operations, capital requirements, cash flow, general business condition, development plans and other factors as the Directors may deem appropriate.

Subject to its Constitution and the Companies Act, the Company may, by ordinary resolution of shareholders, declare dividends at a general meeting, but it may not pay dividends in excess of the amount recommended by the Directors. The declaration and payment of dividends will be determined at the sole discretion of the Directors subject to the approval of the shareholders. Subject to its Constitution and the Companies Act, the Directors may also declare an interim dividend without the approval of the shareholders.

The form, frequency and amount of future dividend of the Company's shares will depend on the earnings, financial position, results of operations, cash flows, capital needs, general business conditions, terms of borrowing arrangements (if any), plans for expansion, and other factors as the Board may deem appropriate.

No dividend has been declared for FY2023 due to the current uncertain business environment as the Company strives to conserve cash for working capital purposes.

The company communicates regularly with its shareholders and facilitates the participation of shareholders during general meetings and other dialogues to allow shareholders to communicate their views on various matters affecting the company.

The Company informs the shareholders promptly of all major developments via SGXNET and the Group's corporate website http://www.takajewelleryholdings.com. The Company does not have a dedicated investor relations team.

The Company is committed to treating all shareholders fairly and equitably and to keep all its shareholders and other stakeholders informed of its corporate activities which would be likely to materially affect the price or value of its shares, on a timely basis.

Shareholders are informed of general meetings through notices published in the newspaper and the Company's announcements and press releases via SGXNET as well as through reports/ circulars sent to all Shareholders. All Shareholders are entitled to attend the general meetings and are afforded the opportunity to participate effectively in and vote at these general meetings.

Provision 11.5 of the 2018 Code:

Minutes of general meetings are published on the Company's corporate website as soon as practicable

Provision 11.6 of the 2018 Code:

Dividend policy

PRINCIPLE 12: ENGAGEMENT WITH SHAREHOLDERS

Provision 12.1 of the 2018 Code:

Company provides avenues for communication between the Board and shareholders and discloses steps taken to solicit and understand the views of shareholders General meetings are still the principal forum for dialogue with Shareholders. To promote a better understanding of Shareholders' views, the Board encourages Shareholders to participate during the Company's general meetings. At these meetings, Shareholders are able to engage the Board and the management on the Group's business activities, financial performance and other business-related matters. The Company could also gather views and address Shareholders' concerns at general meetings. The Company is open to meetings with investors and analysts, and in conducting such meetings, is mindful to ensure fair disclosure. In addition, the Company has engaged August Consulting Pte Ltd to address any queries that the investors, analysts, press or public might have on the Company's affairs.

The Company has in place an investor relations policy, posted on its corporate website, http://www.takajewelleryholdings.com, to promote regular, effective and fair communication. The Company's investor relations website is a key resource of information for the investment community. It contains comprehensive information on the Company, including the Group's corporate announcements, news releases, annual reports and corporate information.

MANAGING STAKEHOLDERS RELATIONSHIPS

The Board adopts an inclusive approach by considering and balancing the needs and interests of material stakeholders, as part of its overall responsibility to ensure that the best interests of the company are served

The Company takes pride in meeting and exceeding the expectations of the stakeholders. The engagement with material stakeholder groups, including key areas of focus and engagement channels, are disclosed in the Sustainability Report.

Stakeholders who wish to know more about the Group and the business and governance practices can visit the Company's website at http://www.takajewelleryholdings.com. The website includes an investor relations section containing the Company's financial highlights, annual report, corporate announcements, whistle-blowing policy and investor relations policy.

DEALINGS IN SECURITIES

The Group has adopted policies in line with the requirements of Rule 1204(19) of the Catalist Rules on dealings in the Company's securities. The policies have been made known to Directors, Executive Officers and any other persons as determined by the Management who may possess unpublished material price-sensitive information of the Group.

The Company prohibits its officers from dealing in the Company's shares on short-term considerations or when they are in possession of unpublished price-sensitive information. The Company, its Directors and officers are not allowed to deal in the Company's shares during the periods commencing one month before the Company's half year and full year financial statements, as the case may be, and ending on the date of the announcement of the relevant financial results.

The Company, Directors and employees of the Company are also advised to observe insider trading laws at all times. Directors are required to report all dealings to the company secretaries.

Provisions 12.2 and 12.3 of the 2018 Code:

Company has in place an investor relations policy; Investor relations policy sets out mechanism of communication between the shareholders and the Company

PRINCIPLE 13: ENGAGEMENT WITH STAKEHOLDERS

Provisions 13.1 and 13.2 of the 2018 Code:

Engagement with material stakeholder groups

Provision 13.3 of the 2018 Code:

Corporate website to engage stakeholders

INTERESTED PERSON TRANSACTIONS ("IPTs")

The Group has established internal control policies to ensure that transactions with interested persons are properly reviewed and approved, and are conducted at an arm's length commercial terms basis. Any Director, MD and/or controlling Shareholder who is interested in a transaction will abstain and refrain from deliberating, discussing, making recommendations and approving the transaction.

The Group does not have a general mandate from Shareholders for interested person transactions pursuant to Rule 920 of the Catalist Rules.

There were no other interested person transactions of value more than S\$100,000 and above in FY2023.

MATERIAL CONTRACTS

There were no material contracts entered into by the Group involving the interests of the MD, any Director or controlling shareholder, who are either still subsisting at end of FY2023 or if not then subsisting, entered into since the end of the previous financial year.

NON-SPONSOR FEES

No non-sponsor fees were paid/payable to the Company's sponsor, PrimePartners Corporate Finance Pte. Ltd. for FY2023.

USE OF IPO PROCEEDS

There are no outstanding proceeds raised from IPO or any offerings pursuant to Chapter 8 of the Catalist Rules.

SUSTAINABILITY REPORTING

Sustainability Report for the FY2023 is published together with the Annual Report. Crowe Horwath First Trust Risk Advisory conducted an internal control review of the sustainability reporting process during the FY2023 for Taka Jewellery Holding Limited, with a primary focus on the data collection process.

Name of Proposed Director	Dr. Tan Kia King	Young Sau Kwan Joanna	Kuan Cheng Tuck
Date of proposed appointment	25 October 2023	25 October 2023	25 October 2023
Date of last re-appointment	N.A.	N.A.	N.A.
Age	56	79	51
Country of principal residence	Singapore	Singapore	Singapore
The Board's comments on this appointment (including rationale, selection criteria, board diversity considerations, and the search and nomination process)	The Board of Directors (the " Board "), having considered the recommendation of the Nominating Committee and having assessed Dr. Tan Kia King's qualifications and working experience, is of the view that Dr. Tan Kia King has the requisite experience to assume the responsibilities as Independent Director of the Company.	The Board of Directors (the " Board "), having considered the recommendation of the Nominating Committee and having assessed Ms. Young Sau Kwan Joanna's qualifications and working experience, is of the view that Ms. Young Sau Kwan Joanna has the requisite experience to assume the responsibilities as Independent Director of the Company.	The Board of Directors (the " Board "), having considered the recommendation of the Nominating Committee and having assessed Mr. Kuan Cheng Tuck's qualifications and working experience, is of the view that Mr. Kuan Cheng Tuck has the requisite experience to assume the responsibilities as Independent Director of the Company.
	Accordingly, the Board recommends the appointment of Dr. Tan Kia King as Independent Director of the Company (" Appointment "). His Appointment will be subject to the approval of shareholders by way of a resolution to be tabled at the forthcoming annual general meeting to be convened on 25 October 2023.	Accordingly, the Board recommends the appointment of Ms. Young Sau Kwan Joanna as Independent Director of the Company (" Appointment "). Her Appointment will be subject to the approval of shareholders by way of a resolution to be tabled at the forthcoming annual general meeting to be convened on 25 October 2023.	Accordingly, the Board recommends the appointment of Mr. Kuan Cheng Tuck as Independent Director of the Company (" Appointment "). His Appointment will be subject to the approval of shareholders by way of a resolution to be tabled at the forthcoming annual general meeting to be convened on 25 October 2023.
Whether appointment is executive, and if so, the area of responsibility	Non-Executive	Non-Executive	Non-Executive
Job title (e.g. Lead ID, AC Chairman, AC Member etc.)	Independent Director, Chairman of the Board, Chairman of Remuneration Committee and Member of Audit Committee and Nominating Committee	Independent Director, Chairman of Nominating Committee and Member of Audit Committee and Remuneration Committee	Independent Director, Chairman of Audit Committee and Member of Nominating Committee and Remuneration Committee

Name of Proposed Director	Dr. Tan Kia King	Young Sau Kwan Joanna	Kuan Cheng Tuck
Professional memberships/ qualifications	Bachelor of Medicine and Bachelor of Surgery (MBBS) from National University of Singapore	Fellow Life Member of The Institute of Singapore Chartered Accountants Fellow Member of CPA Australia Accredited Tax Practitioner of the Singapore Chartered Tax Professionals	Master of Laws (Corporate and Financial Services Law) - National University of Singapore Bachelor of Laws - University of London, UK Bachelor of Accountancy - Nanyang Technological University, Singapore Advocate and Solicitor - Singapore Member of Institute of Singapore Chartered Accountants Fellow member of the Association of Chartered Certified Accountants, UK Member of the Singapore Institute of Directors
Any relationship (including immediate family relationships) with any existing director, existing executive officer, the issuer and/or substantial shareholder of the listed issuer or of any of its principal subsidiaries	None	None	None
Conflict of interest (including any competing business)	None	None	None
Undertaking submitted to the listed issuer in the form of Appendix 7H (Listing Rule 720(1)	Yes	Yes	Yes
Whether the appointment has changed from non-executive to executive. If so, please state the area of responsibility	No	No	No
Working experience and occupation(s) during the past 10 years	July 2003 to Present – Clinical Associates Medical Centre, Clinical Medical Doctor	2010 to Present - J. S. K. Young & Co., Senior Partner 2011 to Present - JSKY & Associates Pte. Ltd., Director 1972 to 2015 - Chinese Women's Association, Honorary Auditor	2004 to Present - KCT Consulting Pte. Ltd., Director
Shareholding interest in the listed issuer and its subsidiaries	No	No	No

Name of Proposed Director	Dr. Tan Kia King	Young Sau Kwan Joanna	Kuan Cheng Tuck
Shareholding details	N.A.	N.A.	N.A.
Other Principal Commitments	^{#1} Including Directorships		
Past (for the last 5 years)	Sengkang West Citizens Consultative Committee, Vice Chairman Sengkang West Citizens Consultative Committee, Chairman	Chuan Hup Holdings Ltd PCI Limited	Green Build Technology Limited CW Group Holdings Limited
Present	Hyphens Pharma International Ltd DocMed Technology Pte. Ltd. Hyphen Pharma Pte Ltd Ocean Health Pte Ltd LTT Investments Pte. Ltd. Pan-Malayan Pharmaceuticals Pte Ltd. Sengkang North Grassroots Organisation, Advisor Volunteer in Grassroot Organization	NIL	CNMC Goldmine Holdings Limited Kori Holdings Limited Karin Technology Holdings Limited Kreston Consulting Pte. Ltd. Tahua Realty Sdn. Bhd. Konifer Realty Sdn. Bhd.
Information Required Pursua	nt to Listing Rule 704(6)]]
(a) Whether at any time during the last 10 years, an application or a petition under any bankruptcy law of any jurisdiction was filed against him or against a partnership of which he was a partner at the time when he was a partner or at any time within 2 years from the date he ceased to be a partner?	No	No	No

Name of Proposed Director		Dr. Tan Kia King	Young Sau Kwan Joanna	Kuan Cheng Tuck	
(b)	Whether at any time during the last 10 years, an application or a petition under any law of any jurisdiction was filed against an entity (not being a partnership) of which he was a director or an equivalent person or a key executive, at the time when he was a director or an equivalent person or a key executive of that entity or at any time within 2 years from the date he ceased to be a director or an equivalent person or a key executive of that entity, for the winding up or dissolution of that entity or, where that entity is the trustee of a business trust, that business trust, on the ground of insolvency?	No	No	Yes He was a former independent non- executive director (" INED ") of CW Group Holdings Limited (" CWGHL "), a company listed on the Hong Kong Stock Exchange. In or around June 2018, a petition by a creditor of CWGHL was presented to the Grand Court of Cayman Islands for CWGHL to be wound up on the grounds that the company is unable to pay its debt and for the appointment of provisional liquidators to the company. CWGHL was placed into provisional liquidation in or around August 2018. He resigned as an INED of CWGHL on 9 November 2018.	
(c)	Whether there is any unsatisfied judgment against him?	No	No	No	
(d)	Whether he has ever been convicted of any o ff ence, in Singapore or elsewhere, involving fraud or dishonesty which is punishable with imprisonment, or has been the subject of any criminal proceedings (including any pending criminal proceedings of which he is aware) for such purpose?	No	No	No	
(e)	Whether he has ever been convicted of any offence, in Singapore or elsewhere, involving a breach of any law or regulatory requirement that relates to the securities or futures industry in Singapore or elsewhere, or has been the subject of any criminal proceedings (including any pending criminal proceedings of which he is aware) for such breach?	No	No	No	

Name of Proposed Director		Dr. Tan Kia King Young Sau Kwan Joanna		Kuan Cheng Tuck	
(f)	Whether at any time during the last 10 years, judgment has been entered against him in any civil proceedings in Singapore or elsewhere involving a breach of any law or regulatory requirement that relates to the securities or futures industry in Singapore or elsewhere, or a finding of fraud, misrepresentation or dishonesty on his part, or he has been the subject of any civil proceedings (including any pending civil proceedings of which he is aware) involving an allegation of fraud, misrepresentation or dishonesty on his part?	No	No	No	
(g)	Whether he has ever been convicted in Singapore or elsewhere of any offence in connection with the formation or management of any entity or business trust?	No	No	No	
(h)	Whether he has ever been disqualified from acting as a director or an equivalent person of any entity (including the trustee of a business trust), or from taking part directly or indirectly in the management of any entity or business trust?	No	No	No	
(i)	Whether he has ever been the subject of any order, judgment or ruling of any court, tribunal or governmental body, permanently or temporarily enjoining him from engaging in any type of business practice or activity?	No	No	No	

Name of Proposed Director		Dr. Tan Kia King	Young Sau Kwan Joanna	Kuan Cheng Tuck
(j)	Whether he has ever, to hi elsewhere, of the affairs of:-	s knowledge, been concerned with the management or conduct, in Singapore or		
	 any corporation which has been investigated for a breach of any law or regulatory requirement governing corporations in Singapore or elsewhere; or 	No	No	No
	 (ii) any entity (not being a corporation) which has been investigated for a breach of any law or regulatory requirement governing such entities in Singapore or elsewhere; or 	No	No	No
	(iii) any business trust which has been investigated for a breach of any law or regulatory requirement governing business trusts in Singapore or elsewhere; or	No	No	No
	(iv) any entity or business trust which has been investigated for a breach of any law or regulatory requirement that relates to the securities or futures industry in Singapore or elsewhere, in connection with any matter occurring or arising during that period when he was so concerned with the entity or business trust?	No	No	No
(k)	Whether he has been the subject of any current or past investigation or disciplinary proceedings, or has been reprimanded or issued any warning, by the Monetary Authority of Singapore or any other regulatory authority, exchange, professional body or government agency, whether in Singapore or elsewhere?	No	No	No

Name of Proposed Director	Dr. Tan Kia King	Young Sau Kwan Joanna	Kuan Cheng Tuck		
Disclosure Applicable to the Appointment of Director Only					
Any prior experience as a director of an issuer	of an issuer		Yes		
listed on the Exchange? If Yes, please provide details	2017 to Present - Hyphens Pharma International Ltd, Non-Executive Director	2003 to 2018 – Chuan Hup Holdings Ltd, Independent Director	Green Build Technology Limited, Independent Director		
of prior experience. If No, please state if the director has attended or will be attending training on the roles and responsibilities of a director of a listed issuer as prescribed by the Exchange Please provide details of relevant experience and the nominating committee's reasons for not requiring the director to undergo training as prescribed by the Exchange (if applicable)	rior experience. b, please state if the ctor has attended or will ttending training on the s and responsibilities of a ctor of a listed issuer as cribed by the Exchange se provide details of vant experience and the hinating committee's ons for not requiring director to undergo hing as prescribed by the		CNMC Goldmine Holdings Limited, Independent Director Kori Holdings Limited, Independent Director Karin Technology Holdings Limited, Independent Director		
Notes:					
 Include all commitments which involve significant time commitment such as full-time occupation, consultancy work, committee work, non-listed company board representations and directorships and involvement in non-profit organisations. Where a director sits on the boards of non- active related corporations, those appointments should not normally be considered principal commitments 					
N.A. – Not Applicable					

The Directors are pleased to present their statement to the members together with the audited consolidated financial statements of Taka Jewellery Holdings Limited (the **"Company**") and its subsidiaries (collectively, the **"Group**") and the balance sheets and statements of changes in equity of the Company for the financial year ended 30 June 2023.

Opinion of the Directors

In the opinion of the Directors,

- (i) the consolidated financial statements of the Group and the balance sheet and statement of changes in equity of the Company are drawn up so as to give a true and fair view of the financial position of the Group and of the Company as at 30 June 2023 and the financial performance, changes in equity and cash flows of the Group and changes in equity of the Company for the year ended on that date; and
- (ii) at the date of this statement there are reasonable grounds to believe that the Company will be able to pay its debts as and when they fall due.

Directors

The Directors of the Company in office at the date of this statement are:

Teo Boon Leng Ang Kah Leong Goh Yeow Tin Lu King Seng Chua Kern

Arrangements to enable Directors to acquire shares and debentures

Neither at the end of nor at any time during the financial year was the Company a party to any arrangement whose objects are, or one of whose objects is, to enable the Directors of the Company to acquire benefits by means of the acquisition of shares or debentures of the Company or any other body corporate.

Directors' interests in shares and debentures

The following Directors of the Company, who held office at the end of the financial year, had, according to the register of Directors' shareholdings required to be kept under Section 164 of the Companies Act 1967 (the "Act"), an interest in shares of the Company, as stated below:

	Held in the name of the Director		Deemed interest	
Name of Director	At the beginning of the year	At the end of the year	At the beginning of the year	At the end of the year
Ordinary shares of the Company				
Teo Boon Leng	171,359,753	171,359,753	_	_
Ang Kah Leong	157,884,355	157,884,355	-	-

By virtue of Section 7 of the Companies Act 1967, the above Directors are deemed to have an interest in all the shares held by the Company and its subsidiaries.

There was no change in any of the above-mentioned interests in the Company between the end of the financial year and 21 July 2023.

Directors' interests in shares and debentures (cont'd)

Except as disclosed in this report, no Director who held office at the end of the financial year had interests in shares, share options, warrants or debentures of the Company, or of related corporations, either at the beginning of the financial year or at the end of the financial year.

Options

No options were granted by the Company to any persons to take up unissued shares of the Company.

No shares have been issued during the financial year by virtue of any exercise of option to take up unissued shares of the Company.

There were no unissued shares of the Company under option at the end of the financial year.

Auditor

Ernst & Young LLP have expressed their willingness to accept re-appointment as auditor.

On behalf of the Board of Directors:

Ang Kah Leong Director

Teo Boon Leng Director

Singapore

27 September 2023

Independent Auditor's Report

To the Members of Taka Jewellery Holdings Limited

Report on the Audit of the Financial Statements

Opinion

We have audited the financial statements of Taka Jewellery Holdings Limited (the "Company") and its subsidiaries (collectively, the "Group"), which comprise the balance sheets of the Group and the Company as at 30 June 2023, the statements of changes in equity of the Group and the Company and the consolidated statement of comprehensive income and consolidated cash flow statement of the Group for the year then ended, and notes to the financial statements, including a summary of significant accounting policies.

In our opinion, the accompanying consolidated financial statements of the Group, the balance sheet and the statement of changes in equity of the Company are properly drawn up in accordance with the provisions of the Companies Act 1967 (the "Act") and Singapore Financial Reporting Standards (International) ("**SFRS(I)**") so as to give a true and fair view of the consolidated financial position of the Group and the financial position of the Company as at 30 June 2023 and of the consolidated financial performance, consolidated changes in equity and consolidated cash flows of the Group and changes in equity of the Company for the year ended on that date.

Basis for Opinion

We conducted our audit in accordance with Singapore Standards on Auditing ("SSAs"). Our responsibilities under those standards are further described in the *Auditor's Responsibilities for the Audit of the Financial Statements* section of our report. We are independent of the Group in accordance with the Accounting and Corporate Regulatory Authority ("ACRA") *Code of Professional Conduct and Ethics for Public Accountants and Accounting Entities* ("ACRA Code") together with the ethical requirements that are relevant to our audit of the financial statements in Singapore, and we have fulfilled our other ethical responsibilities in accordance with these requirements and the ACRA Code. We believe that the audit evidence we have obtained is sufficient and appropriate to provide a basis for our opinion.

Key Audit Matters

Key audit matters are those matters that, in our professional judgement, were of most significance in our audit of the financial statements of the current period. These matters were addressed in the context of our audit of the financial statements as a whole and in forming our opinion thereon, and we do not provide a separate opinion on these matters. For each matter below, our description of how our audit addressed the matter is provided in that context.

We have fulfilled our responsibilities described in the *Auditor's responsibilities for the Audit of the Financial Statements* section of our report, including in relation to these matters. Accordingly, our audit included the performance of procedures designed to respond to our assessment of the risks of material misstatement of the financial statements. The results of our audit procedures, including the procedures performed to address the matters below, provide the basis for our audit opinion on the accompanying financial statements.

Allowance for impairment of trade receivables from the Group's wholesale and exhibitions jewellery business

The Group's trade receivables from wholesale and exhibitions jewellery business are significant to the Group and they represent 8% of the Group's total assets as at year end.

The Group applies the simplified approach in calculating expected credit losses ("**ECLs**") in accordance with SFRS(I) 9 *Financial Instruments* and recognises loss allowance based on lifetime expected losses at each reporting date. Trade receivables that are credit impaired are assessed for impairment by making debtor-specific assessment.

The Group uses a provision matrix to estimate the allowance for ECLs on trade receivables from wholesale and exhibitions jewellery sales. The key assumptions used in the ECLs model relate to the collectability of trade receivables and historical observed default rates. A considerable amount of judgment is required in deriving these key inputs, and includes reviewing the current creditworthiness and past collection history of the debtors, as well as considering forward-looking economic information. As such, we determined this is a key audit matter.

Independent Auditor's Report

To the Members of Taka Jewellery Holdings Limited

Key Audit Matters (cont'd)

Allowance for impairment of trade receivables from the Group's jewellery business (cont'd)

As part of our audit, we tested the reasonableness of the key inputs and assumptions used by the Group in the ECLs model which is largely dependent on the Group's evaluation of collectability, analysis of historical write-offs and credit losses, and aging analysis of trade receivables. We reviewed the process and tested the key parameters relating to the aging data and forward-looking economic factors used in the ECL model by considering the market prices of gold and diamond to gauge their demand and the GDP forecast of the country in which the key customers are operating in. We checked the arithmetic accuracy of the allowance rates used. We reviewed the Group's credit control procedures in respect of monitoring and managing the credit risk of trade receivables. We requested trade receivables confirmations for major debtors and performed procedures to obtain evidence of receipts from the debtors subsequent to the balance sheet date, reviewed the debtors' past payment trends and the Group's assessment of debts with significant increase in credit risk since initial recognition.

Where specific impairments have been made, we considered the impairment indicators, assumptions made by management in their assessment of the recoverability of the outstanding receivables which include, the probability of the collection.

We also assessed the adequacy of the disclosures related to the Group's trade receivables in Note 16 to the financial statements.

Valuation and existence of inventories

As of 30 June 2023, the Group's total inventories amounted to \$105,009,000. The Group's inventories comprise raw materials and finished goods of jewellery products. Included in the raw materials and finished goods are gold, loose diamonds and jewellery pieces.

We focused on inventories as their carrying amounts are material to the financial statements and there is a high inherent risk of theft and pilferage in jewellery business. In addition, the determination of allowance for slow moving inventories involves a high level of management judgment and estimation uncertainty associated with the market and economic conditions prevailing at the reporting date, where the appropriate amount of allowance is determined by considering the age of inventories, market prices for gold, expected and current demand and rework costs. Accordingly, we identified this as a key audit matter.

We obtained an understanding of the Group's internal controls with respect to physical safeguards over inventories. We attended and observed management's year-end inventory counts at the warehouses and selected outlets, test counted and traced the test results to management's records on a sample basis.

With respect to slow moving inventories, we reviewed management's assessment and evaluated the adequacy of allowance made for slow moving inventories. In addition, we have obtained the inventory sales during and subsequent to the financial year ended and analysed the gross profit margin as part of our assessment for stock obsolescence test. We performed a review of the inventory aging analysis and recomputed management's calculation of inventory turnover days. We also reviewed on a sample basis, management's assessment of the net realisable value of these inventories by comparing them against market value at year end and sales price during the year and subsequent to year end.

We also assessed the adequacy of the disclosures related to the Group's inventories in Note 15 to the financial statements.

Other Information

Management is responsible for the other information. The other information comprises the information included in the annual report, but does not include the financial statements and our auditor's report thereon.

Our opinion on the financial statements does not cover the other information and we do not express any form of assurance conclusion thereon.

Independent Auditor's Report

To the Members of Taka Jewellery Holdings Limited

Other Information (cont'd)

In connection with our audit of the financial statements, our responsibility is to read the other information and, in doing so, consider whether the other information is materially inconsistent with the financial statements or our knowledge obtained in the audit or otherwise appears to be materially misstated. If, based on the work we have performed, we conclude that there is a material misstatement of this other information, we are required to report that fact. We have nothing to report in this regard.

Responsibilities of Management and Directors for the Financial Statements

Management is responsible for the preparation of financial statements that give a true and fair view in accordance with the provisions of the Act and SFRS(I), and for devising and maintaining a system of internal accounting controls sufficient to provide a reasonable assurance that assets are safeguarded against loss from unauthorised use or disposition; and transactions are properly authorised and that they are recorded as necessary to permit the preparation of true and fair financial statements and to maintain accountability of assets.

In preparing the financial statements, management is responsible for assessing the Group's ability to continue as a going concern, disclosing, as applicable, matters related to going concern and using the going concern basis of accounting unless management either intends to liquidate the Group or to cease operations, or has no realistic alternative but to do so.

The Directors' responsibilities include overseeing the Group's financial reporting process.

Auditor's Responsibilities for the Audit of the Financial Statements

Our objectives are to obtain reasonable assurance about whether the financial statements as a whole are free from material misstatement, whether due to fraud or error, and to issue an auditor's report that includes our opinion. Reasonable assurance is a high level of assurance, but is not a guarantee that an audit conducted in accordance with SSAs will always detect a material misstatement when it exists. Misstatements can arise from fraud or error and are considered material if, individually or in the aggregate, they could reasonably be expected to influence the economic decisions of users taken on the basis of these financial statements.

As part of an audit in accordance with SSAs, we exercise professional judgement and maintain professional scepticism throughout the audit. We also:

- Identify and assess the risks of material misstatement of the financial statements, whether due to fraud or error, design and perform audit procedures responsive to those risks, and obtain audit evidence that is sufficient and appropriate to provide a basis for our opinion. The risk of not detecting a material misstatement resulting from fraud is higher than for one resulting from error, as fraud may involve collusion, forgery, intentional omissions, misrepresentations, or the override of internal control.
- Obtain an understanding of internal control relevant to the audit in order to design audit procedures that are appropriate in the circumstances, but not for the purpose of expressing an opinion on the effectiveness of the Group's internal control.
- Evaluate the appropriateness of accounting policies used and the reasonableness of accounting estimates and related disclosures made by management.
- Conclude on the appropriateness of management's use of the going concern basis of accounting and, based on the audit evidence obtained, whether a material uncertainty exists related to events or conditions that may cast significant doubt on the Group's ability to continue as a going concern. If we conclude that a material uncertainty exists, we are required to draw attention in our auditor's report to the related disclosures in the financial statements or, if such disclosures are inadequate, to modify our opinion. Our conclusions are based on the audit evidence obtained up to the date of our auditor's report. However, future events or conditions may cause the Group to cease to continue as a going concern.

Independent Auditor's Report

To the Members of Taka Jewellery Holdings Limited

Auditor's Responsibilities for the Audit of the Financial Statements (cont'd)

- Evaluate the overall presentation, structure and content of the financial statements, including the disclosures, and whether the financial statements represent the underlying transactions and events in a manner that achieves fair presentation.
- Obtain sufficient appropriate audit evidence regarding the financial information of the entities or business activities within the Group to express an opinion on the consolidated financial statements. We are responsible for the direction, supervision and performance of the group audit. We remain solely responsible for our audit opinion.

We communicate with the Directors regarding, among other matters, the planned scope and timing of the audit and significant audit findings, including any significant deficiencies in internal control that we identify during our audit.

We also provide the Directors with a statement that we have complied with relevant ethical requirements regarding independence, and to communicate with them all relationships and other matters that may reasonably be thought to bear on our independence, and where applicable, related safeguards.

From the matters communicated with the Directors, we determine those matters that were of most significance in the audit of the financial statements of the current period and are therefore the key audit matters. We describe these matters in our auditor's report unless law or regulation precludes public disclosure about the matter or when, in extremely rare circumstances, we determine that a matter should not be communicated in our report because the adverse consequences of doing so would reasonably be expected to outweigh the public interest benefits of such communication.

Report on Other Legal and Regulatory Requirements

In our opinion, the accounting and other records required by the Act to be kept by the Company and by those subsidiary corporations incorporated in Singapore of which we are the auditors have been properly kept in accordance with the provisions of the Act.

The engagement partner on the audit resulting in this independent auditor's report is Ng Boon Heng.

Ernst & Young LLP Public Accountants and Chartered Accountants Singapore

27 September 2023

Consolidated Statement of Comprehensive Income

For the financial year ended 30 June 2023

		Gro	up
	Note	2023 \$'000	2022 \$'000
Revenue	4	145,889	104,270
Cost of sales		(103,589)	(76,852)
Gross profit		42,300	27,418
Other operating income	5	541	1,858
Distribution costs		(22,055)	(15,640)
Administrative expenses		(7,130)	(5,678)
Other operating expenses		(447)	(161)
Impairment loss on trade receivables, net		(1,927)	(104)
Share of profit of associates		1,579	62
Finance costs	6	(2,034)	(718)
Profit before tax	7	10,827	7,037
Income tax expense	9	(1,926)	(1,160)
Profit after tax		8,901	5,877
Other comprehensive income Items that may be reclassified subsequently to profit or loss			
Foreign currency translation		(16)	15
Total comprehensive income		8,885	5,892
Profit after tax attributable to:			
Owners of the Company		9,001	5,880
Non-controlling interest		(100)	(3)
		8,901	5,877
Total comprehensive income attributable to:			
Owners of the Company		8,986	5,894
Non-controlling interest		(101)	(2)
		8,885	5,892
Earnings per share			
Basic and Diluted (cents)	10	1.61	1.05

Balance Sheets

As at 30 June 2023

	Group		Comp	Company		
	Note	2023	2022	2023	2022	
		\$'000	\$'000	\$'000	\$'000	
ASSETS						
Non-current assets						
Investment in subsidiaries	11	_	_	82,076	82,076	
Investment in associate	12	7,896	6,317	_	_	
Right of use assets	23	8,054	7,456	-	-	
Property, plant and equipment	13	9,320	8,668	-	-	
Trademarks	14	105	246	-	-	
Other receivables	16	664	495	_	-	
Deferred tax assets	21	200	453	_	-	
		26,239	23,635	82,076	82,076	
Current assets						
Inventories	15	105,009	83,172	-	-	
Trade and other receivables	16	51,786	52,696	13,644	12,971	
Prepayments		114	99	2	2	
Cash and bank balances	17	11,008	11,229	759	832	
		167,917	147,196	14,405	13,805	
Total assets		194,156	170,831	96,481	95,881	
LIABILITIES						
Current liabilities						
Loans and borrowings	18	24,290	21,053	-	-	
Bullion loans	19	3,728	_	-	-	
Trade and other payables	20	23,741	21,334	74	18	
Lease liabilities	23	3,483	2,986	_	-	
Income tax payable		1,864	1,109	_	_	
		57,106	46,482	74	18	
NET CURRENT ASSETS		110,811	100,714	14,331	13,787	
Non-current liabilities			100,711	1 1,33 1	13,707	
Loans and borrowings	18	13,311	9,844	_	_	
Lease liabilities	23	4,114	3,795	_	_	
Trade and other payables	20	132	170	_	_	
		17,557	13,809	_		
Total liabilities		74,663	60,291	74	18	
NET ASSETS		119,493	110,540	96,407	95,863	
Equity attributable to owners of the Company						
Share capital	24	96,719	96,719	96,719	96,719	
Merger reserve		(64,502)	(64,502)	-	_	
Treasury shares	25	(698)	(698)	(698)	(698)	
Translation reserve		718	733	_	_	
Retained earnings/ (accumulated losses)		87,256	78,255	386	(158)	
Equity attributable to owners					. /	
of the Company		119,493	110,507	96,407	95,863	
Non-controlling interest			33	-	-	
Total equity		119,493	110,540	96,407	95,863	

Statement of Changes in Equity

For the financial year ended 30 June 2023

	Share capital \$'000	Merger reserve \$'000	Treasury shares \$'000	Foreign currency translation reserve ⁽¹⁾ \$'000	Retained earnings \$'000	Non- controlling Interest \$'000	Total equity \$'000
Group							
Opening balance as at 1 July 2022	96,719	(64,502)	(698)	733	78,255	33	110,540
Profit for the year	-	-	-	-	9,001	(100)	8,901
Other comprehensive income							
Foreign currency translation	-	-	-	(15)	-	(1)	(16)
Total comprehensive income	-	-	-	(15)	9,001	(101)	8,885
Changes in ownership interests in subsidiaries							
Non-controlling interest arising on a business combination (Note 11) Loss from disposal of	-	-	-	-	-	1,218	1,218
non-controlling interest with change in control (Note 11)	-	-	-	-	-	(1,150)	(1,150)
Total changes in ownership interests in subsidiaries	-	_	-	-	-	68	68
Closing balance as at 30 June 2023	96,719	(64,502)	(698)	718	87,256	-	119,493
Opening balance as at 1 July 2021	96,719	(64,502)	(698)	719	72,375	35	104,648
Profit for the year	-	-	-	-	5,880	(3)	5,877
Other comprehensive income Foreign currency translation	-	-	-	14	-	1	15
Total comprehensive income	-	-	-	14	5,880	(2)	5,892
Closing balance as at 30 June 2022	96,719	(64,502)	(698)	733	78,255	33	110,540

(1) Foreign currency translation reserve

The foreign currency translation reserve is used to record exchange differences arising from the translation of the financial statements of the Group's foreign operations whose functional currencies are different from that of the Group's presentation currency as well as the share of foreign currency translation reserve of associate.

Statement of Changes in Equity

For the financial year ended 30 June 2023

	Share capital \$'000	Treasury shares \$'000	Retained earnings / (accumulated losses) \$'000	Total equity \$'000
Company Closing balance as at 1 July 2022	96,719	(698)	(158)	95,863
Profit for the year	-	(098)	544	544
Total comprehensive income	_	-	544	544
Closing balance as at 30 June 2023	96,719	(698)	386	96,407
Closing balance as at 1 July 2021	96,719	(698)	188	96,209
Loss for the year	-	-	(346)	(346)
Total comprehensive income	-	-	(346)	(346)
Closing balance as at 30 June 2022	96,719	(698)	(158)	95,863

Consolidated Cash Flow Statement

For the financial year ended 30 June 2023

2023 Stool2022 StoolCash flows from operating activitiesProfit before tax10.827Adjustments for:911Depreciation of roperty, plant and equipment911Depreciation of roperty, easests4,556Amortisation of trademarks141Interest expense2,034Share of profit of associates(1,579)Impairment loss on trade receivables, net1,927Fair value gain on bullion loars designated as financial liabilities at far value through profit or loss, net1164Gain on disposal of subsidiary(83)Gain on disposal of subsidiary(83)Unrealised exchange loss/(gain)165Operating cash flows before changes in working capital18,747Increase in inventories(21,998)Increase of property, plant and equipment (Note (iii)(27,22)Net cash flows (used in)/generated from operating activities(4,842)Proceeds from disposal of subsidiary (Note (iii)(27,22)Purchase of property, plant and equipment (Note (iii)(2,722)Purchase of property, plant and equipment (Note (iii)(1,62)Net cash inflow on acquisition of subsidiary (Note (ii))1		Gro	oup
Profit before tax10,8277,037Adjustments for:911896Depreciation of property, plant and equipment911896Depreciation of right of use assets4,5564,253Amotisation of trademarks141141Interest expense2,034718Share of profit of associates(1,579)(62)Impairment loss on trade receivables, net1,927104Fair value gain on bullion loans designated as financial liabilities at fair value through profit or loss, net(164)-Bad debt written off184141141Gain on disposal of subsidiary(83)-(30)Operating cash flows before changes in working capital18,74713,167(Increase) in inventories(2,1988)(11,480)(11,480)Increase in trade and other receivables and prepayments(1,270)911Increase in trade and other receivables and prepayments(1,890)3,277Interest paid(2,034)(718)(1148)Increase in trade and other receivables(18)(251)Interest paid(2,134)(718)(177)Interest paid(2,202)(296)(296)Proceeds from disposal of property, plant and equipment and right of use assets (Note (ii))(2,722)(296)Purchase of property, plant and equipment (Note (ii))(2,722)(296)Purchase of property, plant and equipment (Note 11)174-Net cash inflow on acquisition of subsidiary (Note 11)174- <td< th=""><th></th><th></th><th></th></td<>			
Adjustments for:NumeDepreciation of property, plant and equipment911896Depreciation of right of use assets4,5564,253Amortisation of trademarks141141Interest expense2,034718Share of profit of associates(1,579)(62)Impairment loss on trade receivables, net1,927104Fair value gain on bullion loans designated as financial184141Ilabilities at fair value through profit or loss, net164-Bad debt written off184141Gain on disposal of subsidiary(83)-Gain on disposal of property, plant and equipment and right of use assets (Note (II))1165(30)Operating cash flows before changes in working capital18,74713,167Increase junt rade and other receivables and prepayments(1,257)911Increase in inventories(21,998)(11,480)Increase in trade and other receivables and prepayments(1,890)3,277Interest paid(2,034)(718)(718)Income tax paid, net(918)(251)Net cash flows (used in)/generated from operating activities-Proceeds from disposal of subsidiary (Note 11)714Net cash inflow on acquisition of subsidiary (Note 11)714-Net cash inflow on disposal of subsidiary (Note 11)714-Net cash inflow on disposal of subsidiary (Note 11)714-Net cash inflow on disposal of subsidiary (Note 11)714-Net cash	Cash flows from operating activities		
Depreciation of property, plant and equipment911896Depreciation of right of use assets4,5564,253Amortisation of trademarks141141Interest expense2,034778Share of profit of associates(1,579)(62)Impairment loss on trade receivables, net1,927104Fair value gian on bullion loans designated as financial11liabilities at fair value through profit or loss, net(164)-Bad debt written off184141141Gain on disposal of property, plant and equipment and right of use assets (Note (ii))(172)(31)Unrealised exchange loss/(gain)165(30)0Operating cash flows before changes in working capital18,74713,167(Increase)/decrease in trade and other receivables and prepayments(1,257)911Increase in it rade and other receivables and prepayments(1,257)911Increase in trade and other payables2,618679Cash flows (used in)/generated from operations(1,890)3,277Interest paid(2,034)(718)Increase of property, plant and(2034)(718)Increase of property, plant and(2,034)(718)Increase of property, plant and(2,034)(718)Increase of from disposal of property, plant and(2,034)(718)Increase of property, plant and equipment (Note (iii))(2,722)(266)Purchase of property, plant and equipment (Note (iii))(2,722)(265)Net cash	Profit before tax	10,827	7,037
Depreciation of right of use assets4,5564,253Amortisation of trademarks141141Interest expense2,034718Share of profit of associates(1,579)(62)Impairment loss on trade receivables, net1,927104Fair value gain on bullion loans designated as financial1-Bad debt written off184141-Gain on disposal of subsidiary(83)-Gain on disposal of property, plant and equipment and right of use assets (Note (i))(172)(31)Unrealised exchange loss/(gain)165(30)Operating cash flows before changes in working capital18,74713,167(Increase)/decrease in trade and other receivables and prepayments(1,257)911Increase in inventories2,618679Cash flows (used in)/generated from operating activities(4,842)2,308Cash flows (used in)/generated from operating activities(4,842)2,308Proceeds from disposal of property, plant and equipment and right of use assets (Note (ii))316117Purchase of property, plant and equipment and right of use assets (Note (iii))316117Purchase of property, plant and equipment and right of use assets (Note (iii))316117Purchase of property, plant and equipment and right of use assets (Note (iii))316117Purchase of property, plant and equipment and right of use assets (Note (iii))316117Purchase of property, plant and equipment and right of use assets (Note (iii))316 <td>Adjustments for:</td> <td></td> <td></td>	Adjustments for:		
Amortisation of trademarks 141 141 Interest expense 2,034 718 Share of profit of associates (1,579) (62) Impairment loss on trade receivables, net 1,927 104 Fair value gain on bullion loans designated as financial 1 1 Iabilities at fair value through profit or loss, net (164) - Bad debt written off 184 141 Gain on disposal of subsidiary (83) - Gain on disposal of property, plant and equipment and right of use assets (Note (i)) (172) (31) Unrealised exchange loss/(gain) 165 (30) Increase in inventories (21,988) (11,480) Increase in inventories (21,988) (11,480) Increase in trade and other payables 2,618 679 Cash flows (used in/)generated from operating activities (2,034) (718) Income tax paid, net (918) (251) Net cash flows fund misposal of property, plant and equipment (Note (ii)) (2,722) (296) Purchase of motor vehicles under lease - (188)	Depreciation of property, plant and equipment	911	896
Interest expense2,034718Share of profit of associates(1,579)(62)Impairment loss on trade receivables, net1,927104Fair value gain on bullion loans designated as financial liabilities at fair value through profit or loss, net(164)-Bad debt written off184141Gain on disposal of subsidiary(83)-Gain on disposal of property, plant and equipment and right of use assets (Note (i))(172)(31)Unrealised exchange loss/(gain)165(30)Operating cash flows before changes in working capital18,74713,167(Increase)/decrease in trade and other receivables and prepayments(1,257)911Increase in inventories2,618679Cash flows (used in)/generated from operations(1,890)3,277Interest paid(2,034)(718)Increase from vigenerated from operating activities(4,842)2,308Proceeds from disposal of property, plant and equipment and right of use assets (Note (i))316117Purchase of property, plant and equipment (Note (iii))(2,722)(296)Purchase of property, plant and equipment (Note (iii))714-Net cash flows used in investing activities(1,518)(367)Cash flows no disposal of subsidiary (Note 11)714-Net cash inflow on acquisition of subsidiary (Note 11)714-Net cash flows used in investing activities(1,518)(367)Proceeds from blank borrowings(12,407)(11,948)Procee		4,556	4,253
Share of profit of associates(1,579)(62)Impairment loss on trade receivables, net1,927104Fair value gain on bullion loans designated as financial liabilities at fair value through profit or loss, net(164)-Bad debt written off184141Gain on disposal of subsidiary(83)-Gain on disposal of property, plant and equipment and right of use assets (Note (i))(172)(31)Unrealised exchange loss/(gain)165(30)Operating cash flows before changes in working capital18,74713,167(Increase)/decrease in trade and other receivables and prepayments(1,257)911Increase in inventories(2,1998)(11,480)Increase in trade and other payables2,618679Cash flows (used in)/generated from operations(1,890)3,277Interest paid(2034)(718)Income tax paid, net(918)(251)Net cash flows (used in)/generated from operating activities4,842)2,308Cash flows from investing activities316117Purchase of property, plant and equipment and right of use assets (Note (ii))316117Purchase of motor vehicles under lease-(188)Net cash inflow on acquisition of subsidiary (Note 11)174-Net cash inflow on disposal of subsidiary (Note 11)174-Net cash flows from financing activities(12,407)(11,948)Proceeds from bank borrowings22,5509,500Repayment of bank borrowings(3,439) <td>Amortisation of trademarks</td> <td>141</td> <td>141</td>	Amortisation of trademarks	141	141
Impairment loss on trade receivables, net1,927104Fair value gain on bullion loans designated as financial liabilities at fair value through profit or loss, net(164)-Bad debt written off184141Gain on disposal of subsidiary(83)-Gain on disposal of property, plant and equipment and right of use assets (Note (i))(172)(31)Unrealised exchange loss/(gain)165(30)Operating cash flows before changes in working capital18,74713,167(Increase)/decrease in trade and other receivables and prepayments(1,257)911Increase in inventories2,618679Cash flows (used in)/generated from operations(1,890)3,277Interest paid(2,034)(718)Income tax paid, net(918)(251)Net cash flows (used in)/generated from operating activities4,842)2,308Cash flows from disposal of property, plant and equipment and right of use assets (Note (ii))316117Purchase of property, plant and equipment (Note (ii))(2,722)(296)Purchase of motor vehicles under lease-(188)Net cash flows used in investing activities(1,518)(367)Cash flows used in investing activities(1,518)(367)Cash flows used in investing activities(2,50)9,500Repayment of bank borrowings(2,427)(11,948)Proceeds from bank borrowings(3,439)759Payment of pancing ontion of lease liabilities(4,426)(4,324) <tr <tr="">Net ca</tr>	•	2,034	718
Fair value gain on bullion loans designated as financial liabilities at fair value through profit or loss, net(164)-Bad debt written off184141Gain on disposal of subsidiary(83)-Gain on disposal of property, plant and equipment and right of use assets (Note (ii))(172)(31)Unrealised exchange loss/(gain)165(30)Operating cash flows before changes in working capital18,74713,167(Increase)/decrease in trade and other receivables and prepayments(1,257)911Increase in inventories(21,998)(11,480)Increase in trade and other payables2,618679Cash flows (used in)/generated from operations(1,890)3,277Interest paid(2,034)(718)Income tax paid, net(918)(251)Net cash flows (used in)/generated from operating activities(4,842)2,308Cash flows (used in)/generated from operating activities117Purchase of property, plant and equipment (Note (ii))316117Purchase of property, plant and equipment (Note (ii))316117114-Purchase of motor vehicles under lease-(188)Net cash inflow on acquisition of subsidiary (Note 11)174-Net cash flows used in investing activities(1,518)(367)Cash flows from financing activities(1,2407)(11,948)Proceeds from bank borrowings(12,407)(11,948)75999Proceeds from bank borrowings(3,439)7599Payment of phinci	•	(1,579)	(62)
liabilities at fair value through profit or loss, net(164)-Bad debt written off184141Gain on disposal of subsidiary(83)-Gain on disposal of property, plant and equipment and right of use assets (Note (i))(172)(31)Unrealised exchange loss/(gain)165(30)Operating cash flows before changes in working capital18,74713,167(Increase)/decrease in trade and other receivables and prepayments(1,257)911Increase in inventories(21,998)(11,480)Increase in trade and other payables2,618679Cash flows (used in)/generated from operations(1,890)3,277Interest paid(2,034)(718)Income tax paid, net(918)(251)Net cash flows (used in)/generated from operating activities(4,842)2,308Cash flows from investing activities-(188)Proceeds from disposal of property, plant and equipment and right of use assets (Note (i))316117Purchase of property, plant and equipment (Note (ii))2(2,722)(296)Purchase of property, plant and equipment (Note (ii))174-Net cash inflow on acquisition of subsidiary (Note 11)174-Net cash inflow on acquisition of subsidiary (Note 11)174-Net cash flows used in investing activities(1,518)(367)Cash flows from financing activities3,892-Proceeds from blank borrowings22,5509,500Repayment of bank borrowings3,892-<	•	1,927	104
Bad debt written off184141Gain on disposal of subsidiary(83)-Gain on disposal of property, plant and equipment and right of use assets (Note (i))(172)(31)Unrealised exchange loss/(gain)165(30)Operating cash flows before changes in working capital18,74713,167(Increase)/decrease in trade and other receivables and prepayments(1,257)911Increase in inventories(21,998)(11,480)Increase in trade and other payables2,618679Cash flows (used in)/generated from operations(1,890)3,277Interest paid(2,034)(718)Increase tax paid, net(918)(251)Net cash flows (used in)/generated from operating activities(4,842)2,308Cash flows from investing activities(2,178)117Proceeds from disposal of property, plant and equipment and right of use assets (Note (ii))316117Purchase of motor vehicles under lease-(188)Net cash inflow on acquisition of subsidiary (Note 11)714-Net cash inflow on disposal of subsidiary (Note 11)174-Net cash flows used in investing activities(1,518)(367)Cash flows from financing activities(1,518)(367)Cash flows used in investing activities(1,518)(367)			
Gain on disposal of subsidiary(83)-Gain on disposal of property, plant and equipment and right of use assets (Note (i))(172)(31)Unrealised exchange loss/(gain)165(30)Operating cash flows before changes in working capital18,74713,167(Increase)/decrease in trade and other receivables and prepayments(1,257)911Increase in inventories(21,998)(11,480)Increase in trade and other payables2,618679Cash flows (used in)/generated from operations(1,890)3,277Interest paid(2,034)(718)Income tax paid, net(918)(251)Net cash flows (used in)/generated from operating activities(4,842)2,308Cash flows (used in)/generated from operating activities(4,842)2,308Proceeds from disposal of property, plant and equipment and right of use assets (Note (i))316117Purchase of property, plant and equipment (Note (ii))(2,722)(296)Purchase of property, plant and equipment (Note (ii))174-Net cash inflow on acquisition of subsidiary (Note 11)174-Net cash inflow on disposal of subsidiary (Note 11)174-Net cash flows used in investing activities(1,2407)(11,948)Proceeds from bank borrowings22,5509,500Repayment of bank borrowings(3,439)759Payment of principal portion of lease liabilities(4,426)(4,324)New pledged fixed deposits with banks(97)(11) </td <td></td> <td></td> <td></td>			
Gain on disposal of property, plant and equipment and right of use assets (Note (ii))(172)(31)Unrealised exchange loss/(gain)165(30)Operating cash flows before changes in working capital18,74713,167(Increase)/decrease in trade and other receivables and prepayments(1,257)911Increase in inventories(21,998)(11,480)Increase in trade and other payables2,618679Cash flows (used in)/generated from operations(1,890)3,277Interest paid(2,034)(718)Income tax paid, net(918)(251)Net cash flows (used in)/generated from operating activities(4,842)2,308Cash flows from investing activities316117Purchase of property, plant and equipment (Note (ii))(2,722)(296)Purchase of notor vehicles under lease-(188)Net cash flows used in investing activities-(188)Net cash flows used in investing activities(1,518)(367)Cash flows from financing activities(1,518)(367)Cash flows from financing activities(1,407)(11,948)Proceeds from bank borrowings(2,25509,500Repayment of bank borrowings3,892-Cosed from bulion loans3,892-(Decrease)/increase in bills payables(3,439)759Payment of principal portion of lease liabilities(4,426)(4,324)New pledged fixed deposits with banks(97)(11)			141
Unrealised exchange loss/(gain)165(30)Operating cash flows before changes in working capital18,74713,167(Increase)/decrease in trade and other receivables and prepayments(1,257)911Increase in inventories(21,998)(11,480)Increase in trade and other payables2,618679Cash flows (used in)/generated from operations(1,890)3,277Interest paid(2,034)(718)Income tax paid, net(918)(251)Net cash flows (used in)/generated from operating activities(4,842)2,308Cash flows from investing activities(4,842)2,308Proceeds from disposal of property, plant and equipment and right of use assets (Note (ii))316117Purchase of motor vehicles under lease-(1188)Net cash flows used in investing activities-(188)Net cash flows used in investing activities(1,518)(367)Cash flows from financing activities(1,518)(367)Cash flows from financing activities(12,407)(11,948)Proceeds from bank borrowings3,892-Proceeds from bank borrowings3,892-Proceeds from bank borrowings3,892-Cash flows in bills payables(3,439)759Payment of principal portion of lease liabilities(4,426)(4,324)New pledged fixed deposits with banks(97)(11)			(21)
Operating cash flows before changes in working capital18,74713,167(Increase)/decrease in trade and other receivables and prepayments(1,257)911Increase in inventories(21,998)(11,480)Increase in trade and other payables2,618679Cash flows (used in)/generated from operations(1,890)3,277Interest paid(2,034)(718)Income tax paid, net(918)(251)Net cash flows (used in)/generated from operating activities(4,842)2,308Cash flows from investing activities(4,842)2,308Proceeds from disposal of property, plant and equipment and right of use assets (Note (ii))316117Purchase of property, plant and equipment (Note (ii))(2,722)(296)Purchase of motor vehicles under lease-(188)Net cash flows used in investing activities(1,518)(367)Cash flows from financing activities(1,518)(367)Cash flows from financing activities(1,2407)(11,948)Proceeds from bank borrowings22,5509,500Repayment of bank borrowings3,892-(Decrease)/increase in bills payables(3,439)759Payment of principal portion of lease liabilities(4,426)(4,324)New pledged fixed deposits with banks(97)(11)			
(Increase)/decrease in trade and other receivables and prepayments(1,257)911Increase in inventories(21,998)(11,480)Increase in trade and other payables2,618679Cash flows (used in)/generated from operations(1,890)3,277Interest paid(2,034)(718)Income tax paid, net(918)(251)Net cash flows (used in)/generated from operating activities(4,842)2,308Cash flows from investing activities(4,842)2,308Proceeds from disposal of property, plant and equipment and right of use assets (Note (ii))316117Purchase of property, plant and equipment (Note (ii))(2,722)(296)Purchase of motor vehicles under lease-(188)Net cash inflow on acquisition of subsidiary (Note 11)714-Net cash flows used in investing activities(1,518)(367)Cash flows from financing activities22,5509,500Proceeds from bank borrowings22,5509,500Repayment of bank borrowings3,892-Proceeds from bullion loans3,892-(Decrease)/increase in bills payables(3,439)759Payment of principal portion of lease liabilities(4,426)(4,324)New pledged fixed deposits with banks(97)(11)		105	(30)
Increase in inventories(21,998)(11,480)Increase in trade and other payables2,618679Cash flows (used in)/generated from operations(1,890)3,277Interest paid(2,034)(718)Income tax paid, net(918)(251)Net cash flows (used in)/generated from operating activities(4,842)2,308Cash flows from investing activities(4,842)2,308Proceeds from disposal of property, plant and equipment and right of use assets (Note (ii))316117Purchase of property, plant and equipment (Note (iii))(2,722)(296)Purchase of motor vehicles under lease-(188)Net cash inflow on acquisition of subsidiary (Note 11)714-Net cash flows used in investing activities(1,518)(367)Cash flows from financing activities(1,2,407)(11,948)Proceeds from bank borrowings22,5509,500Repayment of bank borrowings3,892-(Decrease)/increase in bills payables(3,439)759Payment of principal portion of lease liabilities(4,426)(4,324)New pledged fixed deposits with banks(97)(11)	Operating cash flows before changes in working capital	18,747	13,167
Increase in trade and other payables2,618679Cash flows (used in)/generated from operations(1,890)3,277Interest paid(2,034)(718)Income tax paid, net(918)(251)Net cash flows (used in)/generated from operating activities(4,842)2,308Cash flows from investing activities(4,842)2,308Proceeds from disposal of property, plant and equipment and right of use assets (Note (i))316117Purchase of property, plant and equipment (Note (ii))(2,722)(296)Purchase of motor vehicles under lease-(188)Net cash inflow on acquisition of subsidiary (Note 11)714-Net cash flows used in investing activities(1,518)(367)Cash flows from financing activities(1,518)(367)Cash flows from financing activities(12,407)(11,948)Proceeds from bank borrowings22,5509,500Repayment of bank borrowings3,892-(Decrease)/increase in bills payables(3,439)759Payment of principal portion of lease liabilities(4,426)(4,324)New pledged fixed deposits with banks(97)(11)	(Increase)/decrease in trade and other receivables and prepayments	(1,257)	911
Cash flows (used in)/generated from operations(1,890)3,277Interest paid(2,034)(718)Income tax paid, net(918)(251)Net cash flows (used in)/generated from operating activities(4,842)2,308Cash flows from investing activities(4,842)2,308Proceeds from disposal of property, plant and equipment and right of use assets (Note (i))316117Purchase of property, plant and equipment (Note (ii))(2,722)(296)Purchase of motor vehicles under lease-(188)Net cash inflow on acquisition of subsidiary (Note 11)714-Net cash flows used in investing activities(1,518)(367)Cash flows from financing activities(1,2407)(11,948)Proceeds from bank borrowings22,5509,500Repayment of bank borrowings3,892-(Decrease)/increase in bills payables(3,439)759Payment of principal portion of lease liabilities(4,426)(4,324)New pledged fixed deposits with banks(97)(11)	Increase in inventories	(21,998)	(11,480)
Interest paid(2,034)(718)Income tax paid, net(918)(251)Net cash flows (used in)/generated from operating activities(4,842)2,308Cash flows from investing activities(4,842)2,308Proceeds from disposal of property, plant and equipment and right of use assets (Note (i))316117Purchase of property, plant and equipment (Note (ii))(2,722)(296)Purchase of motor vehicles under lease-(188)Net cash inflow on acquisition of subsidiary (Note 11)714-Net cash flows used in investing activities(1,518)(367)Cash flows from financing activities(12,407)(11,948)Proceeds from bank borrowings22,5509,500Repayment of bank borrowings3,892-(Decrease)/increase in bills payables(3,439)759Payment of principal portion of lease liabilities(4,426)(4,324)New pledged fixed deposits with banks(97)(11)	Increase in trade and other payables	2,618	679
Income tax paid, net(918)(251)Net cash flows (used in)/generated from operating activities(4,842)2,308Cash flows from investing activities(4,842)2,308Proceeds from disposal of property, plant and equipment and right of use assets (Note (i))316117Purchase of property, plant and equipment (Note (ii))(2,722)(296)Purchase of motor vehicles under lease-(188)Net cash inflow on acquisition of subsidiary (Note 11)714-Net cash inflow on disposal of subsidiary (Note 11)174-Net cash flows from financing activities(1,518)(367)Cash flows from bank borrowings22,5509,500Repayment of bank borrowings3,892-Proceeds from bullion loans3,892-Cercease/increase in bills payables(3,439)759Payment of principal portion of lease liabilities(4,426)(4,324)New pledged fixed deposits with banks(97)(11)	Cash flows (used in)/generated from operations	(1,890)	3,277
Net cash flows (used in)/generated from operating activities(4,842)2,308Cash flows from investing activitiesProceeds from disposal of property, plant and equipment and right of use assets (Note (i))316117Purchase of property, plant and equipment (Note (ii))(2,722)(296)Purchase of motor vehicles under lease-(188)Net cash inflow on acquisition of subsidiary (Note 11)714-Net cash inflow on disposal of subsidiary (Note 11)174-Net cash flows used in investing activities(1,518)(367)Cash flows from financing activities(12,407)(11,948)Proceeds from bank borrowings22,5509,500Repayment of bank borrowings3,892-(Decrease)/increase in bills payables(3,439)759Payment of principal portion of lease liabilities(4,426)(4,324)New pledged fixed deposits with banks(97)(11)	Interest paid	(2,034)	(718)
Cash flows from investing activitiesProceeds from disposal of property, plant and equipment and right of use assets (Note (i))316117Purchase of property, plant and equipment (Note (ii))(2,722)(296)Purchase of motor vehicles under lease-(188)Net cash inflow on acquisition of subsidiary (Note 11)714-Net cash inflow on disposal of subsidiary (Note 11)174-Net cash flows used in investing activities(1,518)(367)Cash flows from financing activities22,5509,500Proceeds from bank borrowings22,5509,500Repayment of bank borrowings(12,407)(11,948)Proceeds from bullion loans3,892-(Decrease)/increase in bills payables(3,439)759Payment of principal portion of lease liabilities(4,426)(4,324)New pledged fixed deposits with banks(97)(11)	Income tax paid, net	(918)	(251)
Proceeds from disposal of property, plant and equipment and right of use assets (Note (i))316117Purchase of property, plant and equipment (Note (ii))(2,722)(296)Purchase of motor vehicles under lease-(188)Net cash inflow on acquisition of subsidiary (Note 11)714-Net cash inflow on disposal of subsidiary (Note 11)174-Net cash flows used in investing activities(1,518)(367)Cash flows from financing activitiesProceeds from bank borrowings22,5509,500Repayment of bank borrowings(12,407)(11,948)Proceeds from bullion loans3,892-(Decrease)/increase in bills payables(3,439)759Payment of principal portion of lease liabilities(4,426)(4,324)New pledged fixed deposits with banks(97)(11)	Net cash flows (used in)/generated from operating activities	(4,842)	2,308
Proceeds from disposal of property, plant and equipment and right of use assets (Note (i))316117Purchase of property, plant and equipment (Note (ii))(2,722)(296)Purchase of motor vehicles under lease-(188)Net cash inflow on acquisition of subsidiary (Note 11)714-Net cash inflow on disposal of subsidiary (Note 11)174-Net cash flows used in investing activities(1,518)(367)Cash flows from financing activitiesProceeds from bank borrowings22,5509,500Repayment of bank borrowings(12,407)(11,948)Proceeds from bullion loans3,892-(Decrease)/increase in bills payables(3,439)759Payment of principal portion of lease liabilities(4,426)(4,324)New pledged fixed deposits with banks(97)(11)	Cash flows from investing activities		
equipment and right of use assets (Note (i))316117Purchase of property, plant and equipment (Note (ii))(2,722)(296)Purchase of motor vehicles under lease-(188)Net cash inflow on acquisition of subsidiary (Note 11)714-Net cash inflow on disposal of subsidiary (Note 11)174-Net cash flows used in investing activities(1,518)(367)Cash flows from financing activities22,5509,500Proceeds from bank borrowings22,5509,500Repayment of bank borrowings(12,407)(11,948)Proceeds from bullion loans3,892-(Decrease)/increase in bills payables(3,439)759Payment of principal portion of lease liabilities(4,426)(4,324)New pledged fixed deposits with banks(97)(11)	-		
Purchase of motor vehicles under lease-(188)Net cash inflow on acquisition of subsidiary (Note 11)714-Net cash inflow on disposal of subsidiary (Note 11)174-Net cash flows used in investing activities(1,518)(367)Cash flows from financing activities22,5509,500Proceeds from bank borrowings22,5509,500Repayment of bank borrowings(12,407)(11,948)Proceeds from bullion loans3,892-(Decrease)/increase in bills payables(3,439)759Payment of principal portion of lease liabilities(4,426)(4,324)New pledged fixed deposits with banks(97)(11)		316	117
Net cash inflow on acquisition of subsidiary (Note 11)714-Net cash inflow on disposal of subsidiary (Note 11)174-Net cash flows used in investing activities(1,518)(367)Cash flows from financing activities22,5509,500Proceeds from bank borrowings22,5509,500Repayment of bank borrowings(12,407)(11,948)Proceeds from bullion loans3,892-(Decrease)/increase in bills payables(3,439)759Payment of principal portion of lease liabilities(4,426)(4,324)New pledged fixed deposits with banks(97)(11)	Purchase of property, plant and equipment (Note (ii))	(2,722)	(296)
Net cash inflow on disposal of subsidiary (Note 11)174-Net cash flows used in investing activities(1,518)(367)Cash flows from financing activities22,5509,500Proceeds from bank borrowings22,5509,500Repayment of bank borrowings(12,407)(11,948)Proceeds from bullion loans3,892-(Decrease)/increase in bills payables(3,439)759Payment of principal portion of lease liabilities(4,426)(4,324)New pledged fixed deposits with banks(97)(11)	Purchase of motor vehicles under lease	-	(188)
Net cash flows used in investing activities(1,518)(367)Cash flows from financing activities22,5509,500Proceeds from bank borrowings22,5509,500Repayment of bank borrowings(12,407)(11,948)Proceeds from bullion loans3,892-(Decrease)/increase in bills payables(3,439)759Payment of principal portion of lease liabilities(4,426)(4,324)New pledged fixed deposits with banks(97)(11)	Net cash inflow on acquisition of subsidiary (Note 11)	714	-
Cash flows from financing activitiesProceeds from bank borrowings22,5509,500Repayment of bank borrowings(12,407)(11,948)Proceeds from bullion loans3,892-(Decrease)/increase in bills payables(3,439)759Payment of principal portion of lease liabilities(4,426)(4,324)New pledged fixed deposits with banks(97)(11)	Net cash inflow on disposal of subsidiary (Note 11)	174	-
Proceeds from bank borrowings22,5509,500Repayment of bank borrowings(12,407)(11,948)Proceeds from bullion loans3,892-(Decrease)/increase in bills payables(3,439)759Payment of principal portion of lease liabilities(4,426)(4,324)New pledged fixed deposits with banks(97)(11)	Net cash flows used in investing activities	(1,518)	(367)
Proceeds from bank borrowings22,5509,500Repayment of bank borrowings(12,407)(11,948)Proceeds from bullion loans3,892-(Decrease)/increase in bills payables(3,439)759Payment of principal portion of lease liabilities(4,426)(4,324)New pledged fixed deposits with banks(97)(11)	Cash flows from financing activities		
Proceeds from bullion loans3,892-(Decrease)/increase in bills payables(3,439)759Payment of principal portion of lease liabilities(4,426)(4,324)New pledged fixed deposits with banks(97)(11)	-	22,550	9,500
Proceeds from bullion loans3,892-(Decrease)/increase in bills payables(3,439)759Payment of principal portion of lease liabilities(4,426)(4,324)New pledged fixed deposits with banks(97)(11)			
Payment of principal portion of lease liabilities(4,426)(4,324)New pledged fixed deposits with banks(97)(11)			_
New pledged fixed deposits with banks (97) (11)	(Decrease)/increase in bills payables	(3,439)	759
	Payment of principal portion of lease liabilities	(4,426)	(4,324)
Net cash flows from/(used in) financing activities6,073(6,024)	New pledged fixed deposits with banks	(97)	(11)
	Net cash flows from/(used in) financing activities	6,073	(6,024)

Consolidated Cash Flow Statement

For the financial year ended 30 June 2023

	Group	
	2023 \$'000	2022 \$'000
Not decrease in cash and cash equivalents	(287)	(4,083)
Net decrease in cash and cash equivalents Net effect of exchange rates changes on the cash balance held in foreign currencies	(287)	(4,085) 44
Cash and cash equivalents at beginning of the financial year	8,707	12,746
Cash and cash equivalents at end of the financial year (Note 17)	8,389	8,707

(i) Gain on disposal of property, plant and equipment and right of use assets

During the financial year, the Group disposed property, plant and equipment and right of use assets with a carrying amount of \$5,000 (2022: \$98,000) and \$139,000 (2022: \$Nil) respectively. Cash proceeds of \$316,000 (2022: \$117,000) were received on disposal of the property, plant and equipment and right of use assets.

(ii) Purchase of property, plant and equipment

During the year, the Group acquired property, plant and equipment of \$2,722,000 (2022: \$296,000) (Note 13).

For the financial year ended 30 June 2023

1. Corporate information

Taka Jewellery Holdings Limited (the "Company") was incorporated on 22 June 2015 and domiciled in Singapore with its principal place of business and registered office at 3 Kaki Bukit Place, Eunos Techpark, Singapore 416181. Related parties in these financial statements refer to Taka Jewellery Holding Limited's group of companies.

Taka Jewellery Holdings Limited and its subsidiaries (the "Group") was formed through a restructuring exercise, where it became the holding company of Taka Jewellery Pte. Ltd. ("**TJPL**") through a share swap arrangement on 17 August 2015. The Group represents the continuation of Taka Jewellery Pte. Ltd. and its subsidiaries.

The Company was admitted to the SGX Catalist board on 17 September 2015.

The principal activity of the Company relates to that of an investment holding company. The principal activities of its subsidiaries are stated in the table below:

Name of subsidiary	Principal activities	Country of incorporation/ place of business	Propo (%) owne inte	of rship
			2023	2022
Held by the Company:				
Taka Jewellery Pte Ltd (i)	Wholesale and retail of jewellery	Singapore	100	100
Voi Hong Kong Limited (ii)	General trading and wholesaling	Hong Kong	100	100
Elite Equity Pte Ltd ⁽ⁱ⁾	Investment holding	Singapore	100	100
Equity Fintech Pte Ltd (1)	Investment holding	Singapore	100	100
Held by Taka Jewellery Singapore Pte	e Ltd:			
Voi Jewellery Pte Ltd ⁽ⁱ⁾	Wholesale of jewellery	Singapore	100	100
Top Cash Jewellery Pte Ltd ⁽ⁱ⁾	Retail of secondhand jewellery	Singapore	100	100
Top Cash Pte Ltd ⁽ⁱ⁾	Pawnbroking	Singapore	100	100
Taka Jewellery (Hong Kong) Limited (iii)	Wholesale of jewellery	Hong Kong	100	100
Taka Bullion Pte Ltd ⁽ⁱ⁾	Gold bullion broker and trader	Singapore	100	100
Held by Taka Jewellery (Hong Kong) L	limited:			
Taka Hong Kong Venture Limited (ii)	Investment holding	Hong Kong	70	70
Maoming Gaoda Zhubao Co. Ltd ^(iv)	Wholesale of jewellery	China	-	100
Held by Elite Equity Pte Ltd:				
Top Cash Pawnshop Pte Ltd ⁽ⁱ⁾	Pawnbroking	Singapore	100	100
Held by Equity Fintech Pte Ltd:				
BizFintech Pte Ltd ⁽ⁱ⁾	Secured lending	Singapore	100	100
The Diamond Garden Pte Ltd ⁽ⁱ⁾	Wholesale and retail of jewellery	Singapore	100	100
(i) Audited by Ernst & Young LLP. Singap				

(i) Audited by Ernst & Young LLP, Singapore.

(ii) Audited by East Asia Sentinel Limited, Certified Public Accountants, Hong Kong.

(iii) Audited by Ernst & Young, Certified Public Accountants, Hong Kong.

(iv) The entity is struck off during the year.

For the financial year ended 30 June 2023

2. Summary of significant accounting policies

2.1 Basis of preparation

The consolidated financial statements of the Group and the balance sheet and statement of changes in equity of the Company have been prepared in accordance with Singapore Financial Reporting Standards (International) ("**SFRS(I)**").

The financial statements have been prepared on the historical cost basis except as disclosed in the accounting policies below.

The financial statements are presented in Singapore Dollars ("**SGD**" or "\$") and all values in the tables are rounded to the nearest thousand ("**\$'000**"), except when otherwise indicated.

2.2 Adoption of new and amended standards and interpretations

The accounting policies adopted are consistent with those of the previous financial year except that in the current financial period, the Group has adopted all the new and revised standards which are effective for annual financial periods beginning on or after 1 July 2022. The adoption of these standards did not have any material effect on the financial performance or position of the Group.

2.3 Standards issued but not yet effective

The Group has not adopted the following standards applicable to the Group that have been issued but not yet effective:

	Effective for annual periods beginning
Description	on or after
SFRS(I)17 Insurance Contracts	1 January 2023
Amendment to SFRS(I)17: Insurance Contracts	1 January 2023
Amendment to SFRS(I)1-8: Definition of Accounting Estimates	1 January 2023
Amendment to SFRS(I)1-12: <i>Deferred tax related to Assets</i> and Liabilities arising from a Single Transaction	1 January 2023
Amendments to SFRS(I)1-1 and SFRS(I) <i>Practice Statement</i> 2: Disclosure of Accounting Policies	1 January 2023
Amendments to SFRS(I)1-1: Classification of Liabilities as Current or Non-current	1 January 2024
Amendments to SFRS(I)16: Lease Liability in a Sales and Leaseback	1 January 2024
Amendments to SFRS(I)1-1: Non-current Liabilities with Covenants	1 January 2024
Amendments to SFRS(I)1-7 and SFRS(I) 7: Supplier Finance Arrangements	1 January 2024
Amendments to SFRS(I)10 and SFRS(I)1-28 Sale or Contribution of	
Assets between an Investor and its Associate or Joint Venture	To be determined

The Directors expect that the adoption of the standards above will have no material impact on the financial statements in the year of initial application.

For the financial year ended 30 June 2023

2. Summary of significant accounting policies (cont'd)

2.4 **Revenue**

Revenue is measured based on the consideration to which the Group expects to be entitled in exchange for transferring promised goods or services to a customer, excluding amounts collected on behalf of third parties.

Revenue is recognised when the Group satisfies a performance obligation by transferring a promised good or service to the customer, which is when the customer obtains control of the good or service. A performance obligation may be satisfied at a point in time or over time. The amount of revenue recognised is the amount allocated to the satisfied performance obligation.

(a) Sale of jewellery

Revenue from sale of jewellery is recognised upon satisfaction of the identified performance obligation, which generally coincides with delivery and acceptance of promised goods sold, net of discounts, returns and applicable goods and services tax. Revenue is not recognised to the extent where there are significant uncertainties regarding recovery of the consideration due, associated costs or the possible return of goods.

(b) *Interest income from financial services*

Interest income from financial services mainly relates to interest income from pawnbroking and secured lending and they are recognised on a time-proportion basis using the effective interest method.

(c) Dividend income

Dividend income is recognised when the Group's right to receive payment is established.

(d) Rental income

Rental income arising from operating leases is accounted for on a straight-line basis over the lease terms. The aggregate costs of incentives provided to lessees are recognised as a reduction of rental income over the lease term on a straight-line basis.

2.5 **Basis of consolidation and business combinations**

(a) Basis of consolidation

The consolidated financial statements comprise the financial statements of the Company and its subsidiaries as at the end of the reporting period. The financial statements of the subsidiaries used in the preparation of the consolidated financial statements are prepared for the same reporting date as the Company. Consistent accounting policies are applied to like transactions and events in similar circumstances.

All intra-group balances, income and expenses and unrealised gains and losses resulting from intragroup transactions and dividends are eliminated in full.

Subsidiaries are consolidated from the date of acquisition, being the date on which the Group obtains control, and continue to be consolidated until the date that such control ceases.

Losses within a subsidiary are attributed to the non-controlling interest even if that results in a deficit balance.

For the financial year ended 30 June 2023

2. Summary of significant accounting policies (cont'd)

2.5 Basis of consolidation and business combinations (cont'd)

(a) Basis of consolidation (cont'd)

A change in the ownership interest of a subsidiary, without a loss of control, is accounted for as an equity transaction. If the Group loses control over a subsidiary, it:

- de-recognises the assets (including goodwill) and liabilities of the subsidiary at their carrying amounts at the date when control is lost;
- de-recognises the carrying amount of any non-controlling interest;
- de-recognises the cumulative translation differences recorded in equity;
- recognises the fair value of the consideration received;
- recognises the fair value of any investment retained;
- recognises any surplus or deficit in profit or loss;
- re-classifies the Group's share of components previously recognised in other comprehensive income to profit or loss or retained earnings, as appropriate.
- (b) Business combinations

Business combinations are accounted for by applying the acquisition method. Identifiable assets acquired and liabilities assumed in a business combination are measured initially at their fair values at the acquisition date. Acquisition-related costs are recognised as expenses in the periods in which the costs are incurred and the services are received.

Any contingent consideration to be transferred by the acquirer will be recognised at fair value at the acquisition date. Subsequent changes to the fair value of the contingent consideration which is an asset or liability are recognised in profit or loss.

Non-controlling interest in the acquiree, that are present ownership interests and entitle their holders to a proportionate share of net assets of the acquire are recognised on the acquisition date at either fair value, or the non-controlling interest's proportionate share of the acquiree's identifiable net assets.

Any excess of the sum of the fair value of the consideration transferred in the business combination, the amount of non-controlling interest in the acquiree (if any), and the fair value of the Group's previously held equity interest in the acquiree (if any), over the net fair value of the acquiree's identifiable assets and liabilities is recorded as goodwill. In instances where the latter amount exceeds the former, the excess is recognised as gain on bargain purchase in profit or loss on the acquisition date.

For the financial year ended 30 June 2023

2. Summary of significant accounting policies (cont'd)

2.6 Foreign currency

The financial statements are presented in Singapore Dollars, which is also the Company's functional currency. Each entity in the Group determines its own functional currency and items included in the financial statements of each entity are measured using that functional currency.

(a) Transactions and balances

Transactions in foreign currencies are measured in the respective functional currencies of the Company and its subsidiaries and are recorded on initial recognition in the functional currencies at exchange rates approximating those ruling at the transaction dates. Monetary assets and liabilities denominated in foreign currencies are translated at the rate of exchange ruling at the end of the reporting period. Non-monetary items that are measured in terms of historical cost in a foreign currency are translated using the exchange rates as at the dates of the initial transactions. Non-monetary items measured at fair value in a foreign currency are translated using the exchange rates at the date when the fair value was measured.

Exchange differences arising on the settlement of monetary items or on translating monetary items at the end of the reporting period are recognised in profit or loss except for exchange differences arising on monetary items that form part of the Group's net investment in foreign operations, which are recognised initially in other comprehensive income and accumulated under foreign currency translation reserve in equity. The foreign currency translation reserve is reclassified from equity to profit or loss of the Group on disposal of the foreign operation.

(b) Consolidated financial statements

For consolidation purpose, the assets and liabilities of foreign operations are translated into SGD at the rate of exchange ruling at the end of the reporting period and their profit or loss are translated at the exchange rates prevailing at the date of the transactions. The exchange differences arising on the translation are recognised in other comprehensive income. On disposal of a foreign operation, the component of other comprehensive income relating to that particular foreign operation is recognised in profit or loss.

2.7 Subsidiaries

A subsidiary is an investee that is controlled by the Group. The Group controls an investee when it is exposed, or has rights, to variable returns from its involvement with the investee and has the ability to affect those returns through its power over the investee.

In the Company's separate financial statements, investments in subsidiaries are accounted for at cost less impairment losses.

2.8 Associate

An associate is an entity, not being a subsidiary or a joint venture, in which the Group has significant influence. An associate is equity accounted for from the date the Group obtains significant influence until the date the Group ceases to have significant influence over the associate.

The Group's investment in associate is accounted for using the equity method. Under the equity method, the investment in associate is carried in the balance sheet at cost plus post-acquisition changes in the Group's share of net assets of the associate. Any excess of the Group's share of the net fair value of the associate's identifiable assets, liabilities and contingent liabilities over the cost of the investment is included as income in the determination of the Group's share of results of the associate in the period in which the investment is acquired.

For the financial year ended 30 June 2023

2. Summary of significant accounting policies (cont'd)

2.8 Associate (cont'd)

The profit or loss reflects the share of the results of operations of the associate. Where there has been a change recognised in other comprehensive income by the associate, the Group recognises its share of such changes in other comprehensive income. Unrealised gains and losses resulting from transactions between the Group and the associate are eliminated to the extent of the interest in the associate.

The Group's share of the profit or loss of its associate is the profit attributable to equity holders of the associate and, therefore is the profit or loss after tax and non-controlling interests in the subsidiaries of associate.

When the Group's share of losses in an associate equals or exceeds its interest in the associate, the Group does not recognise further losses, unless it has incurred obligations or made payments on behalf of the associate.

After application of the equity method, the Group determines whether it is necessary to recognise an additional impairment loss on the Group's investment in its associate. The Group determines at the end of each reporting period whether there is any objective evidence that the investment in the associate is impaired. If this is the case, the Group calculates the amount of impairment as the difference between the recoverable amount of the associate and its carrying value and recognises the amount in profit or loss.

The financial statements of the associate is prepared as of the same reporting date as the Company. Where necessary, adjustments are made to bring the accounting policies in line with those of the Group.

Upon loss of significant influence over the associate, the Group measures and recognises any retained investment at its fair value. Any difference between the carrying amount of the associate upon loss of significant influence and the fair value of the aggregate of the retained investment and proceeds from disposal is recognised in profit or loss.

2.9 **Property, plant and equipment**

All items of property, plant and equipment are initially recorded at cost. The cost of an item of property, plant and equipment is recognised as an asset if, and only if, it is probable that future economic benefits associated with the item will flow to the Group and the cost of the item can be measured reliably.

Subsequent to recognition, property, plant and equipment are measured at cost less accumulated depreciation and any accumulated impairment losses. When significant parts of property, plant and equipment are required to be replaced in intervals, the Group recognises such parts as individual assets with specific useful lives and depreciation, respectively. Likewise, when a major inspection is performed, its cost is recognised in the carrying amount of the property, plant and equipment as a replacement if the recognition criteria are satisfied. All other repair and maintenance costs are recognised in profit or loss as incurred.

Depreciation is computed on a straight-line basis over the estimated useful lives of the property, plant and equipment as follows:

Leasehold properties	-	25 to 60 years
Renovation	-	3 to 5 years
Motor vehicles	-	10 years
Furniture and fittings and office equipment	-	3 to 5 years

The carrying values of property, plant and equipment are reviewed for impairment when events or changes in circumstances indicate that the carrying value may not be recoverable.

The residual value, useful life and depreciation method are reviewed at each financial year-end, and adjusted prospectively, if appropriate.

For the financial year ended 30 June 2023

2. Summary of significant accounting policies (cont'd)

2.9 **Property, plant and equipment (cont'd)**

An item of property, plant and equipment is derecognised upon disposal or when no future economic benefits are expected from its use or disposal. Any gain or loss on de-recognition of the property, plant and equipment is included in profit or loss in the year the asset is derecognised.

2.10 Intangible assets

Intangible assets acquired separately are measured initially at cost. Following initial acquisition, intangible assets are carried at cost less any accumulated amortisation and any accumulated impairment losses. Internally generated intangible assets, excluding capitalised development costs, are not capitalised and expenditure is reflected in profit or loss in the year in which the expenditure is incurred.

The useful lives of intangible assets are assessed as either finite or indefinite. Intangible assets with finite useful lives are amortised over the estimated useful lives and assessed for impairment whenever there is an indication that the intangible asset may be impaired. The amortisation period and the amortisation method are reviewed at least at each financial year-end. Changes in the expected useful life or the expected pattern of consumption of future economic benefits embodied in the asset is accounted for by changing the amortisation period or method, as appropriate, and are treated as changes in accounting estimates.

Gains or losses arising from de-recognition of an intangible asset are measured as the difference between the net disposal proceeds and the carrying amount of the asset and are recognised in profit or loss when the asset is derecognised.

Trademarks

The trademarks were acquired in business combinations and are amortised on a straight line basis over its finite useful life of 10 years.

2.11 Impairment of non-financial assets

The Group assesses at each reporting date whether there is an indication that an asset may be impaired. If any indication exists, or when an annual impairment testing for an asset is required, the Group makes an estimate of the asset's recoverable amount.

An asset's recoverable amount is the higher of an asset's or cash-generating unit's fair value less costs of disposal and its value in use and is determined for an individual asset, unless the asset does not generate cash inflows that are largely independent of those from other assets or groups of assets. Where the carrying amount of an asset or cash-generating unit exceeds its recoverable amount, the asset is considered impaired and is written down to its recoverable amount.

Impairment losses of continuing operations are recognised in profit or loss, except for assets that are previously revalued where the revaluation was taken to other comprehensive income. In this case, the impairment is also recognised in other comprehensive income up to the amount of any previous revaluation.

A previously recognised impairment loss is reversed only if there has been a change in the estimates used to determine the asset's recoverable amount since the last impairment loss was recognised. If that is the case, the carrying amount of the asset is increased to its recoverable amount. That increase cannot exceed the carrying amount that would have been determined, net of depreciation, had no impairment loss been recognised previously. Such reversal is recognised in profit or loss unless the asset is measured at revalued amount, in which case the reversal is treated as a revaluation increase.

For the financial year ended 30 June 2023

2. Summary of significant accounting policies (cont'd)

2.12 Financial instruments

(a) Financial assets

Initial recognition and measurement

Financial assets are recognised when, and only when the entity becomes party to the contractual provisions of the instruments.

At initial recognition, the Group measures a financial asset at its fair value plus, in the case of a financial asset not at fair value through profit or loss, transaction costs that are directly attributable to the acquisition of the financial asset. Transaction costs of financial assets carried at fair value through profit or loss are expensed in profit or loss.

Trade receivables are measured at the amount of consideration to which the Group expects to be entitled in exchange for transferring promised goods or services to a customer, excluding amounts collected on behalf of third party, if the trade receivables do not contain a significant financing component at initial recognition.

Subsequent measurement

Subsequent measurement of debt instruments depends on the Group's business model for managing the asset and the contractual cash flow characteristics of the asset.

Amortised cost

Financial assets that are held for the collection of contractual cash flows where those cash flows represent solely payments of principal and interest are measured at amortised cost. Financial assets are measured at amortised cost using the effective interest method, less impairment. Gains and losses are recognised in profit or loss when the assets are derecognised or impaired, and through amortisation process.

De-recognition

A financial asset is de-recognised where the contractual right to receive cash flows from the asset has expired. On de-recognition of a financial asset in its entirety, the difference between the carrying amount and the sum of the consideration received and any cumulative gain or loss that had been recognised in other comprehensive income for debt instruments is recognised in profit or loss.

(b) Financial liabilities

Initial recognition and measurement

Financial liabilities are recognised when, and only when, the Group becomes a party to the contractual provisions of the financial instrument. The Group determines the classification of its financial liabilities at initial recognition.

All financial liabilities are recognised initially at fair value plus in the case of financial liabilities not at fair value through profit or loss, directly attributable transaction costs.

Subsequent measurement

Amortised cost

After initial recognition, financial liabilities that are not carried at fair value through profit or loss are subsequently measured at amortised cost using the effective interest rate method. Gains and losses are recognised in profit or loss when the liabilities are de-recognised, and through the amortisation process.

For the financial year ended 30 June 2023

2. Summary of significant accounting policies (cont'd)

2.12 Financial instruments (cont'd)

(b) Financial liabilities (cont'd)

Subsequent measurement (cont'd)

Fair value through profit or loss

Financial liabilities that are carried at fair value through profit or loss are subsequently measured at fair value. Any gains or losses arising from changes in fair value of the financial liabilities are recognised in profit or loss.

De-recognition

A financial liability is de-recognised when the obligation under the liability is discharged or cancelled or expires. On derecognition, the difference between the carrying amounts and the consideration paid is recognised in profit or loss.

2.13 Financial guarantees

A financial guarantee contract is a contract that requires the issuer to make specified payments to reimburse the holder for a loss it incurs because a specified debtor fails to make payment when due in accordance with the terms of a debt instrument.

Financial guarantees are recognised initially as a liability at fair value, adjusted for transaction costs that are directly attributable to the issuance of the guarantee. Subsequent to initial recognition, financial guarantees are measured at the higher of the amount of expected credit loss determined in accordance with the policy set out in Note 2.14 and the amount initially recognised less, when appropriate, the cumulative amount of income recognised over the period of the guarantee.

2.14 Impairment of financial assets

The Group recognises an allowance for expected credit losses ("**ECLs**") for all debt instruments not held at fair value through profit or loss. ECLs are based on the difference between the contractual cash flows due in accordance with the contract and all the cash flows that the Group expects to receive, discounted at an approximation of the original effective interest rate. The expected cash flows will include cash flows from the sale of collateral held or other credit enhancements that are integral to the contractual terms.

Loans and related interest receivable from the Group's financial services business

The Group uses the general approach and estimates for lifetime ECLs on the loans and related interest receivables. ECLs are based on the difference between the contractual cash flows due in accordance with the contractual terms of the loans and all the cash flows that the Group expects to receive from the sale of collateral held.

For pawnshop loans, the Group considers a financial asset in default upon non-redemption of pawn articles leading to termination of the pawn contracts and forfeiture of the collateral held by the Group. The Group estimates the probability of default based on historical experience of terminated contracts and consideration of forward-looking factors.

Trade receivables from the Group's jewellery business

The Group applies a simplified approach in calculating ECLs. Therefore, the Group does not track changes in credit risk, but instead recognises a loss allowance based on lifetime ECLs at each reporting date. The Group has established a provision matrix that is based on its evaluation of debt collectability, analysis of historical write-offs and credit losses, aging analysis of trade receivables and consideration of forward-looking factors specific to the debtors and economic environment.

A financial asset is written off when there is no reasonable expectation of recovering the contractual cash flows.

For the financial year ended 30 June 2023

2. Summary of significant accounting policies (cont'd)

2.15 *Leases*

The Group assesses at contract inception whether a contract is, or contains, a lease. That is, if the contract conveys the right to control the use of an identified asset for a period of time in exchange for consideration.

As lessee

The Group applies a single recognition and measurement approach for all leases, except for short-term leases and leases of low-value assets. The Group recognises lease liabilities representing the obligations to make lease payments and right-of-use assets representing the right to use the underlying assets.

Right-of-use assets

The Group recognises right-of-use assets at the commencement date of the lease (i.e., the date the underlying asset is available for use). Right-of-use assets are measured at cost, less any accumulated depreciation and impairment losses, and adjusted for any remeasurement of lease liabilities. The cost of right-of-use assets includes the amount of lease liabilities recognised, initial direct costs incurred, and lease payments made at or before the commencement date less any lease incentives received. Right-of-use assets are depreciated on a straight-line basis over the shorter of the lease term and the estimated useful lives of the assets, as follows:

Retail outlets	-	lower of lease period or 5 years
Motor vehicles	-	10 years

If ownership of the leased asset transfers to the Company at the end of the lease term or the cost reflects the exercise of a purchase option, depreciation is calculated using the estimated useful life of the asset.

The right-of-use assets are also subject to impairment. The accounting policy for impairment is disclosed in Note 2.11.

Lease liabilities

At the commencement date of the lease, the Group recognises lease liabilities measured at the present value of the remaining lease payments to be made over the lease term. The lease payments include fixed payments (including in-substance fixed payments) less any lease incentives receivable, variable lease payments that depend on an index or a rate, and amounts expected to be paid under residual value guarantees. The lease payments also include the exercise price of a purchase option reasonably certain to be exercised by the Group and payments of penalties for terminating the lease, if the lease term reflects the Group exercising the option to terminate. Variable lease payments that do not depend on an index or a rate are recognised as expenses (unless they are incurred to produce inventories) in the period in which the event or condition that triggers the payment occurs.

In calculating the present value of lease payments, the Group uses its incremental borrowing rate at the lease commencement date because the interest rate implicit in the lease is not readily determinable. After the commencement date, the amount of lease liabilities is increased to reflect the accretion of interest and reduced for the lease payments made. In addition, the carrying amount of lease liabilities is remeasured if there is a modification, a change in the lease term, a change in the lease payments (e.g., changes to future payments resulting from a change in an index or rate used to determine such lease payments) or a change in the assessment of an option to purchase the underlying asset.

The Group has applied the amendment to SFRS(I) 16 Leases: *Covid-19-Related Rent Concessions*. The Group applies the practical expedient allowing it not to assess whether a rent concession related to COVID-19 is a lease modification. The Group applies the practical expedient consistently to contracts with similar characteristics and in similar circumstances. For rent concessions in leases to which the Group chooses not to apply the practical expedient, or that do not qualify for the practical expedient, the Group assesses whether there is a lease modification.

For the financial year ended 30 June 2023

2. Summary of significant accounting policies (cont'd)

2.15 Leases (cont'd)

Short-term leases and leases of low-value assets

The Group applies the short-term lease recognition exemption (i.e., those leases that have a lease term of 12 months or less from the commencement date and do not contain a purchase option). It also applies the lease of low-value assets recognition exemption. Lease payments on short-term leases and leases of low value assets are recognised as expense on a straight-line basis over the lease term.

As lessor

Leases in which the Group does not transfer substantially all the risks and rewards of ownership of the asset are classified as operating leases. Initial direct costs incurred in negotiating an operating lease are added to the carrying amount of the leased asset and recognised over the lease term on the same bases as rental income. Rental income is accounted for on a straight-line basis over the lease terms.

2.16 Inventories

Inventories are stated at the lower of cost and net realisable value. Costs incurred in bringing the inventories to their present location and condition are accounted for as follows:

- Raw materials: purchase costs on a weighted average basis.
- Finished goods: cost of raw materials and labour, determined on specific identification basis.

Where necessary, allowance is provided for damaged, obsolete and slow moving items to adjust the carrying value of inventories to the lower of cost and net realisable value.

Net realisable value is the estimated selling price in the ordinary course of business, less estimated costs of completion and the estimated costs necessary to make the sale.

2.17 **Taxes**

(a) *Current income tax*

Current income tax assets and liabilities for the current and prior periods are measured at the amount expected to be recovered from or paid to the taxation authorities. The tax rates and tax laws used to compute the amount are those that are enacted or substantively enacted at the end of the reporting period, in the countries where the Group operates and generates taxable income.

Current income taxes are recognised in profit or loss except to the extent that the tax relates to items recognised outside profit or loss, either in other comprehensive income or directly in equity. Management periodically evaluates positions taken in the tax returns with respect to situations in which applicable tax regulations are subject to interpretation and establishes provisions where appropriate.

For the financial year ended 30 June 2023

2. Summary of significant accounting policies (cont'd)

2.17 Taxes (cont'd)

(b) *Deferred tax*

Deferred tax is provided using the liability method on temporary differences at the end of the reporting period between the tax bases of assets and liabilities and their carrying amounts for financial reporting purposes.

Deferred tax liabilities are recognised for all temporary differences, except:

- Where the deferred tax liability arises from the initial recognition of goodwill or of an asset or liability in a transaction that is not a business combination and, at the time of the transaction, affects neither the accounting profit nor taxable profit or loss; and
- In respect of taxable temporary differences associated with investments in subsidiaries, associates and interests in joint ventures, where the timing of the reversal of the temporary differences can be controlled and it is probable that the temporary differences will not reverse in the foreseeable future.

Deferred tax assets are recognised for all deductible temporary differences, carry forward of unused tax credits and unused tax losses, to the extent that it is probable that taxable profit will be available against which the deductible temporary differences, and the carry forward of unused tax credits and unused tax losses can be utilised except:

- Where the deferred tax asset relating to the deductible temporary difference arises from the initial recognition of an asset or liability in a transaction that is not a business combination and, at the time of the transaction, affects neither the accounting profit nor taxable profit or loss; and
- In respect of deductible temporary differences associated with investments in subsidiaries, associates and interests in joint ventures, deferred tax assets are recognised only to the extent that it is probable that the temporary differences will reverse in the foreseeable future and taxable profit will be available against which the temporary differences can be utilised.

The carrying amount of deferred tax assets is reviewed at the end of each reporting period and reduced to the extent that it is no longer probable that sufficient taxable profit will be available to allow all or part of the deferred tax asset to be utilised. Unrecognised deferred tax assets are reassessed at the end of each reporting period and are recognised to the extent that it has become probable that future taxable profit will allow the deferred tax asset to be recovered.

Deferred tax assets and liabilities are measured at the tax rates that are expected to apply in the year when the asset is realised or the liability is settled, based on tax rates (and tax laws) that have been enacted or substantively enacted at the end of each reporting period.

Deferred tax relating to items recognised outside profit or loss is recognised outside profit or loss. Deferred tax items are recognised in correlation to the underlying transaction either in other comprehensive income or directly in equity and deferred tax arising from a business combination is adjusted against goodwill on acquisition.

Deferred tax assets and deferred tax liabilities are offset, if a legally enforceable right exists to set off current income tax assets against current income tax liabilities and the deferred taxes relate to the same taxable entity and the same taxation authority.

Tax benefits acquired as part of a business combination, but not satisfying the criteria for separate recognition at that date, would be recognised subsequently if new information about facts and circumstances changed. The adjustment would either be treated as a reduction to goodwill (as long as it does not exceed goodwill) if it incurred during the measurement period or in profit or loss.

For the financial year ended 30 June 2023

2. Summary of significant accounting policies (cont'd)

2.17 Taxes (cont'd)

(c) Goods and services tax ("GST")

Revenues, expenses and assets are recognised net of the amount of goods and services tax except:

- Where the goods and services tax incurred in a purchase of assets or services is not recoverable from the taxation authority, in which case the GST is recognised as part of the cost of acquisition of the asset or as part of the expense item as applicable; and
- Receivables and payables that are stated with the amount of GST included.

The net amount of GST recoverable from, or payable to, the taxation authority is included as part of receivables or payables in the balance sheets.

2.18 Share capital and share issue expenses

Proceeds from issuance of ordinary shares net of directly attributable expenses are recognised as share capital in equity.

2.19 **Provisions**

Provisions are recognised when the Group has a present obligation (legal or constructive) as a result of a past event, it is probable that an outflow of resources embodying economic benefits will be required to settle the obligation and the amount of the obligation can be estimated reliably.

Provisions are reviewed at the end of each reporting period and adjusted to reflect the current best estimate. If it is no longer probable that an outflow of economic resources will be required to settle the obligation, the provision is reversed. If the effect of the time value of money is material, provisions are discounted using a current pre-tax rate that reflects, where appropriate, the risks specific to the liability. When discounting is used, the increase in the provision due to the passage of time is recognised as a finance cost.

2.20 Employee benefits

(a) *Defined contribution plans*

The Singapore companies in the Group make contributions to the Central Provident Fund ("**CPF**") Scheme in Singapore, a defined contribution pension scheme. Contributions to defined pension schemes are recognised as expense in the period in which the related service is performed.

(b) Employee leave entitlement

Employee entitlements to annual leave are recognised as a liability when they accrue to employees. The estimated liability for leave is recognised for services rendered by employees up to the end of the reporting period.

2.21 Cash and cash equivalents

Cash and cash equivalents comprise cash at banks including fixed deposits and cash on hand, that are readily convertible to known amount of cash and which are subject to an insignificant risk of changes in value.

For the financial year ended 30 June 2023

2. Summary of significant accounting policies (cont'd)

2.22 Government grants

Government grants are recognised when there is reasonable assurance that the grant will be received and all attaching conditions will be complied with. Government grants shall be recognised in profit or loss on a systematic basis over the periods in which the entity recognises as expenses the related costs for which the grants are intended to compensate. Grants related to income are presented under other income.

2.23 Segment reporting

For management purposes, the Group is organised into operating segments based on their products and services, which are independently managed by the respective segment managers responsible for the performance of the respective segments under their charge.

The segment managers report directly to the management of the Company who regularly reviews the segment results in order to allocate resources to the segments and to assess the segment performance. Additional disclosures on each of these segments are shown in Note 31, including the factors used to identify the reportable segments and the measurement basis of segment information.

2.24 Borrowing costs

Borrowing costs that are not directly attributable to the acquisition, construction or production of a qualifying asset are recognised in profit or loss in the period in which they are incurred.

2.25 Contingencies

A contingent liability is:

- (a) a possible obligation that arises from past events and whose existence will be confirmed only by the occurrence or non-occurrence of one or more uncertain future events not wholly within the control of the Group; or
- (b) a present obligation that arises from past events but is not recognised because:
 - (i) It is not probable that an outflow of resources embodying economic benefits will be required to settle the obligation; or
 - (ii) The amount of the obligation cannot be measured with sufficient reliability.

A contingent asset is a possible asset that arises from past events and whose existence will be confirmed only by the occurrence or non-occurrence of one or more uncertain future events not wholly within the control of the Group.

Contingent liabilities and assets are not recognised on the statement of financial position of the Group.

2.26 Treasury shares

The Group's own equity instruments, which are reacquired (treasury shares) are recognised at cost and deducted from equity. No gain or loss is recognised in profit or loss on the purchase, sale, issue or cancellation of the Group's own equity instruments. Any difference between the carrying amount of treasury shares and the consideration received, if reissued, is recognised directly in equity. Voting rights related to treasury shares are nullified for the Group and no dividends are allocated to them respectively.

For the financial year ended 30 June 2023

3. Significant accounting judgements and estimate

The preparation of the Group's consolidated financial statements requires management to make judgements, estimates and assumptions that affect the reported amounts of revenues, expenses, assets and liabilities, and the disclosure of contingent liabilities at the end of each reporting period. Uncertainty about these assumptions and estimates could result in outcomes that require a material adjustment to the carrying amount of the asset or liability affected in the future periods. Management is of the opinion that there is no significant judgement made in applying accounting policies that have a significant risk of causing a material adjustment to the carrying amounts of assets and liabilities within the next financial period.

3.1 Key sources of estimation uncertainty

The key assumptions concerning the future and other key sources of estimation uncertainty at the end of the reporting period are discussed below. The Group based its assumptions and estimates on parameters available when the financial statements were prepared. Existing circumstances and assumptions about future developments, however, may change due to market changes or circumstances arising beyond the control of the Group. Such changes are reflected in the assumptions when they occur.

Allowance for impairment of trade receivables

The Group uses a provision matrix to calculate ECLs for its trade receivables from exhibition jewellery sales. The provision matrix is based on the Group's evaluation of collectability, analysis of historical observed default rates and aging analysis of trade receivables. The Group will calibrate the matrix to adjust for forward-looking factors specific to the debtors and economic factors that may affect the recoverability of the trade receivables. At each reporting date, the historical observed default rates are updated and changes in the forward-looking factors are analysed.

The assessment of the correlation between historical observed default rates, forecast economic conditions and ECLs is a significant estimate. The amount of ECLs is sensitive to changes in circumstances and of forecast conditions. The Group's historical credit loss experience and forecast of economic conditions may also not be representative of customer's actual default in the future.

In assessing the ultimate realisation of the trade receivables, the Group also considers the current creditworthiness and past collection history of its customers. If the financial conditions of the customers were to deteriorate, resulting in an impairment of their ability to make payments, additional specific allowances may be required. The carrying amount of the Group's trade receivables at the end of the reporting period is disclosed in Note 16 to the financial statements.

Allowance for inventory obsolescence

The Group periodically assesses the allowance for inventory obsolescence. When the inventories are deemed not saleable, the difference between net realisable value and cost is recognised as an allowance against the inventory balance. The Group assesses the market and economic conditions prevailing at the reporting date, where the appropriate amount of allowance is determined by considering the age of inventories, market prices for gold, expected and current demand and rework costs. The carrying amount of the Group's inventories at the end of the reporting period is disclosed in Note 15 to the financial statements.

For the financial year ended 30 June 2023

4. Revenue

	Group	
	2023	2022
	\$'000	\$'000
Recognised at a point in time		
Sale of jewellery	142,535	101,400
Recognised over time		
Interest income from financial services	3,354	2,870
	145,889	104,270

5. Other operating income

	Group		
	2023 \$'000	2022 \$'000	
Government grants	92	1,589	
Sundry income	449	224	
COVID-19-related rent concessions	_	45	
	541	1,858	

Government grants relate to Wage Credit scheme ("**WCS**"), Temporary Employment Credit ("**TEC**"), Special Employment Credit ("**SEC**"), Jobs Support scheme ("**JSS**") and Rental Support Scheme ("**RSS**") claims from the government.

Jobs Support Scheme

The JSS was introduced to provide wage support to employers to retain local employees during the period of economic uncertainty. Under the JSS, the Government co-funds the first \$4,600 of gross monthly wages paid to each local employee.

During the financial year ended 30 June 2023, the Group has recognised JSS grant income of \$Nil (2022: \$728,015).

COVID-19-related rent concessions

The Group received rent concessions as part of the COVID-19 support under the Rental Relief Framework, which provides for mandated equitable co-sharing of rental obligations between the Government, landlords and tenants.

During the financial year ended 30 June 2023, the Group has recognised COVID-19-related rent concessions of \$Nil (2022: \$45,000).

For the financial year ended 30 June 2023

6. Finance costs

	Gr	Group	
	2023	2022	
	\$'000	\$'000	
Interest expense on:			
- Bank loans	1,484	542	
- Bills payable	92	26	
- Bullion loans	107	-	
- Lease liabilities	351	150	
	2,034	718	

7. Profit before tax

The following items have been included in arriving at profit before tax:

	Group	
	2023	2022
	\$'000	\$'000
Employee compensation (Note 8)	13,588	11,859
Depreciation of right of use assets (Note 23)	4,556	4,253
Depreciation of property, plant and equipment (Note 13)	911	896
Gain on disposal of property, plant and equipment and right of use assets	(172)	(31)
Amortisation of trademarks (Note 14)	141	141
Impairment loss on trade receivables, net (Note 16)	1,927	104
Bad debt written off	184	141
Fair value gain on bullion loans designated as financial liabilities at fair value through profit or loss, net	(164)	-
Net foreign currency exchange loss/(gain)	320	(57)
Audit fees:		
– Auditor of the Company	191	158
– Other auditors	2	4
Non-audit fees:		
– Other auditors	18	62

8. Employee compensation

	Group	
	2023	2022
	\$'000	\$'000
Short-term employment benefits	12,591	10,910
Employer's contribution to Central Provident Fund	997	949
	13,588	11,859

For the financial year ended 30 June 2023

9. Income tax expense

Major components of income tax expense

The major components of income tax expense for the financial year ended 30 June are:

	Group	
	2023	2022
	\$'000	\$'000
Statement of comprehensive income:		
<u>Current income tax</u>		
Current year	1,656	1,111
Under/(over) provision in respect of prior years	17	(5)
Deferred income tax		
Current year	274	29
(Over)/under provision in respect of prior years	(21)	25
Income tax expense recognised in profit or loss	1,926	1,160

Reconciliation between tax expense and profit before tax

The reconciliation between tax expense and the product of profit before tax multiplied by the applicable corporate tax rate for the financial year ended 30 June are as follows:

	Group	
	2023	2022
	\$'000	\$'000
Profit before tax	10,827	7,037
Tax at domestic rates applicable to profits in the		
countries where the Group operates	1,465	1,181
Adjustments:		
Non-deductible expenses	443	177
Income not subject to tax	(51)	(255)
Tax effect of partial tax exemption, tax relief, enhanced allowance and effect of double tax deduction*	(193)	(52)
Benefits from previously unrecognised tax assets	_	(4)
Deferred tax assets not recognised	30	13
Share of profit of associate	268	_
(Over)/under provision in respect of prior years	(4)	20
Others	(32)	80
Income tax expense recognised in profit or loss	1,926	1,160

The above reconciliation is prepared by aggregating separate reconciliations for each national jurisdiction.

* The Group has applied for Double Tax Deduction scheme ("**DTD**") that is available under International Enterprise Singapore for certain qualifying overseas expenses incurred during the Group's overseas exhibitions.

For the financial year ended 30 June 2023

10. Earnings per share

Basic earnings per share amounts are calculated by dividing the profit for the year attributable to ordinary equity holders of the Company by the weighted average number of ordinary shares during the year. Diluted earnings per share are similar to basic earnings per share as there were no potential dilutive ordinary shares existing during the respective financial years.

	Group	
	2023	2022
	\$'000	\$'000
Profit for the year attributable to owners of the Company used in computation of earnings per share	9,001	5,880
used in computation of earnings per snare	9,001	3,000
	No. of shares	No. of shares
Weighted average number of ordinary shares for and basic and diluted earnings per share	559,406,000	559,406,000

The weighted average number of ordinary shares refers to shares outstanding during the reporting period.

11. Investment in subsidiaries

	Con	Company	
	2023	2023 2022	
	\$'000	\$'000	
Shares, at cost	82,076	82,076	

Details of subsidiaries of the Group are disclosed in Note 1.

Acquisition and disposal of Surrey Hills Holdings (Private Limited)

On 18 August 2022, the Group's wholly owned subsidiary, Equity Fintech Pte. Ltd. entered into a shareholders' agreement and a share subscription agreement to subscribe 1,320,000 shares in Surrey Hills Holdings (Private Limited) ("**Surrey Hills**") for a cash consideration of S\$1,760,000. The acquisition represents 55% equity interests in Surrey Hills.

The Group acquired Surrey Hills to explore diversification of its operations into the Food and Beverage industry.

The Group has elected to measure the non-controlling interest at the non-controlling interest's proportionate share of Surrey Hills's net identifiable assets.

For the financial year ended 30 June 2023

11. Investment in subsidiaries (cont'd)

Acquisition and disposal of Surrey Hills Holdings (Private Limited) (cont'd)

The fair value of the identifiable assets and liabilities of Surrey Hills as at acquisition date were:

	Fair value recognised on acquisition \$'000
Property, plant and equipment	395
Right of use assets	239
Inventories	216
Cash and cash equivalents	2,474
Trade and other receivables	256
Total assets	3,580
Trade and other payables	(562)
Lease liabilities	(311)
Total liabilities	(873)
Total identifiable net assets at fair value	2,707
Non-controlling interest	(1,218)
Goodwill arising from acquisition	271
Purchase consideration transferred	1,760
Less: Cash and cash equivalents of subsidiary acquired	(2,474)
Net cash inflow on acquisition of subsidiary	714

Trade and other receivables acquired

Trade and other receivables acquired comprise of trade receivables with fair value of \$7,500. At the acquisition date, there is no contractual cash flows pertaining to trade receivables that are not expected to be collected.

Goodwill arising from acquisition

The goodwill of \$271,000 comprises the value of strengthening the Group's market position in the Food and Beverage industry. None of the goodwill recognised is expected to be deductible for income tax purposes.

Impact of the acquisition on profit or loss

From the acquisition date, Surrey Hills has contributed \$3,582,000 of revenue and \$151,000 loss to the Group's profit for the year. If the business combination had taken place at the beginning of the year, the revenue would have been \$3,859,000 and the Group's loss, net of tax would have been \$249,000.

For the financial year ended 30 June 2023

11. Investment in subsidiaries (cont'd)

Acquisition and disposal of Surrey Hills Holdings (Private Limited) (cont'd)

On 10 March 2023, the Group entered into a sale and purchase agreement to dispose 55% of its interest in Surrey Hills at its carrying value for a consideration of \$1,760,000, payable over 3 tranches. The disposal was completed on 30 March 2023.

The value of assets and liabilities of Surrey Hills recorded in the consolidated financial statements as at 30 March 2023, and the effects of the disposal were:

	Fair value recognised on disposal \$'000
Property, plant and equipment	1,549
Right of use assets	1,534
Inventories	377
Cash and cash equivalents	706
Trade and other receivables	694
Total assets	4,860
Trade and other payables	(647)
Lease liabilities	(1,657)
Total liabilities	(2,304)
Carrying value of net assets	2,556
Gain on disposal:	
	\$'000
Total consideration	1,760
Net assets derecognised	(2,556)
Non-controlling interests	1,150
Goodwill derecognised	(271)
Gain on disposal	83

The gain on disposal amounted to \$83,000 was included in other operating income in profit or loss.

Cash inflow arising from disposal of subsidiary:

	\$'000
Net assets derecognised	2,556
Non-controlling interests	(1,150)
Goodwill derecognised	271
Gain on disposal	83
Total consideration	1,760
Less: Consideration deferred, included in trade and other receivables (Note 16)	(880)
Less: Cash and cash equivalents of the subsidiary disposed	(706)
Net cash flow on disposal of subsidiary	174

For the financial year ended 30 June 2023

12. Investment in associate

	Gro	Group	
	2023 \$'000	2022 \$'000	
Shares, at cost	2,500	2,500	
Share of post-acquisition reserves	5,396	3,817	
	7,896	6,317	

Details of associate of the Group is as follows:

Name of associate	Principal activities	Country of incorporation/ place of business	Proporti ownershi	on (%) of p interest
			2023	2022
Held through subsidiaries:				
Globe Diamonds Pte Ltd ⁽ⁱ⁾	Wholesale of diamonds	Singapore	50	50

(i) Audited by MT & Partners LLP, Singapore.

The summarised financial information of Globe Diamonds Pte Ltd, based on its SFRS(I) financial statements including consolidation adjustments, and reconciliation with the carrying amount of the investment in the consolidated financial statements are as follows:

	Group	
	2023	2022
	\$'000	\$'000
Summarised balance sheet		
Non-current assets	5,949	15,260
Current assets	17,093	10,008
Total assets	23,042	25,268
Non-current liabilities	4,194	11,460
Current liabilities	3,057	1,174
Total liabilities	7,251	12,634
Net assets	15,791	12,634
Proportion of the Group's ownership	50%	50%
Group's share of net assets, representing carrying amount of investment	7,896	6,317
Summarised statement of comprehensive income		
Revenue	31,592	7,317
Profit after tax	3,072	124
Other comprehensive income	_	-
Total comprehensive income	3,072	124

For the financial year ended 30 June 2023

13. Property, plant and equipment

Group	Leasehold properties \$'000	Furniture and fittings and office equipment \$'000	Motor vehicles \$'000	Renovation \$'000	Total \$'000
Cost					
At 1 July 2021	10,750	1,943	642	2,403	15,738
Additions	-	117	-	179	296
Disposal/write off	-	(216)	(284)	(62)	(562)
Translation differences		_	-	3	3
At 30 June 2022 and 1 July 2022	10,750	1,844	358	2,523	15,475
Acquisition of subsidiary					
(Note 11)	-	127	_	268	395
Additions	-	551	975	1,196	2,722
Disposal/write off	-	(19)	(355)	-	(374)
Disposal of subsidiary		(510)	(72)	(1 1 4 4)	(1 7 2 C)
(Note 11)	10 750	(510)	(72)	(1,144)	(1,726)
At 30 June 2023	10,750	1,993	906	2,843	16,492
Accumulated depreciation					
At 1 July 2021	2,413	1,571	457	1,932	6,373
Charge for the year	259	230	61	346	896
Disposal/write off	-	(216)	(187)	(61)	(464)
Translation differences	_	_	-	2	2
At 30 June 2022 and 1 July 2022	2,672	1,585	331	2,219	6,807
Charge for the year	259	247	71	334	911
Disposal/write off	_	(19)	(350)	-	(369)
Disposal of subsidiary (Note 11)	_	(46)	(5)	(126)	(177)
At 30 June 2023	2,931	1,767	47	2,427	7,172
-		-		•	
Net carrying amount	7.010	226	050	410	0.220
At 30 June 2023	7,819	226	859	416	9,320
At 30 June 2022	8,078	259	27	304	8,668

Leasehold properties with a carrying amount of \$6,040,000 (2022: \$6,255,000) is pledged to secure the Group's bank borrowings (Note 18).

For the financial year ended 30 June 2023

14. Trademarks

	Group \$'000
Cost	
As at 1 July 2021, 30 June 2022, 1 July 2022 and 30 June 2023	1,408
Accumulated amortisation	
As at 1 July 2021	1,021
Charge for the year	141
As at 30 June 2022 and 1 July 2022	1,162
Charge for the year	141
At 30 June 2023	1,303
Net carrying value	
As at 30 June 2023	105
As at 30 June 2022	246

Trademarks relate to the "Taka Jewellery" trademarks. The remaining useful life of these trademarks is approximately 1 year (2022: 2 years).

The amortisation of trademarks is included in the "Other operating expense" line item in profit or loss.

15. Inventories

	Group		
	2023	2022	
	\$'000	\$'000	
Balance sheet:			
Finished goods and goods for resale	73,285	48,989	
Raw materials	31,724	34,183	
Total inventories	105,009	83,172	
Consolidated statement of comprehensive income:			
Inventories recognised as an expense in cost of sales	103,589	76,852	

For the financial year ended 30 June 2023

16. Trade and other receivables

	Group		Com	pany
	2023 \$'000	2022 \$'000	2023 \$'000	2022 \$'000
Non-current				
Rental deposits	664	495	-	-
Current				
Trade receivables:				
- Third parties	49,909	50,172	-	-
Other receivables:				
Third parties	935	1,525	1	1
Deposits	595	710	-	-
Advances to suppliers	347	289	_	-
Amount due from subsidiary	_	-	13,643	12,970
	1,877	2,524	13,644	12,971
Total current receivables	51,786	52,696	13,644	12,971
Total trade and other receivables	52,450	53,191	13,644	12,971
Add/(less):				
Advances to suppliers	(347)	(289)	_	-
Cash and bank balances (Note 17)	11,008	11,229	759	832
GST receivable	_	(650)	(1)	(1)
Total financial assets carried at amortised cost	63,111	63,481	14,402	13,802

Trade receivables are non-interest bearing and are generally on 30 to 180 days terms. They are recognised at their original invoice amounts which represent their fair values on initial recognition.

Included in the trade receivables from third parties are \$33,489 (2022: \$30,193) arising from loans to third parties under the financial services segment which are secured by assets of the borrowers.

Other receivables from third parties include consideration receivables from the disposal of investment in Surrey Hills. The amount due is unsecured, bears an interest of 3% per annum and repayable on 1 October 2023 and 1 April 2024.

The amount due from subsidiary is unsecured, interest-free, repayable on demand and to be settled in cash.

Trade and other receivables denominated in foreign currencies at the end of the financial year are as follows:

	Group	
	2023 \$'000	2022 \$'000
United States Dollars	12,542	18,292
Hong Kong Dollars	686	472

For the financial year ended 30 June 2023

16. Trade and other receivables (cont'd)

Expected credit losses

The movement in allowance for expected credit losses of trade receivables computed based on lifetime ECL are as follows:

	Group	
	2023	2022
	\$'000	\$'000
Movement in allowance accounts:		
At beginning of year	7,111	6,833
Charge for the year	2,205	156
Write-back for the year	(278)	(52)
Written off for the year	(261)	_
Exchange differences	(53)	174
At end of year	8,724	7,111

17. Cash and bank balances

	Group		Company	
	2023	2022	2023	2022
	\$'000	\$'000	\$'000	\$'000
Fixed deposits pledged with banks	2,619	2,522	-	-
Cash and bank balances	8,389	8,707	759	832
	11,008	11,229	759	832

Fixed deposits are pledged for bank borrowings and bear interest at 0.35% to 2.72% (2022: 0.35% to 0.45%) per annum.

A floating charge has been placed on cash and bank balances with a carrying value of \$512,000 (2022: \$420,000) as security for bank borrowings (Note 18).

Cash and bank balances denominated in foreign currencies as at the end of the financial year are as follows:

	Group		Company	
	2023	2022	2023	2022
	\$'000	\$'000	\$'000	\$'000
United States Dollars	1,257	2,441	_	-
Hong Kong Dollars	217	556	-	-
Chinese Renminbi	62	66	-	_

For the financial year ended 30 June 2023

17. Cash and bank balances (cont'd)

For the purpose of the consolidated cash flow statement, cash and cash equivalents comprise the following:

	Gro	Group		
	2023	2022		
	\$'000	\$'000		
Cash and bank balances	8,389	8,707		

18. Loans and borrowings

	Group		
	2023	2022	
	\$'000	\$'000	
Current			
Bills payable	-	3,439	
Revolving loans	18,050	14,500	
Floating rate term loans	3,756	675	
Fixed rate term loan	2,484	2,439	
Non-current			
Floating rate term loans	10,176	4,225	
Fixed rate term loan	3,135	5,619	
Total loans and borrowings	37,601	30,897	

Revolving loans, floating rate term loans and fixed rate term loan

Revolving loans bear interest at rates ranging from 2.25% to 5.69% (2022: 1.62% to 3.00%) per annum. The revolving loans are due for repayment within the next one month from the end of the reporting period.

Floating rate term loans bear interest at rates ranging from 2.27% to 6.18% (2022: 1.52% to 2.85%) per annum. The loans mature between 2 to 20 (2022: 0.2 to 21) years as at 30 June 2023. Floating rate term loans amounting to \$4,254,000 (2022: \$4,385,000) are secured by first mortgage over leasehold properties (Note 13) owned by the Group.

Fixed rate term loans bear interest at rate at 2.24% to 3.75% (2022: 2.24% to 3.75%) per annum and are expected to be fully repaid by January 2026.

Certain bank borrowings are secured by pledge of fixed deposits and floating charge on the subsidiary's cash and bank balances as disclosed in Note 17.

All bank borrowings are secured by corporate guarantee from the Company. An amount of \$13,900,000 (2022: \$9,843,000) is also secured by corporate guarantee from a subsidiary.

For the financial year ended 30 June 2023

18. Loans and borrowings (cont'd)

A reconciliation of liabilities arising from financing activities is as follows:

	1.7.2022 \$'000	Cash flows \$'000	Addition/ modification \$'000	Accretion of interest \$'000	Fair value gain \$'000	Other ^[1] \$'000	30.6.2023 \$′000
Revolving loans	14,500	2,623	-	927	-	_	18,050
Bills payables	3,439	(3,432)	_	92	-	(99)	-
Floating rate term loans							
- Current	675	8,650	-	382	-	(5,951)	3,756
- Non-current	4,225	-	-	-	-	5,951	10,176
Fixed rate term loan							
- Current	2,439	(2,614)	-	175	-	2,484	2,484
- Non-current	5,619	-	-	-	-	(2,484)	3,135
Lease liabilities (Note 23)							
- Current	2,986	(4,777)	3,934	351	-	989	3,483
- Non-current	3,795	-	2,654	-	-	(2,335)	4,114
Bullion loans (Note 19)	-	3,855	_	107	(164)	(70)	3,728
Total	37,678	4,305	6,588	2,034	(164)	(1,515)	48,926

			Non-cash changes			
	1.7.2021 \$'000	Cash flows \$'000	Addition/ modification \$'000	Accretion of interest \$'000	Other ^[1] \$'000	- 30.6.2022 \$'000
Revolving loans	10,500	3,826	-	174	-	14,500
Bills payables	2,598	733	-	26	82	3,439
Floating rate term loans						
- Current	4,516	(4,642)	-	134	667	675
- Non-current	4,892	-	-	-	(667)	4,225
Fixed rate term loan						
- Current	1,821	(2,174)	-	234	2,558	2,439
- Non-current	8,177	-	_	-	(2,558)	5,619
Lease liabilities (Note 23)						
- Current	3,407	(4,429)	2,452	150	1,406	2,986
- Non-current	952	-	4,293	-	(1,450)	3,795
Total	36,863	(6,686)	6,745	718	38	37,678

⁽¹⁾ 'Other' column relates to acquisition and disposal of subsidiary, reclassification of non-current portion of loans and borrowings due to passage of time, effect of foreign exchange on loans and borrowings denominated in foreign currencies and rental rebates.

For the financial year ended 30 June 2023

19. Bullion loans

Bullion loans were drawn down to reduce the impact of fluctuation of bullion prices on bullion inventories. Bullion loans are designated as financial liabilities at fair value through profit or loss as they are managed and their performance are evaluated on a fair value basis.

As at 30 June 2023, the bullion loans are pegged to market bullion prices, carries fixed interest rate ranging from 2.73% to 3.15% per annum and are due for repayment within 3 months. The carrying amount of bullion loans is \$3,728,000 as at 30 June 2023.

The bullion loans are denominated in United States Dollars.

20. Trade and other payables

	Group		Com	bany
	2023 \$'000	2022 \$'000	2023 \$'000	2022 \$'000
Non-current				
Provision for reinstatement cost (Note 22)	132	170	-	-
Current				
Trade payables:				
Third parties	16,430	17,061	_	_
Associates	2,583	1,334	_	-
	19,013	18,395	_	-
Other payables:				
Third parties	1,015	60	9	9
Accrued expenses	3,581	2,774	65	9
Provision for reinstatement cost (Note 22)	132	105	_	_
Total current trade and other payables	23,741	21,334	74	18
Total trade and other payables	23,873	21,504	74	18
Add/(less):				
Loans and borrowings (Note 18)	37,601	30,897	-	-
Bullion loans (Note 19)	3,728	-	-	-
Lease liabilities (Note 23)	7,597	6,781	-	-
GST payables	(552)	(11)	-	-
Provision for reinstatement cost (Note 22)	(264)	(275)	_	_
Deferred revenue	(80)	(68)	_	_
Total financial liabilities at amortised cost	71,903	58,828	74	18

Trade payables are non-interest bearing and are normally settled on 30 to 210 days term.

Deferred revenue relates to interest income received in advance.

For the financial year ended 30 June 2023

20. Trade and other payables (cont'd)

Trade and other payables denominated in foreign currencies at the end of the financial year are as follows:

	Gro	oup
	2023 \$'000	2022 \$'000
United States Dollars	18,194	18,089
Hong Kong Dollars	24	19

21. Deferred tax

				l statement of sive income	
	2023	2022 2023		2022	
	\$'000	\$'000	\$'000	\$'000	
Deferred tax asset/(liabilities)					
Property, plant and equipment	(16)	(6)	(10)	(26)	
Intangible assets	(18)	(42)	24	24	
Leases	21	14	7	(21)	
Provisions	213	487	(274)	(1)	
Unutilised items	-	_	_	(4)	
Others	-	_	_	(26)	
	200	453	(253)	54	
Represented by:					
Deferred tax assets	200	453			

At the end of the reporting period, the subsidiaries of the Group have unutilised tax losses of approximately \$551,000 (2022: \$378,000) that are available for offset against future taxable profits of these subsidiaries in which the losses arose, for which no deferred tax asset is recognised due to uncertainty of their recoverability. The use of these balances is subject to the agreement of the tax authorities and compliance with the relevant provisions of the tax legislation and has no expiry.

22. Provision for reinstatement cost

	Group		
	2023 \$'000	2022 \$'000	
At beginning of year	275	286	
Utilisation	(11)	(3)	
Translation difference	_	(8)	
At end of year	264	275	
Comprise:			
Current	132	105	
Non-current	132	170	
Total provision for reinstatement cost (Note 20)	264	275	

The amount relates to provision for reinstatement costs arising from retail outlets lease arrangements.

For the financial year ended 30 June 2023

23. Leases

Group as a lessee

The Group has lease contracts for retail and office premise and motor vehicles. The Group's obligations under its leases are secured by the lessor's title to the leased assets. Generally, the Group is restricted from assigning and subleasing the leased assets. There are several lease contracts that include extension options and variable lease payments which are further discussed below.

The Group also has certain leases with lease terms of 12 months or less and leases of equipment with low value. The Group applies the "short-term lease" and "lease of low-value assets" recognition exemption for these leases.

(a) **Right-of-use assets**

Group	Retail and office premise \$'000	Motor vehicles \$'000	Total \$'000
Cost			
At 1 July 2021	12,531	1,349	13,880
Additions	-	1,346	1,346
Modifications	5,960	-	5,960
Disposal	(538)	(884)	(1,422)
Translation differences	3	-	3
At 30 June 2022 and 1 July 2022	17,956	1,811	19,767
Acquisition of subsidiary (Note 11)	239	-	239
Additions	1,610	-	1,610
Modifications	4,978	-	4,978
Disposal	(396)	(283)	(679)
Disposal of subsidiary (Note 11)	(1,849)	-	(1,849)
At 30 June 2023	22,538	1,528	24,066
Accumulated depreciation			
At 30 June 2021 and 1 July 2021	8,444	673	9,117
Charge for the year	4,091	162	4,253
Disposal	(538)	(523)	(1,061)
Translation differences	2	-	2
At 30 June 2022 and 1 July 2022	11,999	312	12,311
Charge for the year	4,389	167	4,556
Disposal	(396)	(144)	(540)
Disposal of subsidiary (Note 11)	(315)	-	(315)
At 30 June 2023	15,677	335	16,012
Net carrying amount			
At 30 June 2023	6,861	1,193	8,054
At 30 June 2022	5,957	1,499	7,456

For the financial year ended 30 June 2023

23. Leases (cont'd)

Group as a lessee (cont'd)

(b) Lease liabilities

	Group		
	2023 \$'000	2022 \$'000	
Current	3,483	2,986	
Non-current	4,114	3,795	
	7,597	6,781	

The movement of lease liabilities during the year are disclosed in Note 18. The maturity analysis of lease liabilities is disclosed in Note 28.

(c) Amounts recognised in profit or loss

Group	
2023	2022
\$′000	\$'000
Depreciation of right-of-use assets 4,556	4,253
Interest expense on lease liabilities 351	150
Lease expenses not capitalised in lease liabilities	
- Expenses relating to short-term leases 31	12
- Expenses relating to variable leases 284	222
COVID-19-related rent concessions	(45)
Total amount recognised in profit or loss5,222	4,592

(d) Total cash outflow

The Group had total cash outflows for leases of \$5,092,000 in 2023 (2022: \$4,618,000).

(e) **Extension options**

The Group has several lease contracts that includes extension options. The options are negotiated by management to provide flexibility in managing the leased-asset portfolio and align with the Group's business needs.

Set out below are the undiscounted potential future rental payments relating to periods following the exercise date of extension options that are not included in the lease term:

Group	Within five years \$'000	More than five years \$'000	Total \$'000
30.6.2023	22		22
Extension options expected not to be exercised	32	-	32
30.6.2022			
Extension options expected not to be exercised	1,130	57	1,187

For the financial year ended 30 June 2023

24. Share capital

	Group and Company				
	2023	2022	2023	2022	
	Number of shares		\$'000	\$'000	
Issued and fully paid ordinary shares:					
At beginning and end of financial year	565,506,000	565,506,000	96,719	96,719	

The holders of the ordinary shares are entitled to receive dividends as and when declared by the Company. All ordinary shares carry one vote per share without restrictions. The ordinary shares have no par value.

25. Treasury shares

	Group and Company				
	2023	2022	2023	2022	
	Number	of shares	\$'000	\$'000	
At beginning and end of financial year	6,100,000	6,100,000	698	698	

Treasury shares relate to ordinary shares of the Company that is held by the Company.

26. Related party transactions

(a) Significant related party transactions

In addition to the information disclosed elsewhere in the financial statements, the following transactions took place between the Group and related party at terms agreed between the parties:

	Group		
	2023	2022	
	\$'000	\$'000	
Sale of goods to associate	(838)	(120)	
Purchases of goods from associate	28,072	4,374	

(b) Key management personnel compensation

The remuneration of Directors and key management personnel during the financial year is as follows:

	Group		
	2023	2022	
	\$'000	\$'000	
Short-term employment benefits	3,611	3,011	
Employer's contributions to Central Provident Fund	86	84	
	3,697	3,095	
Comprise amounts paid/payable to:			
Directors of the Company	2,634	2,254	
Other key management personnel	1,063	841	
	3,697	3,095	

For the financial year ended 30 June 2023

26. Related party transactions (cont'd)

(b) Key management personnel compensation (cont'd)

Key management personnel of the Group are those persons having the authority and responsibility for planning, directing and controlling activities of the Group. The Directors and executive officers of the Group are considered as key management personnel of the Group.

27. Contingent liabilities

	Group		Com	ipany		
	2023 2022		2023 2022 2023		2022 2023 2022	
	\$'000	\$'000	\$'000	\$'000		
Secured bank loan and credit facilities granted to an associate	4,624	11,903	_			
Secured bank loan and credit facilities granted to subsidiaries		_	41,329	30,897		

The Company has agreed to provide continuing financial support to certain subsidiaries.

28. Financial risk management objectives and policies

The Group is exposed to financial risks arising from its operations and the use of financial instruments. The key financial risks include credit risk, liquidity risk, interest rate risk and foreign currency risk. The Directors review and agree policies and procedures for the management of these risks, which are executed by the management. It is, and has been throughout the current and previous financial year, the Group's policy that no derivatives shall be undertaken for trading and speculative purposes. The Group's overall business strategies, tolerance of risk and general risk management philosophy are determined by Directors in accordance with prevailing economic and operating conditions.

There has been no change to the Group's exposure to these financial risks or the manner in which it manages and measures the risks.

The following sections provide details regarding the Group's exposure to the above-mentioned financial risks and the objectives, policies and processes for the management of these risks.

(a) **Credit risk**

Credit risk is the risk of loss that may arise on outstanding financial instruments should a counterparty default on its obligations. The Group's exposure to credit risk arises primarily from trade and other receivables. For other financial assets, the Group minimises credit risk by dealing exclusively with high credit rating counterparties.

The Group's objective is to seek continual revenue growth while minimising losses incurred due to increased credit risk exposure. The Group trades only with recognised and creditworthy third parties. It is the Group's policy that all customers who wish to trade on credit terms are subject to credit verification procedures. In addition, receivable balances are monitored on an ongoing basis with the result that the Group's exposure to bad debts is not significant.

The Group considers the probability of default upon initial recognition of asset and whether there has been a significant increase in credit risk on an ongoing basis throughout each reporting period.

For the financial year ended 30 June 2023

28. Financial risk management objectives and policies (cont'd)

(a) Credit risk (cont'd)

The Group has determined the default event on a financial asset to be when the counterparty fails to make contractual payments when they fall due and there is no reasonable expectation of recovery, such as a debtor failing to engage in a repayment plan with the Group.

To assess whether there is a significant increase in credit risk, the Group compares the risk of a default occurring on the asset as at reporting date with the risk of default as at the date of initial recognition.

The Group determined that its financial assets are credit-impaired when:

- There is significant financial difficulty of the issuer or the borrower
- A breach of contract, such as a default or past due event
- It is becoming probable that the borrower will enter bankruptcy or other financial reorganisation

Where loans and receivables have been written off, the Group continues to engage enforcement activity to attempt to recover the receivable due. Where recoveries are made, these are recognised in profit or loss.

The following are classes of financial assets that are exposed to credit risk:

Trade receivables from the Group's financial services business

Pawnshop loans and secured lending receivables are collaterised whereby the quantum of loans granted to customers is based on a fraction of the value of the collaterals pledged to the Group. Although the collateral does not influence whether the financial instrument has a low credit risk, the expected cash flows in the assessment of net lifetime expected credit losses will include cash flows from the sale of collateral held.

The Group uses a provision matrix to estimate the allowance for expected credit losses for these loans. The key inputs of the ECL model are the probability of default and loss given default. For pawnshop loans, the Group has estimated the probability of default being the forfeiture of the customers' pledges based on historical non-redemption data of its pawnshop outlets. The Group has estimated the loss given default as the amount of loss exposure at default after considering the expected realisable value of the customers' pledges.

Trade receivables from the Group's jewellery business

The Group applies the simplified approach and recognises a loss allowance based on lifetime ECLs at each reporting date. Trade receivables that are credit impaired are assessed for impairment by making debtor-specific assessment. The ECL model considers the Group's assessment of the collectability, analysis of historical analysis and credit losses, and aging analysis of trade receivables.

For the financial year ended 30 June 2023

28. Financial risk management objectives and policies (cont'd)

(a) Credit risk (cont'd)

Trade receivables from the Group's jewellery business (cont'd)

Summarised below is the information about the credit risk exposure on the Group's trade receivables from the group's jewellery business using provision matrix.

Group	Less than 1 year \$'000	1 to 3 years \$'000	More than 3 years \$'000	Total \$'000
30.6.2023 Gross carrying amount	12,652	1,169	10,853	24,674
Loss allowance	(79)	(882)	(7,729)	(8,690)
30.6.2022 Gross carrying amount Loss allowance	9,257 (116)	4,870 (802)	12,913 (6,143)	27,040 (7,061)

Amount due from subsidiary

The Company assessed that there is no indication of a significant deterioration in credit risk based on the financial performance of its subsidiary. The Company uses the general approach and recognises loss allowance based on 12-month ECL on the financial asset.

Information regarding the loss allowance provision as at 30 June 2023 and 2022 are disclosed in Note 16.

Exposure to credit risk

At the balance sheet date, the Group's maximum exposure to credit risk is represented by the carrying amount of each class of financial assets recognised in the balance sheets.

Credit risk concentration profile

The Group determines concentrations of credit risk by monitoring the business segment profile of its trade receivables on an ongoing basis. The credit risk concentration profile of the Group's trade receivables at the balance sheet date is as follows:

	Group		
	2023	2022	
	\$'000	\$'000	
Business segment			
Retail	971	556	
Wholesale and exhibitions	15,449	19,423	
Financial services	33,489	30,193	
	49,909	50,172	

There is a single debtor within the wholesale and exhibitions segment whose trade receivables represented 16% (2022: 17%) of total trade receivables for the financial year ended 30 June 2023.

For the financial year ended 30 June 2023

28. Financial risk management objectives and policies (cont'd)

(b) Liquidity risk

Liquidity risk is the risk that the Group will encounter difficulty in meeting financial obligations due to shortage of funds. The Group's and Company's exposure to liquidity risk arises primarily from mismatches of the maturities of financial assets and liabilities. The Group's objective is to maintain a balance between continuity of funding and flexibility through the use of short term loan facilities.

The Group's liquidity risk management policy is that to maintain sufficient liquid financial assets and short term loan facilities with different banks and business alliances. At the end of the reporting period, approximately 68% (2022: 68%) of the Group's loans and borrowings will mature in less than one year based on the carrying amount reflected in the financial statements.

The Group assessed the concentration risk with respect to refinancing its debts and concluded it to be low. Access to sources of funding is sufficiently available and debts maturing within 12 months can be rolled over with existing lender.

Analysis of financial instruments by remaining contractual maturities

The table summarises the maturity profile of the Group's financial liabilities at the end of the reporting period based on contractual undiscounted repayment obligations.

	Group			
	One year or less	One to five years	Over five years	Total
	\$'000	\$'000	\$'000	\$'000
30.6.2023				
Financial liabilities:				
Trade and other payables	22,977	_	_	22,977
Loans and borrowings	28,925	10,805	5,162	44,892
Bullion loans	3,924	-	-	3,924
Lease liabilities	3,693	4,362	-	8,055
Total undiscounted financial liabilities	59,519	15,167	5,162	79,848
30.6.2022				
Financial liabilities:				
Trade and other payables	21,150	-	-	21,150
Loans and borrowings	21,303	6,756	4,158	32,217
Lease liabilities	3,369	4,090	-	7,459
Total undiscounted financial liabilities	45,822	10,846	4,158	60,826

At the end of the reporting period, all of the Company's financial liabilities will mature in less than one year based on the carrying amounts reflected in the financial statements.

For the financial year ended 30 June 2023

28. Financial risk management objectives and policies (cont'd)

(b) Liquidity risk (cont'd)

The table below shows the contractual expiry by maturity of the Group and Company's contingent liabilities and commitments. The maximum amount of the financial guarantee contracts is allocated to the earliest period in which the guarantee could be called.

	One year or less \$'000	One to five years \$'000	Over five years \$'000	Total \$'000
Group 30.6.2023 Financial guarantees	439	1,132	3,053	4,624
30.6.2022 Financial guarantees	1,190	2,613	8,100	11,903
Company 30.6.2023 Financial guarantees	28,017	9,706	3,606	41,329
30.6.2022 Financial guarantees	21,052	6,289	3,556	30,897

(c) Interest rate risk

Interest rate risk is the risk that the fair value or future cash flows of the Group's financial instruments will fluctuate because of changes in market interest rates. The Group's exposure to interest rate risk arises primarily from its loans and borrowings. All of the Group's financial assets and liabilities at floating rates are contractually re-priced at intervals of less than 12 months from the end of the reporting period.

The Group's policy is to manage interest costs using a mix of fixed and floating rate debts taking into consideration the funding requirements of the Group.

Sensitivity analysis for interest rate risk

At 30 June 2023, if interest rates had been 100 basis points lower/higher with all other variables held constant, the Group's profit before tax would have been approximately \$357,000 (2022: \$228,000) higher/lower, arising mainly as a result of lower/higher interest expense on floating rate loans and borrowings.

(d) Foreign currency risk

The Group has transactional currency exposures arising from sales or purchases that are denominated in a currency other than the respective functional currencies of Group's entities, primarily Singapore Dollars ("**SGD**"). The foreign currency in which these transactions are denominated are mainly United States Dollars ("**USD**") and Hong Kong Dollars ("**HKD**"), resulting in the Group's trade and other receivables, trade and other payables, and bullion loans at the balance sheet date to have such currency exposures.

The Group also holds cash and bank balances denominated in foreign currencies for working capital purposes. As at 30 June 2023 and 30 June 2022, such foreign currency balances have been disclosed in Note 17.

For the financial year ended 30 June 2023

28. Financial risk management objectives and policies (cont'd)

(d) Foreign currency risk (cont'd)

Sensitivity analysis for foreign currency risk

The following table demonstrates the sensitivity of the Group's profit before tax to a reasonably possible change in the respective exchange rates against the respective functional currencies of the Group entities, with all other variables held constant.

	Group Profit before tax Increase/ (decrease)		
	2023	2022	
Against SGD USD - strengthened 1% (2022: 1%)	\$'000 (81) 81	\$'000 8 (8)	
- weakened 1% (2022: 1%) HKD - strengthened 1% (2022: 1%) - weakened 1% (2022: 1%)	9 (9)	(8) 10 (10)	

29. Fair values of financial instruments

(a) Fair value hierarchy

The Group categorises fair value measurements using a fair value hierarchy that is dependent on the valuation inputs used as follows:

- Level 1 Quoted prices (unadjusted) in active market for identical assets or liabilities that the Group can access at the measurement date,
- Level 2 Inputs other than quoted prices included within Level 1 that are observable for the asset or liability, either directly or indirectly, and

Level 3 – Unobservable inputs for the asset or liability.

Fair value measurements that use inputs of different hierarchy levels are categorised in its entirety in the same level of the fair value hierarchy as the lowest level input that is significant to the entire measurement.

For the financial year ended 30 June 2023

29. Fair values of financial instruments (cont'd)

(b) Liabilities measured fair value

The following table shows an analysis of each class of liabilities measured at fair value at the end of the financial year:

	Fair	nd		
	Quoted prices in active markets for identical instruments (Level 1) \$'000		Significant unobservable inputs (Level 3) \$'000	Total \$'000
Liabilities measured at fair value Financial liabilities:				
Bullion loans	3,728	-	-	3,728
Financial liabilities as at 30 June 2023	3,728	_	_	3,728

(c) Fair value of financial instruments by classes that are not carried at fair value and whose carrying amounts are reasonable approximation of fair value

(i) Cash and bank balances, trade and other receivables, trade and other payables

The fair values of these financial instruments approximate their carrying amounts at the balance sheet date because of their short-term maturity.

(ii) Loans and borrowings and lease liabilities

The carrying amount of the loans and borrowings and lease liabilities is an approximation of fair values as it is a floating rate instrument that is subjected to frequent repricing to market interest rates on or near the date of balance sheet.

(d) Fair value of financial instruments by classes that are not carried at fair value and whose carrying amounts are not a reasonable approximation of fair value

	Group					
	20)23	2022			
	Carrying amount \$'000	Fair value \$'000				
Financial assets						
Rental deposits (non-current)	664	596	495	469		

For the financial year ended 30 June 2023

30. Capital management

The primary objective of the Group's capital management is to safeguard the Group's ability to continue as a going concern, so that it can continue to provide returns for shareholders and benefits for other stakeholders and to provide an adequate return to shareholders by pricing products and services commensurately with the level of risk.

The Group sets the amount of capital in proportion to risk. The Group manages its capital structure and makes adjustments to it, in light of changes in economic conditions. To maintain or adjust the capital structure, the Group may adjust the dividend payment to shareholders, return capital to shareholders or issue new shares.

The Group's capital management is dependent on capital requirements of the business or investments. Management would evaluate various options taking into consideration market conditions, nature of investment and the Group's structure. No changes were made in the objectives, policies or processes during the year ended 30 June 2023 and 30 June 2022.

The Group monitors capital using a gearing ratio, which is net debt divided by total capital plus net debt. The Group includes within net debt, loans and borrowings less cash and bank balances to better reflect capital management per industry practice. Capital relates to equity attributable to the owners of the Company.

	Group		
	2023	2022	
	\$'000	\$'000	
Loans and borrowings (Note 18)	37,601	30,897	
Bullion loans (Note 19)	3,728	-	
Lease liabilities (Note 23)	7,597	6,781	
Less: Cash and bank balances (Note 17)	(11,008)	(11,229)	
Net debt	37,918	26,449	
Equity attributable to the owners of the Company	119,493	110,507	
Capital and net debt	157,411	136,956	
Gearing ratio	24.1%	19.3%	

31. Segment information

The Group has organised its businesses into three broad segments based on the Group's current management reporting structure and nature of operations. The Group's business segments are as follows:

(a) Wholesale and exhibitions

This relates to the sale of jewellery through the Group's participation in international jewellery exhibitions and trade fairs. It also relates to the sales to wholesale customers.

(b) **Retail**

This relates to the sale of jewellery to customers at retail outlets, promotional events and headquarters.

(c) Financial services

This relates to the existing pawn-broking business and the secured lending business. Due to the expansion and growth of the segment, the management now monitors the operating results separately.

For the financial year ended 30 June 2023

31. Segment information (cont'd)

Segment results, assets and liabilities include items directly attributable to a segment as well as those that can be allocated on a reasonable basis. Unallocated items mainly comprise dividends payable, income tax payable and deferred tax.

Management monitors the operating results of its business units separately for the purpose of making decisions about resource allocation and performance assessment.

	Wholesale and Exhibitions	Retail	Financial Services	Unallocated	Elimination		Total
	\$'000	\$'000	\$'000	\$'000	\$'000		\$'000
2023							
Segment revenue:							
External sales	61,040	81,495	3,354	-	-		145,889
Intersegment sales	_	1,006	1,000	-	(2,006)		-
Total revenue	61,040	82,501	4,354	-	(2,006)		145,889
Results:							
Segment results	13,228	4,427	1,679	-	-		19,334
Unallocated expenses (net)	-	-	-	(8,052)	-	А	(8,052)
Finance costs	(2)	(341)	(619)	(1,072)	-		(2,034)
Share of profit from associates	1,579	-	-	-	-		1,579
Profit/(loss) before tax	14,805	4,086	1,060	(9,124)	-		10,827
Tax expense	-	-	-	(1,926)	-		(1,926)
Profit/(loss) after tax	14,805	4,086	1,060	(11,050)	-		8,901
Segment assets and liabilities:							
Segment assets	73,911	83,258	36,025	962	-	В	194,156
Segment liabilities	27,344	25,448	20,006	1,865	-	С	74,663
Other segmental information:							
Depreciation of property, plant and equipment	219	609	83	_	_		911
Capital expenditure	466	2,208	48	_	-		2,722
Investment in associates	7,896	2,200	40	_	-		7,896
Non-current assets	7,890	- 18,320	- 606	200	_		26,239
ווטוו-נעודפווג מספנס	1,115	10,520	000	200	-		20,233

For the financial year ended 30 June 2023

31. Segment information (cont'd)

	Wholesale and Exhibitions \$'000	Retail \$'000	Financial Services \$'000	Unallocated \$'000	Elimination \$'000		Total \$'000
2022							
Segment revenue:							
External sales	41,701	59,699	2,870	-	-		104,270
Intersegment sales	-	2,493	1,533	-	(4,026)		-
Total revenue	41,701	62,192	4,403	-	(4,026)		104,270
Results:							
Segment results	9,046	3,387	923	-	-		13,356
Unallocated expenses (net)	-	-	-	(5,663)	-	А	(5,663)
Finance costs	(2)	(151)	(191)	(374)	-		(718)
Share of profit from associates	62	-	-	-	-		62
Profit/(loss) before tax	9,106	3,236	732	(6,037)	-		7,037
Tax expense	-	-	-	(1,160)	-		(1,160)
Profit/(loss) after tax	9,106	3,236	732	(7,197)	-		5,877
Segment assets and liabilities:							
Segment assets	63,057	74,579	31,907	1,288	-	В	170,831
Segment liabilities	20,255	22,199	16,728	1,109	-	С	60,291
Other segmental information:							
Depreciation of property,							
plant and equipment	175	635	86	-	-		896
Capital expenditure	31	235	30	-	-		296
Investment in associates	6,317	-	-	-	-		6,317
Non-current assets	5,761	16,957	464	453	-		23,635

Notes

Nature of adjustments and eliminations to arrive at amounts reported in the consolidated financial statements

A Unallocated corporate expenses items amounting to \$8,052,000 (2022: \$5,663,000) mainly relate to headquarter expenses which comprise of distribution costs, administrative expenses and other operating expenses.

B Unallocated segment assets pertain to unallocated corporate assets items in the Company and deferred tax assets.

C The following unallocated liabilities items are added to segment liabilities to arrive at total liabilities as follows:

	Group	
	2023 \$′000	2022 \$'000
Income tax payable	1,865	1,109
	1,865	1,109

For the financial year ended 30 June 2023

31. Segment information (cont'd)

Geographical segment

The above primary segment information reflects the management reporting structure and nature of operations wherein the Group's financial services segment are carried out locally in Singapore and wholesale and exhibitions are conducted overseas. The customers of wholesale and exhibition sales are primarily overseas customers, while customers of retail sales and pawnbroking are a mix of local and overseas customers. Accordingly, further segmentation by geographical market is not meaningful.

Non-current assets mainly relate to investment in associate, property, plant and equipment, trademarks and non-current other receivables and are substantially located in Singapore.

Information on major customers

There is no single customer with revenue transactions more than 10% of the Group's total revenue. The revenue is spread over a broad base of customers.

32. Authorisation of financial statements for issue

The financial statements for the year ended 30 June 2023 were authorised for issue in accordance with a resolution of the Directors on 27 September 2023.

As at 15 September 2023

Number of Issued Shares (including Treasury Shares): Number of Issued Shares (excluding Treasury Shares): Number/*Percentage of Treasury Shares: Class of Shares: Voting Rights (excluding Treasury Shares): 565,506,000 559,406,000 6,100,000 / 1.08% Ordinary One vote per share

There are no subsidiary holdings.

DISTRIBUTION OF SHAREHOLDINGS

NO. OF			
SHAREHOLDERS	%	NO. OF SHARES	%
0	0.00	0	0.00
13	6.91	7,800	0.00
39	20.75	263,400	0.05
113	60.11	15,606,173	2.79
23	12.23	543,528,627	97.16
188	100.00	559,406,000	100.00
	SHAREHOLDERS 0 13 39 113 23	SHAREHOLDERS % 0 0.00 13 6.91 39 20.75 113 60.11 23 12.23	SHAREHOLDERS % NO. OF SHARES 0 0.00 0 13 6.91 7,800 39 20.75 263,400 113 60.11 15,606,173 23 12.23 543,528,627

SUBSTANTIAL SHAREHOLDERS

(As recorded in the Register of Substantial Shareholders)

	Direct Interest		Deemed Interest		
Name of shareholders	Number of shares	%	Number of shares	%	
TEO BOON LENG	171,359,753	30.63	0	0.00	
ANG KAH LEONG	157,884,355	28.22	0	0.00	
LEE SUI HEE	55,733,478	9.96	0	0.00	
SIM CHOON LAM	32,075,784	5.73	0	0.00	

Statistics of Shareholdings

As at 15 September 2023

TWENTY LARGEST SHAREHOLDERS

NO.	NAME	NO. OF SHARES	%
1	TEO BOON LENG	171,359,753	30.63
2	ANG KAH LEONG	157,884,355	28.22
3	LEE SUI HEE	55,733,478	9.96
4	SIM CHOON LAM	32,075,784	5.73
5	SIM CHOON BENG	23,731,715	4.24
6	CHEW TIAM POH	18,329,565	3.28
7	MAYBANK SECURITIES PTE. LTD.	13,746,500	2.46
8	LEE KWANG HWEE OR YI DAXIANG	10,182,000	1.82
9	ABN AMRO CLEARING BANK N.V.	9,175,200	1.64
10	CHUA KWEE SIN	8,543,000	1.53
11	RAFFLES NOMINEES (PTE.) LIMITED	7,947,300	1.42
12	LIU JI	7,000,000	1.25
13	NG PUAY HOON	4,957,774	0.89
14	UOB KAY HIAN PRIVATE LIMITED	3,954,800	0.71
15	ANG HAO YAO (HONG HAOYAO)	3,218,400	0.58
16	YC GLOBAL CAPITAL PTE LTD	3,088,900	0.55
17	IFAST FINANCIAL PTE. LTD.	2,619,500	0.47
18	ONG KAH LAM	2,083,400	0.37
19	TAN SIM HUI JULIA (CHEN XINHUI)	1,948,803	0.35
20	KHOO THOMAS CLIVE	1,900,000	0.34
	TOTAL	539,480,227	96.44

PERCENTAGE OF SHAREHOLDINGS IN PUBLIC'S HANDS

Based on information available to the Company as at 15 September 2023, approximately 25.46% of the Company's issued ordinary shares excluding treasury shares were held by the Public. Accordingly, the Company has complied with Rule 723 of the SGX-ST Listing Manual Section B : Rules of Catalist.

NOTICE IS HEREBY GIVEN that the Annual General Meeting of TAKA JEWELLERY HOLDINGS LIMITED (the "Company") will be held at 3, Kaki Bukit Place, Eunos Techpark, Singapore 416181 on Wednesday, 25 October 2023 at 10.00 a.m. for the following purposes:

AS ORDINARY BUSINESS

1. To receive and adopt the Directors' Statement and the Audited Financial Statements of the Company for the financial year ended 30 June 2023 together with the Independent Auditor's Report thereon.

(Ordinary Resolution 1)

To note the retirements of the following Directors of the Company, who are retiring pursuant to Regulation 2. 114 of the Company's Constitution:

Mr. Goh Yeow Tin Mr. Chua Kern (See Explanatory Note (i))

- To approve the payment of Directors' Fees of S\$191,000 for the financial year ending 30 June 2024 payable 3. quarterly in arrears. (FY2023: S\$205,000) (Ordinary Resolution 2)
- To re-appoint Ernst & Young LLP as Independent Auditor of the Company and to authorise the Directors of 4. the Company to fix their remuneration. (Ordinary Resolution 3)
- 5. To transact any other ordinary business which may properly be transacted at an Annual General Meeting.

AS SPECIAL BUSINESS

9.

To consider and if thought fit, to pass the following Resolutions with or without any modification:

6. That Dr. Tan Kia King be and is hereby appointed as Director of the Company pursuant to Regulation 111 of the Company's Constitution. (See Explanatory Note (ii))

(Ordinary Resolution 4)

- That Ms. Young Sau Kwan Joanna be and is hereby appointed as Director of the Company pursuant to 7. Regulation 111 of the Company's Constitution. (See Explanatory Note (iii)) (Ordinary Resolution 5)
- That Mr. Kuan Cheng Tuck be and is hereby appointed as Director of the Company pursuant to Regulation 8. 111 of the Company's Constitution. (See Explanatory Note (iv)) (Ordinary Resolution 6)

Authority to allot and issue shares

That pursuant to Section 161 of the Companies Act 1967, Singapore and Rule 806 of Section B of the Singapore Exchange Securities Trading Limited Listing Manual: Rules of Catalist (the "Catalist Rules"), the Directors of the Company be authorised and empowered to:

- issue shares in the Company ("Shares") whether by way of rights, bonus or otherwise; and/or (a) (i)
 - make or grant offers, agreements or options (collectively, "Instruments") that might or would (ii) require shares to be issued, including but not limited to the creation and issue of (as well as adjustments to) options, warrants, debentures or other instruments convertible into Shares,

at any time and upon such terms and conditions and for such purposes and to such persons as the Directors of the Company may in their absolute discretion deem fit; and

(b) (notwithstanding that the authority conferred by this Resolution may have ceased to be in force) issue Shares in pursuance of any Instruments made or granted by the Directors of the Company while this Resolution was in force,

provided that:

- (1) the aggregate number of Shares (including Shares to be issued in pursuance of the Instruments, made or granted pursuant to this Resolution) to be issued pursuant to this Resolution shall not exceed one hundred per centum (100%) of the total number of issued Shares (excluding treasury shares and subsidiary holdings) in the capital of the Company (as calculated in accordance with sub-paragraph (2) below), of which the aggregate number of shares to be issued other than on a pro rata basis to shareholders of the Company shall not exceed fifty per centum (50%) of the total number of issued shares (excluding treasury shares and subsidiary holdings) in the capital of the Company (as calculated in accordance with sub-paragraph (2) below);
- (2) (subject to such calculation as may be prescribed by the Singapore Exchange Securities Trading Limited) for the purpose of determining the aggregate number of Shares that may be issued under sub-paragraph (1) above, the total number of issued Shares (excluding treasury shares and subsidiary holdings) shall be based on the total number of issued Shares (excluding treasury shares and subsidiary holdings) in the capital of the Company at the time of the passing of this Resolution, after adjusting for:
 - (a) new Shares arising from the conversion or exercise of any convertible securities;
 - (b) new shares arising from the exercising of share options or vesting of share awards, provided the share options or share awards were granted in compliance with Part VIII of Chapter 8 of the Catalist Rules; and
 - (c) any subsequent bonus issue, consolidation or subdivision of Shares;

any adjustments made in accordance with sub-paragraphs (2)(a) or (2)(b) are only to be made in respect of new shares arising from convertible securities, share options or share awards which were issued and outstanding or subsisting at the time of the passing of the Resolution approving the mandate.

- (3) in exercising the authority conferred by this Resolution, the Company shall comply with the provisions of the Catalist Rules for the time being in force (unless such compliance has been waived by the Singapore Exchange Securities Trading Limited) and the Constitution of the Company; and
- (4) unless revoked or varied by the Company in a general meeting, such authority shall continue in force until the conclusion of the next Annual General Meeting of the Company or the date by which the next Annual General Meeting of the Company is required by law to be held, whichever is earlier.
 (See Explanatory Note (v)) (Ordinary Resolution 7)

10. **Proposed Renewal of Share Buy-Back Mandate**

That for the purposes of Sections 76C and 76E of the Companies Act 1967, Singapore, the Directors of the Company be and are hereby authorised to make purchases or otherwise acquire issued Shares in the capital of the Company from time to time (whether by way of market purchases or off-market purchases on an equal access scheme) of up to ten per centum (10%) of the total number of issued shares (excluding treasury shares and subsidiary holdings) in the capital of the Company (as ascertained as at the date of Annual General Meeting of the Company) at the price of up to but not exceeding the Maximum Purchase Price as defined in Section 2.3.4 of the Company's letter to shareholders in relation to the proposed renewal of Share Buy-Back Mandate dated 3 October 2023 (the "Letter"), in accordance with the Terms of the Share Buy-Back Mandate set out in the Letter. This mandate shall, unless revoked or varied by the Company in general meeting, continue in force until the conclusion of the next Annual General Meeting of the Company, the date by which the next Annual General Meeting of the Company.

(See Explanatory Note (vi))

(Ordinary Resolution 8)

11. The Proposed Adoption of the New Constitution of the Company

That:

- (a) the New Constitution as set out in the Annex A to the Company's Letter to Shareholders dated 3 October 2023 in relation to the Proposed Adoption of the New Constitution of the Company, be approved and adopted as the Constitution of the Company in substitution for, and to the exclusion of, the Existing Constitution; and
- (b) the Directors and/or any of them be and are hereby authorised and empowered to complete and do all such acts and things, including approve, modify, ratify and execute such documents, acts and things as they and/or he may consider necessary, desirable and expedient to give effect to this resolution.

(See Explanatory Note (vii))

(Special Resolution)

By Order of the Board

Wong Yoen Har Company Secretary

Singapore, 3 October 2023

Explanatory Notes:

(i) Mr. Goh Yeow Tin ("Mr. Goh") and Mr. Chua Kern ("Mr. Chua") are subject to retirements pursuant to Regulation 114 of the Company's Constitution and do not wish to seek for re-election in anticipation of the 9-years tenure limit for independent director in order to facilitate the process of board renewal.

Mr. Goh shall be retiring at the conclusion of this Annual General Meeting and stepping down as the Board Chairman, Chairman of the Remuneration Committee ("**RC**") and Member of the Audit Committee ("**AC**") and Nominating Committee ("**NC**").

Mr. Chua shall be retiring at the conclusion of this Annual General Meeting and stepping down as Chairman of the NC, and Member of the AC and RC.

(ii) Ordinary Resolution 4 is to appoint Dr. Tan Kia King ("Dr. Tan") as Director of the Company. The Board considers Dr. Tan to be independent for the purpose of Rule 704(7) of the Catalist Rules. Further details of Dr. Tan's appointment as Independent Non-Executive Director of the Company pursuant to Rule 704(6) of the Listing Manual Section B: Rules of Catalist of the Singapore Exchange Securities Trading Limited was set out in the Company's announcement dated 21 September 2023.

Dr. Tan will, upon the passing of Ordinary Resolution 4, shall be appointed as Board Chairman, Chairman of the RC and Member of the AC and NC.

(iii) Ordinary Resolution 5 is to appoint Ms. Young Sau Kwan Joanna ("Ms. Young") as Director of the Company. The Board considers Ms. Young to be independent for the purpose of Rule 704(7) of the Catalist Rules. Further details of Ms. Young 's appointment as Independent Non-Executive Director of the Company pursuant to Rule 704(6) of the Listing Manual Section B: Rules of Catalist of the Singapore Exchange Securities Trading Limited was set out in the Company's announcement dated 21 September 2023.

Ms. Young will, upon the passing of Ordinary Resolution 5, shall be appointed as Chairman of the NC and Member of the AC and RC.

(iv) Ordinary Resolution 6 is to appoint Mr. Kuan Cheng Tuck ("Mr. Kuan") as Director of the Company. The Board considers Mr. Kuan to be independent for the purpose of Rule 704(7) of the Catalist Rules. Further details of Mr. Kuan 's appointment as Independent Non-Executive Director of the Company pursuant to Rule 704(6) of the Listing Manual Section B: Rules of Catalist of the Singapore Exchange Securities Trading Limited was set out in the Company's announcement dated 21 September 2023.

Mr. Kuan will, upon the passing of Ordinary Resolution 6, shall be appointed as Chairman of the AC and Member of the NC and RC.

(v) The Ordinary Resolution 7, if passed, will empower the Directors of the Company, effective until the conclusion of the next Annual General Meeting of the Company, or the date by which the next Annual General Meeting of the Company is required by law to be held or such authority is varied or revoked by the Company in a general meeting, whichever is the earlier, to issue Shares, make or grant Instruments convertible into Shares and to issue Shares pursuant to such Instruments, up to a number not exceeding, in total, 100% of the total number of issued shares (excluding treasury shares and subsidiary holdings) in the capital of the Company, of which up to 50% may be issued other than on a pro-rata basis to shareholders.

Notice of Annual General Meeting

For determining the aggregate number of shares that may be issued, the total number of issued Shares (excluding treasury shares and subsidiary holdings) will be calculated based on the total number of issued Shares (excluding treasury shares and subsidiary holdings) in the capital of the Company at the time this Ordinary Resolution is passed after adjusting for new shares arising from the conversion or exercise of any convertible securities or share options or vesting of share awards which are outstanding or subsisting at the time when this Ordinary Resolution is passed and any subsequent bonus issue, consolidation or subdivision of Shares.

- (vi) The Ordinary Resolution 8, if passed, will empower the Directors of the Company effective until the conclusion of the next Annual General Meeting of the Company or the date by which the next Annual General Meeting of the Company is required by law to be held, whichever is the earlier, to repurchase ordinary Shares of the Company by way of market purchases or off-market purchases of up to ten per centum (10%) of the total number of issued Shares (excluding treasury shares and subsidiary holdings) in the capital of the Company at the Maximum Price as defined in Section 2.3.4 of the Letter. The rationale for, the authority and limitation on, the sources of funds to be used for the purchase or acquisition including the amount of financing and the financial effects of the purchase or acquisition of ordinary Shares by the Company pursuant to the Share Buy-Back Mandate on the audited consolidated financial statements of the Group for the financial period ended 30 June 2023 are set out in greater detail in Section 2.8 of the Letter.
- (vii) The Special Resolution, if passed, will approve the adoption of the New Constitution in substitution for, and to the exclusion of, the Company's Existing Constitution. The New Constitution will replace the Existing Constitution and incorporate amendments to take into account, inter alia, the changes to the Companies Act introduced pursuant to the Companies Amendment Act 2017 as well as to align with Catalist Rule 730, which requires Company to make its constitution consistent with all the listing rules of the Catalist Rules prevailing at the time of the amendment of its constitution. Other general amendments have been made to streamline and rationalise certain provisions in the New Constitution, including for greater clarity, and to adopt the new citation of Acts of Parliament following the 2020 Revised Edition of Acts, which came to effect on 31 December 2021. Please refer in the Annex A to the Company's Letter to Shareholders dated 3 October 2023 in relation to the Proposed Adoption of the New Constitution of the Company for further details.

IMPORTANT

The following documents will be sent to shareholders and can be accessed at URL <u>http://www.takajewelleryholdings.com/</u> or on SGX website at URL <u>https://www.sgx.com/securities/company-announcements</u>:

- Annual Report for the financial year ended 30 June 2023
- Notice of Annual General Meeting
- Proxy Form
- Letter to Shareholders dated 3 October 2023

There will be no option for shareholders to participate virtually. Shareholders are able to participate at the Meeting in person in the following manners set out in the paragraphs below:

Submission of Instrument Appointing a Proxy ("Proxy Form") to Vote:

- 1. A member who is not a relevant intermediary, is entitled to appoint one or two proxies to attend and vote at the Meeting.
- 2. A member who is a relevant intermediary, is entitled to appoint more than two proxies to attend and vote at the Meeting, but each proxy must be appointed to exercise the rights attached to a different Share or Shares held by such member.

"Relevant intermediary" has the meaning ascribed to it in Section 181 of the Companies Act 1967."

- 3. For Supplementary Retirement Scheme ("**SRS**") investors who hold their Shares through relevant intermediaries as defined in Section 181 of the Companies Act (including holders under depository agents) and who wish to appoint the Chairman of the Meeting as proxy should approach their respective relevant intermediaries (including their respective SRS Operators or depository agents) to submit their voting instructions in the Proxy Forms **at least seven (7) working days before the Meeting**, **10.00 a.m. on 13 October 2023**.
- 4. A proxy need not be a member of the Company.
- 5. The instrument appointing a proxy or proxies must be submitted to the Company in the following manner:
 - (a) if submitted by post, be lodged with the Company's registered office at 3, Kaki Bukit Place, Eunos Techpark, Singapore 416181; or
 - (b) if submitted electronically, be submitted as a clearly readable image via email to taka_agm2023@takajewellery.com.sg.

in either case, at least 48 hours before the time for holding the Meeting, by 10.00 a.m. on 23 October 2023.

A member who wishes to submit a Proxy Form must first complete and sign the Proxy Form, before submitting it by post to the address provided above, or by scanning and sending it by email to the email address provided above.

Members are strongly encouraged to submit completed Proxy Forms electronically via email.

- 6. A depositor shall not be regarded as a member of the Company entitled to attend and vote at the AGM unless his/her name appears on the Depository Register not less than seventy-two (72) hours before the time of the Meeting.
- 7. The instrument appointing a proxy or proxies must be under the hand of the appointor or his/her attorney duly authorised in writing. Where the instrument appointing a proxy or proxies is executed by a corporation, it must be executed either under its common seal or under the hand of an officer or attorney duly authorised. Where the instrument appointing a proxy or proxies is executed by an attorney on behalf of the appointor, the letter or power of attorney or a duly certified copy thereof must be lodged with the instrument.
- 8. The Company shall be entitled to reject the instrument appointing a proxy or proxies if it is incomplete, improperly completed, illegible or where the true intentions of the appointor are not ascertainable from the instructions of the appointor specified in the instrument appointing a proxy or proxies.

Submission of Questions in Advance:

- (1) Shareholders may also submit questions related to resolutions to be tabled at the Meeting in the following manner:
 - (a) if submitted by post, to the Company's registered office at 3, Kaki Bukit Place, Eunos Techpark, Singapore 416181; or
 - (b) if submitted electronically, be submitted via email to taka_agm2023@takajewellery.com.sg.

All questions for the Meeting must be submitted by 10.00 a.m. on 11 October 2023.

- (2) A member who wishes to submit the questions in hard copy by mail is required to indicate the full name (for individuals)/ company name (for corporates), NRIC/Passport No./Company Registration No., email address, contact number, shareholding type and number of shares held together with their submission, before submitting it by post to the address provided.
- (3) The Board of Directors of the Company will endeavour to address all substantial and relevant questions received from Shareholders prior to the Meeting by publishing the responses to those questions on SGXNET at URL https://www.sgx.com/ securities/company-announcements and the Company's website at URL http://www.takajewelleryholdings.com/ at least seventy-two (72) hours prior to the closing date and time for the lodgement of the proxy forms on 20 October 2023. Where substantial relevant questions submitted by Shareholders are unable to be addressed prior to the Meeting, the Company will address them during the Meeting.

The Company shall only address relevant and substantial questions (as may be determined by the Company in its sole discretion) received. The Company will publish the minutes of the Meeting on SGXNET and the Company's website within one month from the date of the Meeting.

Personal data privacy:

By submitting a proxy form appointing a proxy or proxies to attend, speak and vote at the Meeting and/or any adjournment thereof, a member of the Company (i) consents to the collection, use and disclosure of the member's personal data by the Company (or its agents) for the purpose of the processing and administration by the Company (or its agents) of the appointment of a proxy or proxies for the Meeting (including any adjournment thereof) and the preparation and compilation of the attendance lists, minutes and other documents relating to the Meeting (including any adjournment thereof), and in order for the Company (or its agents) to comply with any applicable laws, listing rules, regulations and/or guidelines (collectively, the "**Purposes**"), (ii) warrants that where the member discloses the personal data of the member's proxy(ies) and/or representative(s) to the Company (or its agents), the member is adjusted the prior consent of such proxy(ies) and/or representative(s) for the collection, use and disclosure by the Company (or its agents) of the personal data of such proxy(ies) and/or representative(s) for the Purposes, and (iii) agrees that the member will indemnify the Company in respect of any penalties, liabilities, claims, demands, losses and damages as a result of the member's breach of warranty.

Photographic, sound and/or video recordings of the Meeting may be made by the Company for record keeping and to ensure the accuracy of the minutes prepared of the Meeting. Accordingly, the personal data of a member of the Company (such as his name, his presence at the Meeting and any questions he may raise or motions he propose/second) may be recorded by the Company for such purpose.

TAKA JEWELLERY HOLDINGS LIMITED

Company Registration No. 201526542C (Incorporated in the Republic of Singapore)

PROXY FORM

(Please see notes overleaf before completing this Form)

I/We, ____

of ___

NRIC No./Passport No./Company Registration No.

__ (full address) being a member/members of TAKA JEWELLERY HOLDINGS LIMITED (the "Company"), hereby appoint:

Name	NRIC/Passport No.	Proportion of Shareholdings	
		No. of Shares	%
Address			

and/or (delete as appropriate)

Name	NRIC/Passport No.	Proportion of Shareholdings	
		No. of Shares	%
Address			

or failing the person, or either or both of the persons, referred to above, the Chairman of the Meeting as my/our proxy/proxies to vote for me/us on my/our behalf at the Annual General Meeting (the "Meeting") of the Company to be held on Wednesday, 25 October 2023 at 10.00 a.m. at 3, Kaki Bukit Place, Eunos Techpark, Singapore 416181 and at any adjournment thereof. I/We direct my/our proxy/proxies to vote for or against the Resolutions proposed at the Meeting as indicated hereunder. If no specific direction as to voting is given, the proxy/proxies will vote or abstain from voting at his/her/their discretion, as he/she/they will on any other matter arising at the Meeting and at any adjournment thereof.

No.	Resolutions relating to:	For	Against	Abstain
ORD	INARY BUSINESS			
1	Adoption of the Directors' Statement and Audited Financial Statements of the Company for the financial year ended 30 June 2023 together with the Independent Auditor's Report			
2	Approval of Directors' Fees amounting to S\$191,000 for the financial year ending 30 June 2024 payable quarterly in arrears			
3	To re-appoint Ernst & Young LLP as Independent Auditor of the Company and to authorise the Directors to fix their remuneration			
SPEC	IAL BUSINESS			
4	Proposed appointment of Dr. Tan Kia King as Director of the Company pursuant to Regulation 111 of the Company's Constitution			
5	Proposed appointment of Ms. Young Sau Kwan Joanna as Director of the Company pursuant to Regulation 111 of the Company's Constitution			
6	Proposed appointment of Mr. Kuan Cheng Tuck as Director of the Company pursuant to Regulation 111 of the Company's Constitution			
7	Authority to allot and issue shares			
8	Proposed Renewal of Share Buy-Back Mandate			
Spec	ial Resolution relating to:			
	The Proposed Adoption of the New Constitution of the Company			

* Voting will be conducted by poll. If you wish your proxy/proxies to vote all your shares "For" or "Against" the relevant resolution, please indicate with a "\" in the "For" or "Against" box provided in respect of that resolution. Alternatively, please insert the relevant number of shares "For" or "Against" in the "For" or "Against" box provided in respect of that resolution. If you wish your proxy/proxies to abstain from voting on a resolution, please indicate with a "\" in the "Abstain" box provided in respect of that resolution. Alternatively, please insert the relevant number of shares in the "Abstain" box provided in respect of that resolution.

_____ 2023 Dated this _____ day of _____

Total number of shares in:	No. of shares
(a) CDP Register	
(b) Register of Members	

Signature of Shareholder(s) or, Common Seal of Corporate Shareholder **IMPORTANT: PLEASE READ NOTES OVERLEAF**

IMPORTANT:

- The Annual Report and Notice of AGM dated 3 October 2023 may be accessed at URL <u>http://www.takajewelleryholdings.com/</u> and on the SGX website at URL <u>https://www.sgx.com/securities/company-announcements</u>.
 Supplementary Retirement Scheme ("SRS") investors who wish to appoint the Chairman of the Meeting as proxy should approach their respective SRS Operators to submit their votes by 10.00 a.m. on 13 October 2023.
 The Ghairman and sequenced acts the a graphene of the Campany.
- 3. The Chairman and proxy need not be a member of the Company.
- By submitting this proxy form, the member accepts and agrees to the personal data privacy terms set out in the Notice of Annual General Meeting dated 3 October 4. 2023.
- Please read the notes overleaf which contain instructions on, inter alia, the appointment of the Chairman of the Meeting as a member's proxy and proxy to attend, speak and vote on his/her/its behalf at the Meeting.

_____ (full name in capital letters)

Notes:

- 1. Please insert the total number of shares held by you. If you have Shares entered against your name in the Depository Register (as defined in Section 81SF of the Securities and Futures Act 2001 of Singapore), you should insert that number of shares. If you have shares registered in your name in the Register of Members, you should insert that number of shares. If you have shares entered against your name in the Depository Register and shares registered in your name in the Register of Members, you should insert that number of shares. If members, you should insert the aggregate number of shares entered against your name in the Register and registered in your name in the Register of Members. If no number is inserted, the instrument ("**Proxy Form**") appointing the Chairman of the Meeting as proxy shall be deemed to relate to all the shares held by you.
- 2. The instrument appointing a proxy or proxies must be under the hand of the appointor or of his/her attorney duly authorised in writing. Where the instrument appointing a proxy or proxies is executed by a corporation, it must be executed either under its common seal or under the hand of an officer or attorney duly authorised.
- 3. A member who is a relevant intermediary entitled to attend the meeting and vote is entitled to appoint more than two proxies to attend and vote instead of the member, but each proxy must be appointed to exercise the rights attached to a different Share or Shares held by such member. Where such member appoints more than two proxies, the appointments shall be invalid unless the member specifies the number of Shares in relation to which each proxy has been appointed.
- 4. A proxy need not be a member of the Company.
- 5. Investors who hold their Shares through relevant intermediaries as defined in Section 181 of the Companies Act 1967 (including SRS investors) and who wish to appoint the Chairman of the Meeting as proxy or proxies should approach their respective relevant intermediaries to submit their voting instructions by **10.00 a.m. on 13 October 2023** in order to allow sufficient time for their respective relevant intermediaries to in turn submit a proxy form to appoint a proxy or proxies to vote on their behalf by **10.00 a.m. on 23 October 2023**.
- 6. Completion and return of this instrument appointing a proxy or proxies shall not preclude a member from attending and voting at the Meeting. Any appointment of a proxy or proxies shall be deemed to be revoked if a member attends the meeting in person, and in such event, the Company reserves the right to refuse to admit any person or persons appointed under the instrument of proxy to the Meeting.
- 7. A member who wishes to submit a Proxy Form must first complete and sign the Proxy Form, before submitting it by post to the Company's Registered Office at 3, Kaki Bukit Place, Eunos Techpark, Singapore 416181 or by scanning and sending it by email to taka_agm2023@takajewellery.com.sg as soon as possible, in either case, **by 10.00 a.m. on 23 October 2023 (being at least forty-eight (48) hours before the time appointed for holding the Meeting)**.

Members are strongly encouraged to submit completed Proxy Forms electronically via email.

PERSONAL DATA PRIVACY:

By submitting a proxy form appointing a proxy or proxies, the member accepts and agrees to the personal data privacy terms set out in the Notice of Annual General Meeting dated 3 October 2023.

GENERAL:

The Company shall be entitled to reject the proxy form appointing a proxy or proxies if it is incomplete, improperly completed or illegible, or where the true intentions of the appointor are not ascertainable from the instructions of the appointor specified in the proxy form appointing a proxy or proxies. In addition, in the case of Shares entered in the Depository Register, the Company may reject any proxy form appointing a proxy or proxies lodged if the member, being the appointor, is not shown to have Shares entered against his name in the Depository Register as at 72 hours before the time appointed for holding the Meeting, as certified by The Central Depository (Pte) Limited to the Company.

TAKA JEWELLERY HOLDINGS LIMITED

Company Registration No.: 201526542C 3 Kaki Bukit Place Eunos Techpark Singapore 416181 Tel : (65) 6746 8777 Fax : (65) 6746 8323 www.takajewelleryholdings.com

